

Version: 1.9.6

February 2025



Authorisation and version control

Version	Date	Concerns	Brief description of the change
1.8.4	March 2021	ALL	Adaptation to BG v1.3.8
1.8.5	July 2022	ALL	Minor bug fixes: - Chapter 2.0: supported services review - Chapter 4: general review
1.9.0	December 2022		- Added the optional psuName attribute of Type Max140Text to the account details data structure to carry the PSU name. In the case of a corporate account, this could be the person acting on behalf of the company.
			 Added the "Account Owner" data type in the account detail structure to include the name of the account owners.
			- Added "psuName" and compound data type "account Owner" in request 6.3.6 Obtain payment status.
			- Correction of errata SVA: START OF PAYMENT WITH LIST OF AVAILABLE ACCOUNTS FOR PISP
			- Errata correction SVA: START ORDERS FOR RECURRING/PERIODIC PAYMENTS WITH LIST OF AVAILABLE ACCOUNTS FOR PISP
1.9.1	July 2023		 6.3.7: Retrieve payment initiation information. Optional return endToEndIdentification field by the ASPSP to return the identifier (endToEnd) assigned by the ASPSP in the transfer for SEPA and SEPA Inst payments.
1.9.2	July 2023		- Error correction in example column "Format", where for the field ownerNames appeared as example "ownername" instead of "ownerNames".
			- Error correction when naming the "endToEndIdentification" field. Before it was wrongly mentioned ("EndToEndIdentification") in some services.
			- Modification of *NOTES in the endToEndIdentification field.
1.9.3	November 2023		Correction of minor errata.
1.9.4	June 2024		Address: - TownName: Change from optional to mandatory
1.9.5	September 2024		New Client-VOP-Requested header in the payment start request.
			New header Client-VOP-Requested in the payment initiation response.



			Additional fields in the response body: creditorNameMatch, creditorOrganisationIdMatch, creditorName, _links Payment confirmation and beneficiary name
1.9.6	February 2025	6.1.2.3 Error response 6.1.3.3 Error response	New optional query param error_description for error response in the get OAuth2 authorization flow.
			New optional error_description field for error response in the get OAuth2 access token flow.



TABLE OF CONTENTS

<u>1.</u>	INTRODUCTION	1
1.1	SCOPE	1
1.2	CONTEXT	1
1.3	GLOSSARY	1
<u>2.</u>	SYSTEM OVERVIEW	3
<u>3.</u>	TRANSPORT LAYER	6
3.1	COMMUNICATIONS BETWEEN TPP - ASPSP	6
<u>4.</u>	APPLICATION LAYER	7
4.1	LOCATION OF MESSAGE PARAMETERS	7
4.2	SIGNING MESSAGES UNDER BG 1.3.X SPECIFICATIONS	8
4.2.	.1 SIGNING MESSAGES BETWEEN TPP - ASPSP TPP -	8
4.3	API INTERFACE STRUCTURE	9
4.4	PSU CONTEXT DATA REQUIREMENTS (HTTP HEADERS)	10
4.5	REQUIREMENTS ON TPP URIS TO BE APPLIED BY THE ASPSP	12
4.6	Addressing process of the API by hyperlinks	12
<u>5.</u>	API ACCESS METHODS	14
5.1	OAUTH2 ENDPOINTS	14
5.2	PAYMENT ENDPOINTS	15
5.3	ACCOUNTENDPOINTS	18
5.4	TRUSTED PAYEES ENDPOINTS	20
5.5	ACCOUNT CONSENT ENDPOINTS	20
5.6	FUND CONFIRMATION CONSENT ENDPOINTS	22
5.7	FUND CONFIRMATION ENDPOINTS	23
5.8	VALUE ADDED SERVICES (VAS) ENDPOINTS	24
<u>6.</u>	DESCRIPTION OF CORE SERVICES	26
6.1	OAuth2 as a pre-step	26
6.1.	.1 FLOW	26
6.1.	.2 GET AUTHORIZATION	28
6.1.		28
6.1.	·	31
6.1.	·	32
6.1.	·	33



6.1.3	GET ACCESS TOKEN	34
6.1.3.1	Request	34
6.1.3.2	OK response	36
6.1.3.3	Error response	36
6.1.3.4	Examples	37
6.2 T	OKEN RENEWAL	38
6.2.1	FLOW	38
6.2.2	REQUEST	40
6.2.3	Response	41
6.2.4	EXAMPLES	42
6.3 P	IS: PAYMENT INITIATION SERVICE	42
6.3.1	PAYMENT INITIATION FLOWS	42
6.3.1.1	SCA flow by redirection: implicit start of authorization process	43
6.3.1.2	SCA flow by redirection: implicit start of authorization process.	46
6.3.1.3	Decoupled SCA flow: implicit start of authorization process	52
6.3.1.4	Multilevel SCA flow for payments	55
6.3.2	PAYMENT START	56
6.3.2.1	Request	56
6.3.2.1	.1 Response	62
6.3.2.2	Examples	68
6.3.3	FUTURE PAYMENT START	72
6.3.3.1	Request	72
6.3.3.2	Response	75
6.3.3.3	Examples	78
6.3.4	BULK PAYMENT START	79
6.3.4.1	Request	79
6.3.4.2	Response	82
6.3.4.3	Examples	85
6.3.5	INITIATION OF STANDING ORDERS FOR RECURRING/PERIODIC PAYMENTS	90
6.3.5.1	Request	90
6.3.5.2	Response	94
6.3.5.3	Examples	94
6.3.6	GET PAYMENT STATE	95
6.3.6.1	Request	95
6.3.6.2	Response	97
6.3.6.3	Examples	98
6.3.7	RETRIEVE PAYMENT INITIATION INFORMATION	99
6.3.7.1	Request	99
6.3.7.2	Response	101
6.3.7.3	Examples	102
6.3.8	CANCEL START OF PAYMENT	103
6.3.8.1	Request	103
6.3.8.2	Response	106



6.3.8.3	Examples	108
6.3.9	CONFIRMATION OF CREDITOR NAME AND PAYMENT	111
6.3.9.1	Request	111
6.3.9.2	Response	112
6.3.10	MULTILEVEL SCA FLOW FOR PAYMENTS	114
6.4 A	IS: Service to establish consent of information about accounts	114
6.4.1	CHARACTERISTICS OF CONSENT	114
6.4.1.1	Consent model	114
6.4.1.2	Recurrence in access	116
6.4.1.3	Return of the account holder's name	116
6.4.1.4	List of standing orders	117
6.4.1.5	List of trusted payees	117
6.4.1.6	Consent state information	117
6.4.1.7	Multi-currency accounts	118
6.4.2	ACCOUNT INFORMATION CONSENT FLOWS	119
6.4.2.1	SCA flow by redirection: implicit start of authorization process	119
6.4.2.2	SCA flow by redirection: implicit start of authorization process.	123
6.4.2.3	Decoupled SCA flow: implicit start of authorization process	123
6.4.2.4	Multilevel SCA to establish consent	123
6.4.3	PAYMENT ACCOUNT INFORMATION CONSENT	124
6.4.3.1	Request	124
6.4.3.2	Response	130
6.4.3.3	Examples	135
6.4.4	OBTAIN CONSENT STATE	140
6.4.4.1	Request	140
6.4.4.2	Response	141
6.4.4.3	Examples	142
6.4.5	RETRIEVE CONSENT INFORMATION	143
6.4.5.1	Request	143
6.4.5.2	Response	144
6.4.5.3	Examples	146
6.4.6	REMOVE CONSENT	148
6.4.6.1	Request	148
6.4.6.2	Response	149
6.4.6.3	Examples	149
6.4.7	MULTILEVEL SCA TO ESTABLISH CONSENT	150
6.5 A	IS: Account data reading service	150
6.5.1	READING LIST OF ACCOUNTS	150
6.5.1.1	Request	152
6.5.1.2	Response	153
6.5.1.3	Examples	154
6.5.2	READING ACCOUNT DETAILS	156
6.5.2.1	Request	157



6.5.2.2	Response	158
6.5.2.3	Examples	158
6.5.3	BALANCE READING	161
6.5.3.1	Request	161
6.5.3.2	Response	162
6.5.3.3	Examples	163
6.5.4	READING OF TRANSACTIONS	165
6.5.4.1	Request	165
6.5.4.2	Response	168
6.5.4.3	Examples	170
6.6 A	IS: OBTAIN LIST OF TRUSTED PAYEES	175
6.6.1	REQUEST	176
6.6.2	Response	176
6.6.3	EXAMPLES	177
6.7 F	CS: ESTABLISH CONSENT FOR FUNDS CONFIRMATION SERVICE	179
6.7.1	FUND CONFIRMATION CONSENT	179
6.7.1.1	Request	179
6.7.1.2	Response	183
6.7.1.3	Examples	187
6.7.2	OBTAIN CONSENT STATE	189
6.7.2.1	Request	189
6.7.2.2	Response	191
6.7.2.3	Examples	192
6.7.3	RETRIEVE CONSENT INFORMATION	193
6.7.3.1	Request	193
6.7.3.2	Response	194
6.7.3.3	Examples	195
6.7.4	REVOKE CONSENT	196
6.7.4.1	Request	196
6.7.4.2	Response	197
6.7.4.3	Examples	197
6.7.5	MULTILEVEL SCA TO ESTABLISH CONSENT	198
6.8 F	CS: FUND CONFIRMATION SERVICE	198
6.8.1	FUND INQUIRY	198
6.8.1.1	Request	199
6.8.1.2	Response	201
6.8.1.3	Examples	202
6.9 S	ESSIONS: COMBINATION OF AIS AND PIS SERVICES	203
6.10	PROCESSES COMMON TO SERVICES	203
6.10.1	START THE AUTHORIZATION PROCESS (EXPLICIT)	203
6.10.1.1	L Request	204
6.10.1.2	2 Response	208
6.10.1.3	B Examples	210



6.10.2	UPDATE PSU DATA (SELECT SCA METHOD)	212
6.10.2.3	1 Request	212
6.10.2.2	2 Response	214
6.10.2.3	B Examples	216
6.10.3	GET AUTHORIZATION SUB-RESOURCES	218
6.10.3.2	1 Request	218
6.10.3.2	2 Response	219
6.10.3.3	B Examples	220
6.10.4	GET SCA STATE	220
6.10.4.2	1 Request	220
6.10.4.2	2 Response	222
6.10.4.3	3 Examples	223
<u>7.</u> <u>DE</u>	SCRIPTION SERVICES OF ADDED VALUE	225
7.1 A	SPSPs service available	225
7.1.1	Version 1	225
7.1.1.1	Request	225
7.1.1.2	Response	226
7.1.1.3	Examples	226
7.1.2	VERSION 2	227
7.1.2.1	Request	227
7.1.2.2	Response	228
7.1.2.3	Examples	228
7.2 S	VA: START OF PAYMENT WITH LIST OF ACCOUNTS AVAILABLE FOR PISP	229
7.2.1	PAYMENT INITIATION FLOWS	229
7.2.1.1	SCA flow by redirection with account selection: implicit start of authorization 229	on process
7.2.1.1	SCA flow by redirection: implicit start of authorization process	233
7.2.1.2	Multilevel SCA flow for payments	233
7.2.2	PAYMENT INITIATION COMPLETION	233
7.2.2.1	Request	233
7.2.2.2	Response	235
7.2.2.3	Examples	236
	VA: Start of standing orders for recurring $m/$ periodic payments with list of ac	COUNTS
AVAILAB	LE FOR PISP	237
7.3.1	PERIODIC PAYMENT INITIATION FLOWS	238
7.3.1.1	SCA flow by redirection with account selection: implicit start of authorization 238	on process
7.3.1.2	SCA flow by redirection: implicit start of authorization process	243
7.3.1.3	Multilevel SCA flow for payments	243
7.3.2	PAYMENT INITIATION COMPLETION	243
7.3.2.1	Request	244
7.3.2.2	Response	247

<USO TPPs> 10/02/2025



7.3.2.3 Examples	249
8. DEFINITION OF TYPES OF COMPOSITE DATA	252
8.1 ACCOUNTACCESS	252
8.2 ACCOUNTDETAILS	253
8.3 ACCOUNTOWNER	256
8.4 ACCOUNTREFERENCE	257
8.5 ACCOUNTREPORT	257
8.6 ADDITIONALINFORMATIONACCESS	258
8.7 Address	259
8.8 AMOUNT	259
8.9 AUTHENTICATIONOBJECT	260
8.10 ASPSP	261
8.11 BALANCE	261
8.12 EXCHANGERATE	262
8.13 HREF	263
8.14 LINKS	263
8.15 PARTY NAME MATCH CODE	265
8.16 PARTY IDENTIFICATION MATCH CODE	266
8.17 VOP BULK SATUS	266
8.18 PAYMENTEXCHANGERATE	266
8.19 REPORTEXCHANGERATE	267
8.20 SINGLEPAYMENT	268
8.21 STANDINGORDERDETAILS	271
8.22 STRUCTUREDADDITIONALINFORMATION	274
8.23 TPPMESSAGE	274
8.24 Transactions	275
8.25 TRUSTEDBENEFICIARY	280
9. ANNEXES	281
9.1 SIGNATURE	281
9.1.1 HEADER "DIGEST" REQUIRED	281
9.1.2 SIGNATURE REQUIREMENTS	281
9.1.3 EXAMPLE	283
9.1.3.1 Generation of the header "Digest"	284
9.1.3.2 Generation of the header "Signature"	284
9.1.3.3 Generation of the header "TPP-Signature-Certificate"	285
9.1.3.4 Definitive headers to send	286
9.2 HTTP RESPONSE CODES	286
9.3 RETURN CODES	288
9.4 Transaction states	293
9.5 CONSENT STATES	295



9.6	AUTHENTICATION TYPES	296
9.7	Types of balances	296
9.8	Types of commission sharing	297
9.9	SCA STATES	297
9.10	GUIDE OF GOOD PRACTICE	298
9.10.1	1 CAMPO REMITTANCEINFORMATIONUNSTRUCTURED	298
9.10.2	2 LIFETIME OF THE SCAREDIRECT LINK	299

<USO TPPs> 10/02/2025



1. INTRODUCTION

1.1 Scope

This document corresponds to the Technical Design of the interface between payment service providers (TPPs) and HUB for compliance with the PSD2 directive.

1.2 Context

Final document between Redsys and Financial Entities associated with the HUB.

1.3 Glossary

The following table lists the acronyms and definitions used throughout the document.

Abbreviation	Definition	
ASPSP	Payment service provider account manager	
	Provides and maintains client accounts from which payments can be made.	
PISP	Payment initiation service provider	
	initiates a payment order, at the user's request, from a payment account of another provider	
AISP	Account information service provider	
	Provide the client with information about his/her payment accounts with other providers.	
ТРР	Third party provider	

f

<USO TPPs> 10/02/2025



	runs the services defined by PSD2 on behalf of a PSU. If required for service, access the account (s) of the PSU managed by an ASPSP using the XS2A Interface of that ASPSP. It sends request messages to the XS2A interface of the ASPSP and receives corresponding response messages from that ASPSP.
PIISP	Payment service provider issuing payment instruments
	Provides the user with a payment instrument with which to initiate and process payment transactions.
PSU	
	It can be a natural or legal person following PSD2 legislation. It instructs the TPP implicitly or explicitly to perform any PSD2 service towards its ASPSP.
MA	Mandatory
COND	Conditional
OP	Optional



2. SYSTEM OVERVIEW

The following shows the different Figure 1: Core Module Diagram Functional Modules of which it is composed, and which will be detailed later on.

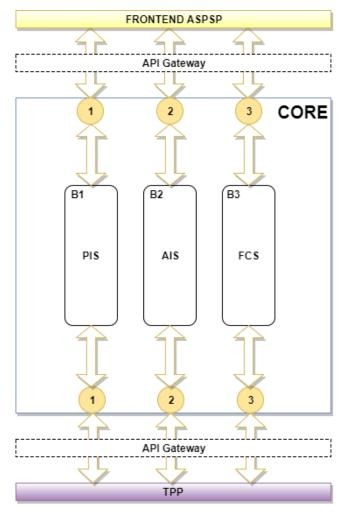


Figure 1: Core Module Diagram

f

<USO TPPs> 10/02/2025



PSD2 - APIs Implementation Guide v1.1 for TPPs

Service		Function	State
	PIS	Start of simple single-signature payment	Available
		Start of recurring payments	Available
		Initiation of multiple payments/bulk	Available
		Start of future payments	Available
		Check Payments State	Available
		Retrieve payment initiation information	Available
		Execute payment start	Available
		Payment Cancellation	Available
		Consent of information about payment accounts and / or cards	Available
		Retrieve consents information	Available
		Check consent state	Available
		Remove consent	Available
		Reading list of accounts available with / without balances	Available
		Reading list of accessible accounts with / without balances	Available
ш		Reading account details with / without balances	Available
CORE	AIS	Balance reading	Available
		Read transactions with / without balances	Available
		Reading of transaction detail	Not Supported
		List of standing orders	Available
		Trusted payees	Available
		Reading card account list	Not Supported
		Reading card account details	Not Supported
		Reading of card account balances	Not Supported
		Reading card account transactions	Not Supported
		Establish consent	Available
		Retrieve consent information	Available
	FCS	Check consent state	Available
	_ L	Remove consent	Available
		Confirmation of funds	Available
-	SCA	SCA per flow redirect	Available



	Unaccopied flace CCA	Aveilable
	Uncoupled flow SCA	Available
	SCA embedded	Not Supported
v	Start explicit authorization	Available
mon	SCA state query	Available
Common	Get authorization sub-resources	Available
	Update authorization data	Available
H	Obtaining access token	Available
OAL	Access token renewal	Available

Table 1: CORE Services

Servic	е	Function	State
	Start of payment with list of accounts available for		Available
	PIS	Start of recurring payments with list of accounts available for PISP	Available
SVA	AI	Notice of data available in PUSH mode	GN pending
Ś	Ps	List of available TPPs	Available
	<u> </u>	TPP information query	Available
	DIR	New TPP notification	Available

Table 2: Value Added Services



3. TRANSPORT LAYER

The following information is valid for PRODUCTION environment.

3.1 Communications between TPP - ASPSP

Channel https (TLS 1.2) + TWOWAY-SSL

The communication between the TPP and the ASPSP is always secured by the use of a MATLS 1.2 connection (2WAYSSL) with client authentication.

In summary, the validations to apply:

- TLS 1.2 communication with Mutual Authentication with Client Certificate (MATLS 1.2)
- Based on X509 certificates from recognized CAs (Digicert) and eIDAS certificates from TPPs issued by valid QTSPs PSD2
- Temporary validity of the certificate
- Common Name of the certificate Subject should be the one expected
- Complete certification chain validation
- CRL validation

<USO TPPs> 10/02/2025



4. APPLICATION LAYER

4.1 Location of message parameters

The definition of the interface follows the REST services approach. This approach allows message parameters to be transported at different levels:

- Message parameters as part of the HTTP layer (HTTP headers)
- Message parameters defining additional query parameters in the path (information in the path of the URL)
- Message parameters as part of the HTTP body

The parameters contained in the corresponding HTTP body will be encoded in JSON.

The parameters are encoded in:

- spinal-case (lowercase letters) at path level
- Spinal-case (starting with capital letters) at the HTTP header level
- lowerCamelCase for query parameters (query params) and JSON-based parameters.

The following principles apply in the definition of the API:

- Defining the content syntax
- Certificates and signature data required
- PSU identification data (based on access token)
- Protocol level data such as request timestamp or request/transaction identifiers

Message parameters as part of the path level:

- Provider identification
- Service identification
- Payment Type Identification
- Resource ID

Query parameters:

Additional information needed to process GET requests to filter information

Message parameters as part of the HTTP body:

- Business data
- PSU authentication data
- Information Messages
- Hyperlinks to fully address the TPP-ASPSP process

<USO TPPs>

10/02/2025



4.2 Signing messages under BG 1.3.x specifications

All requests will be signed to the ASPSP.

4.2.1 Signing Messages Between Tpp - Aspsp Tpp -

The TPP will always sign all petitions sent to the ASPSP and the ASPSP must validate them.

The signature must be included in the HTTP headers as defined in the Berlin Group - Implementation Guidelines, chapter 4.

The electronic signature of the TPP is based on a certificate for electronic signature. This certificate must be issued by a valid QTSP PSD2.

In summary, the validations to apply:

- Based on eIDAS issued by valid QTSP PSD2
- Temporary validity of the certificate
- Common Name of the certificate Subject should be the one expected
- Complete certification chain validation
- CRL validation
- Signing of the message following the Berlin Group standard Implementation Guidelines v1.3.x

In general, all requests (except for OAuth2 authorize as a pre-step) will include the following header fields for the message signature:

Field	Description	Туре	Mand at.	Format
Digest	It is contained if the Signature field is travelling. See 9.1 Signature for more information. tpp documentation.	String	MA	^.{1,100} \$ Ex: Digest: SHA- 256=NzdmZjA4YjY5M2 M2NDYyMmVjOWFmM GNmYTZiNTU3MjVmN DI4NTRIMzJkYzE3ZmN mMDE3ZGFmMjhhNTc 5OTU3OQ==
Signature	Signing of the request by the HUB.	String	MA	See 9.1Signature for more information.

f

<USO TPPs> 10/02/2025



PSD2 - APIs Implementation Guide v1.1 for TPPs

	See 9.1Signature for more information.			
TPP- Signature- Certificate	HUB certificate used to sign the Base64 request. See 9.1Signature for more information.	String	MA	^.{1,5000}\$ EX: TPP-Signature- Certificate: MIIHgzCCBmugAwIBA gIIZzZvBQlt0UcwDQYJKoZIhvcNAQEL BQAwSTELMAkGA1UE BhMCVVMxEzARBgNVB A

4.3 API interface structure

The interface is resource oriented. Resources can be directed under the API endpoints.

Using additional content parameters {parameters}, where:

- {provider} is the host and path of the API
- v1.1 is the version of this specification
- {service} has the values consents, Payments, bulk-payments, periodicpayments, accounts, card-accounts, or funds-confirmations, and which are extended by adding more information related to the type of product and the scope requested.
- {¿query-parameters} are parameters that provide details about GET access methods
- {parameters} are attributes defined in JSON encoding

The structure of the request / response is described according to the following categories:

- Path: attributes encoded in the Path
- Query parameters: attributes added to the path after the sign '?' as flags to address processes or filter attributes for GET access methods. Boolean type access parameters must always be used with the values true or false.
- Header: attributes encoded in the HTTP header of the request or the response
- Request: attributes of the request
- Response: response attributes in JSON

The HTTP response codes, which can be used in the interface, will be defined later.

<USO TPPs> 10/02/2025



PSD2 - APIs Implementation Guide v1.1 for TPPs

4.4 PSU Context Data Requirements (HTTP headers)

The following elements are used to send information about the PSU-TPP interface and are used for the ASPSP risk management procedures. It is highly recommended to send these elements in all requests for Initiate Payment or Establish Consent transaction flows. For example, in flows where a PSU authentication is required (Except in OAuth2 as a pre-step). The following table will not be repeated in the following sections for better readability. The only exception is in certain requests where a condition other than "optional" applies. For example, PSU-IP-Address.

Note: the information about the PSU-TPP interface could be used by the ASPSP as input for fraud detection and risk management systems. You can use this information also to exclude some authentication methods (for example, some ASPSP does not allow to receive an OTP by SMS on the same device that triggers the transaction). In addition, it allows ASPSPs to receive specific information from the partner device in order to be able to support an app-to-app redirection procedure for the TPP. For these reasons, it is highly recommended that TPPs include all of this information in related requests. Failure to provide all the necessary information could lead to a classification of the PSU device as unusable for the authentication method or a classification of the current transaction as "high risk", for example due to session attacks. Due to this, the probability of a rejection of the transaction due to fraud detection and / or risk management could be increased.

Field	Description	Туре	Mand at.	Format
PSU-IP- Address	IP address of the HTPP request between the PSU and the TPP.	String	OP	IPv4 and IPv6 Ex: PSU-IP-Address: 192.168.16.5
PSU-IP- Port	IP port of the HTTP request between the PSU and the TPP if available.	String	OP	^.{1,5}\$ Ex: PSU-IP-Port: 443
PSU- Accept	Accept header of the HTTP request between the PSU and the TPP.	String	OP	^.{1,50}\$ Ex: PSU-Accept: application / json
PSU- Accept- Charset	Accept charset header of the HTTP request between PSU and the TPP.	String	OP	^.{1,50}\$ Ex: PSU-Accept- Charset: utf-8

<USO TPPs> 10/02/2025



PSD2 - APIs Implementation Guide v1.1 for TPPs

PSU- Accept- Encoding	Accept encoding header of the HTTP request between PSU and the TPP.	String	OP	^.{1,50}\$ Ex: PSU-Accept- Encoding: gzip
PSU- Accept- Language	Accept language header of the HTTP request between PSU and the TPP.	String	OP	^.{1,50}\$ Ex: PSU-Accept- Language: es-ES
PSU-User- Agent	Browser or operating system of the HTTP request between the PSU and the TPP.	String	OP	Ex: PSU-User-Agent: Mozilla/5.0 (Windows; U; Windows NT 6.1; en-US; rv:1.9.1.5) Gecko/20091102 Firefox/3.5.5 (.NET CLR 3.5.30729)
PSU-Http- Method	HTTP method used in the interface between PSU and TPP. Allowed values: POST POST PUT PATCH DELETE	String	OP	Ex: PSU-Http-Method: POST
PSU- Device-ID	UUID (Universally Unique Identifier) for a device. The UUID identifies the device or an installation of an application on a device. This ID should not be modified until the application is uninstalled from the device.	String	OP	\(\(\begin{align*} \ \ \[\ \ \ \ \ \ \ \ \ \ \ \ \ \ \ \
PSU-Geo- Location	Location corresponding to the HTTP request between the PSU and the TPP	String	OP	RFC 2426 ^GEO:[\\d]*.[\\d]*[;,][\\d]*.[\\d]*\$

f



	Ex:
	PSU-Geo-Location: GEO:90.023856;25.34 5963

4.5 Requirements on TPP URIs to be applied by the ASPSP

The TPP can provide multiple URIs to the ASPSP as parameters for the next steps of the protocol.

For security reasons, it must be ensured that these URIs are secured by the certificate used by the TPP for their identification. Apply as follows:

The URIs provided by the Hub in the TPP-Redirect-URI or TPP-Nok-Redirect-URI fields must comply with the domain secured by the TPP certificate in the CN field or in its SubjectAltName. It is taken into account that for cases like example-hub.com in the TPP-Redirect-URI like:

- www.example-hub.com/xs2a/v1.1/service/asdf o
- redirections.example-hub.com/xs2a/v1.1/service/asdf

They would be valid cases.

Wildcard certificates are taken into account to validate.

Requests that do not meet the requirement will be rejected.

4.6 Addressing process of the API by hyperlinks

The XS2A API requires several requests for the initiation of payment and account information services from the TPP to the ASPSP. In Initiate Payment requests and Establish Consent requests, a resource is generated by the ASPSP. The "location" header of the response will normally contain a link to the created resource.

Additionally, the ASPSP can embed the hyperlink together with a "tag" for the semantics of the same in the response of these first requests and for all the following requests in the services. This hyperlink will be relative to save space, except in cases such as redirections where it will be absolute.

The hyperlink "tag" carries the functionality of the resource directed by the link. For example, "authorise-transaction". This link indicates that the results of the SCA method must be sent to the resource directed by this link to authorize, for example, a payment.

<USO TPPs> 10/02/2025



The hyperlinks for addressing are carried in the "_links" element. This can contain one or more hyperlinks.

f



5. API ACCESS METHODS

The following tables provide an overview of the HTTP access methods supported by API endpoints and API-generated resources.

Conditions in the following tables

Additionally, it is defined when a supported method is mandatory for ASPSP by this specification or when it is an optional feature. It should be noted that the given condition is relative to the parent node of the path. For example, the condition on the GET method /v1.1/consents/{consentId} applies only if the POST endpoint /v1.1/consents is supported.

It should be noted that any of the methods used by the TPP, which are addressing dynamically created resources in this API, can only apply to resources which have been created before by the TPP itself.

5.1 OAuth2 endpoints

Endpoint	Method	Cond.	Description
/authorize	GET	MA	Redirection to the ASPSP login website to obtain the authCode.
/token	POST	MA	Allows to send the authCode to obtain the access token.
/token	POST	MA	Refresh the access token if it has expired.

<USO TPPs> 10/02/2025



5.2 Payment Endpoints

Endpoint	Method	Cond.	Description
/payments/{payment- product}	POST	MA	Creates a payment initiation resource accessible under the {paymentId} with all relevant data for the corresponding payment product. This is the first step in the API to initiate the referred payment.
<pre>/ payments / {payment- product} / {paymentId}</pre>	GET	MA	Gets the details of an initiated payment.
<pre>/payments/{payment- product}/{paymentId}/stat e</pre>	GET	MA	Gets the state of the payment transaction.
/bulk-payments/{payment- product}	POST	OP	Creates a bulk payment initiation resource accessible under the {paymentId} with all relevant data for the corresponding payment product. This is the first step in the API to initiate the bulk referral payment.
/bulk-payments/{payment- product}/{paymentId}	GET	MA	Gets the details of an initiated payment.
/bulk-payments/{payment- product}/{paymentId}/stat e	GET	MA	Gets the state of the bulk payment transaction.

f



PSD2 - APIs Implementation Guide v1.1 for TPPs

/periodic- payments/{payment- product}	POST	OP	Creates a standing order resource for periodic/recurring payment accessible under the {paymentId} with all relevant data for the corresponding payment product. This is the first step in the API to initiate the referred periodic/recurring payment.
<pre>/ payments / {payment- product} / {paymentId}</pre>	GET	MA	Gets the details of an initiated standing order for periodic/recurrent payment.
<pre>/periodic- payments/{payment- product}/{paymentId}/stat e</pre>	GET	MA	Gets the state of the standing order transaction for periodic/recurrent payment.
{payment- service}/{payment- product}/{paymentId}/auth orisations	POST	MA	Create an authorization sub-resource and start the authorization process. The ASPSP could make the use of this access method unnecessary in case only a single SCA process is needed, as the related authorisation resource could be automatically created by the ASPSP after the payment data is sent with the first POST request to /payments/{payment-product}.
{payment- service}/{payment- product}/{paymentId}/auth orisations	GET	МА	Gets the list of authorization sub-resource IDs that have been created.

f



PSD2 - APIs Implementation Guide v1.1 for TPPs

{payment- service}/{payment- product}/{paymentId}/auth orisations/{authorisationId}	GET	MA	Gets the SCA state of the authorization.
{payment- service}/{payment- product}/{paymentId}/auth orisations/{authorisationId}	PUT	МА	Updates data in the authorization resource, if necessary.
{payment- service}/{payment- product}/{paymentId}	DELETE	OP	Cancel the accessible payment under the paymentId resource if applicable for the payment service, payment product and received in the period of time that the cancellation is allowed.
			The response to this DELETE command will tell the TPP when:
			 The access method was rejected The access method was correct The access method is generally applicable but requires an additional authorization process.
{payment- service}/{payment- product}/{paymentId}/canc ellation-authorisations	POST	OP	Initiates the authorisation of the cancellation of the payment accessible under the paymentId resource if requested by the ASPSP (e.g. DELETE method is not sufficient) and if applicable for the payment service, and received within the time period that is cancellable.

f



PSD2 - APIs Implementation Guide v1.1 for TPPs

{payment- service}/{payment- product}/{paymentId}/ cancellation-authorisations	GET	MA	Gets the list of cancellation authorization sub-resources that have been created.
			Note: if the POST command on this endpoint is supported, then this GET method must also be supported.
{payment- service}/{payment- product}/{paymentId}/	GET	MA	Gets the SCA state of the cancellation authorisation.
cancellation- authorisations/{authorisationId}			Note: if the POST command on this endpoint is supported, then this GET method must also be supported.
{payment- service}/{payment- product}/{paymentId}/	PUT	MA	Updates data in the authorization resource, if necessary.
cancellation- authorisations/{authorisationId}			Note: if the POST command on this endpoint is supported, then this PUT method must also be supported.

5.3 AccountEndpoints

Endpoint	Method	Cond.	Description	
----------	--------	-------	-------------	--

10/02/2025

Issue: 1.9.6

<USO TPPs>



PSD2 - APIs Implementation Guide v1.1 for TPPs

/accounts	GET	MA	Reads all account identifiers for which the PSU has granted access on the /consents endpoint. In addition, relevant account information and links to the corresponding account information resources may be provided if the necessary permissions have been provided. Note: the endpoint / consents optionally offer to grant access on all available PSU payment accounts .In this case, this endpoint will release the information of all available payment accounts from the PSU to the ASPSP.
/accounts?withBalance	GET	MA	Obtain the identifiers of the available payment accounts along with balance information, depending on the consent granted.
/accounts/{account-id}	GET	МА	Gets detailed information about the accessed account.
/accounts/{account- id}?withBalance	GET	MA	Gets detailed information on the accessed account along with balance information.
/accounts/{account- id}/balances	GET	MA	Obtains detailed information on the balances of the account accessed.

f



PSD2 - APIs Implementation Guide v1.1 for TPPs

/ accounts / {account-id} / transactions		MA	Obtains a list of movements (transactions) of the accessed account.
			For a given account, additional parameters are, for example, date from, date from, and date to.
/accounts/{account- id}/transactions?withBalanc e	GET	MA	Obtains a list of movements (transactions) of the accessed account together with balances.

Note: the {account-id} parameter can be tokenized by the ASPSP in such a way that the current account numbers, such as IBANs or PANs, are not part of the API path definition for data protection reasons. This tokenization is managed by the ASPSP.

5.4 Trusted Payees Endpoints

Endpoint	Metho d	Cond.	Description
/trusted- beneficiaries?{account-id}	GET	OP	Obtain a list of trusted payees.

5.5 Account Consent Endpoints

Endpoint	Metho d	Cond.	Description
/consents	POST	MA	Creates a consent resource, defining access permissions on specific accounts of a PSU. These accounts are explicitly routable on the PATH as parameters.

f



PSD2 - APIs Implementation Guide v1.1 for TPPs

/consents	POST	MA	Optionally, an ASPSP could accept specific access permissions to access all PSD2 services on all available accounts. Another option is that an ASPSP could accept a request where only the access permissions are reported but not the accounts. In this case, the selection of accounts is subsequently managed between the PSU and the ASPSP. As a last option, the ASPSP can accept requests with the following access permissions: Get a list of available payment accounts Get a list of available payment accounts with balances
/consents/{consentId}	GET	MA	Gets the exact definition of the consent resource, including the validity state.
/consents/{consentId}	DELETE	MA	Ends the directed consent.
/consents/{consentId}/state	GET	MA	Gets the state of the directed consent.

f



PSD2 - APIs Implementation Guide v1.1 for TPPs

/consents/{consentId}/authori sations	POST	MA	Create an authorization sub-resource and start the authorization process. The ASPSP could make the use of this access method unnecessary in case only a single SCA process is needed, as the related authorisation resource could be automatically created by the ASPSP after the consents data is sent with the first POST /consents request.
/consents/{consentId}/authori sations	GET	MA	Gets the list of authorization sub-resource IDs that have been created.
/consents/{consentId}/authori sations/{authorisationId}	GET	MA	Gets the SCA state of the authorization.
/consents/{consentId}/authori sations/{authorisationId}	PUT	MA	Updates data in the authorization resource, if necessary.

5.6 Fund confirmation Consent endpoints

Endpoint	Metho d	Cond.	Description
/consents/confirmation-of- funds	POST	MA	Create a consent resource for funding confirmation.
/consents/confirmation-of- funds/{consentId}	GET	MA	Gets the exact definition of the consent resource, including the validity state.

f



PSD2 - APIs Implementation Guide v1.1 for TPPs

/consents/confirmation-of- funds/{consentId}	DELETE	MA	Ends the directed consent.
/consents/confirmation-of- funds/{consentId}/state	GET	MA	Gets the state of the directed consent.
/consents/confirmation-of- funds/{consentId}/authorisations	POST	MA	Create an authorization sub-resource and start the authorization process.
			The ASPSP could make the use of this access method unnecessary in case only a single SCA process is needed, as the related authorisation resource could be automatically created by the ASPSP after the submission of the consent data with the first POST /consents/confirmation -of-funds request.
/consents/confirmation-of- funds/{consentId}/authorisations	GET	MA	Gets the list of authorization sub-resource IDs that have been created.
/consents/confirmation-of- funds/{consentId}/authorisatio ns/{authorisationId}	GET	MA	Gets the SCA state of the authorization.
/consents/confirmation-of- funds/{consentId}/authorisatio ns/{authorisationId}	PUT	MA	Updates data in the authorization resource, if necessary.

5.7 Fund Confirmation Endpoints

Endpoint	Metho	Cond.	Description
	d		

f



/ funds-confirmations POST MA Checks when a spectamount is available a certain point in tire for an account related to a TPP/card or targeted by TPP and IBAN.

5.8 Value Added Services (VAS) Endpoints

Endpoint	Metho d	Cond.	Description
/sva/payments/{payment-product}	POST	MA	Creates a payment initiation resource accessible under the {paymentId} with all relevant data for the corresponding payment product. This is the first step in the API to initiate the referred payment without having to inform the issuer's account.
/sva/periodic- payments/{payment-product}	POST	MA	Creates a periodic payment initiation resource accessible under the {paymentId} with all relevant data for the corresponding payment product. This is the first step in the API to initiate the referenced periodic payment without the need to inform the issuer's account.
/tpps	GET	OP	Get the list of TPPs in the Hub.

f



/tpps/{tppId}	GET	OP	Get the detail of a
			TPP.

f



6. DESCRIPTION OF CORE SERVICES

6.1 OAuth2 as a pre-step

6.1.1 Flow

In the scenario shown in the figure, only OAuth2 Figure 2: OAuth2 scenario as a prestep is represented with its "Authorisation Code Grant" flow and the involvement of the parts.

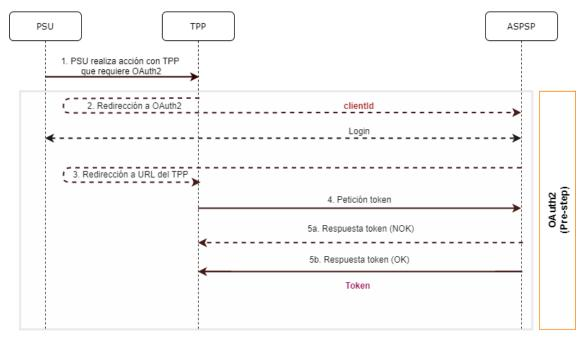


Figure 2: OAuth2 scenario as a pre-step

The points indicated in the flow are described below:

1. PSU performs action with TPP that requires OAuth2

PSU executes action that requires OAuth2.

2. Redirection to OAuth2

<USO TPPs> 10/02/2025



The TPP detects that the PSU that is trying to perform the action has not yet logged into the system and, therefore, does not have a valid access token to consume the resources.

In this situation, the TPP routes the PSU browser to perform a redirect to the authorisation URL of the OAuth2 server by informing, among other values, the clientIdTPP and the *redirect_uri* of the TPP to which the *callback* will be performed.

HTTP/1.1
Host: hub.example.com/aspsp-name

Login

The PSU enters its credentials, user / pass, on the login page of its ASPSP.

3. Redirection to TPP URL

Once the *login* has been successfully completed, the ASPSP instructs the PSU browser to perform the *callback* to the URL informed of the initial redirection (point 3 of the flow).

In this return redirection, the ASPSP, in case of successful *login*, reports an authorization code, *authCode*, which will be used in a subsequent request to request the access token from the ASPSP.

```
HTTP/1.1 302 Found
Location:
https://hub.example.com/cb?code=SplxlOBeZQQYbYS6WxSbIA&state=xyz
```

4. Token request (TPP 🗗 🗗 🕭 ASPSP)

The TPP makes a POST request to the OAuth2 server to obtain the access token that will allow it to consume the displayed API services.

Among the possible values to send, the TPP informs its *clientId* and the *authCode* returned in the redirection (point 3).

5. Token response (ASPSP TPP)

<USO TPPs> 10/02/2025

Issue: 1.9.6

f



The ASPSP evaluates the data provided in the token request and, if everything was correct, generates an access token (token) that will return it in the response.

Note: those ASPSPs that require a payment execution request, may also return an additional token (authToken) at this point that will be used later to authorize the payment.

```
HTTP / 1.1 200 OK
Content-Type: application/json; charset=utf-8
Cache-Control: no-store
Pragma: no-cache
{
    "access_token": "1zCsicMWpAA2YotnFZFEjr",
    "token_type": "Bearer",
    "expires_in": 3600,
    "refresh_token": "G5Qx2T1KWIAtGzv3J0kF0X"
}
```

6.1.2 Get authorization

6.1.2.1 Request

The TPP redirects the PSU to make one of the following requests to the Hub:

- Login via web redirect
- Login using biometric authentication by app-to-app redirection

Endpoint for web authentication

GET

/{aspsp}/authorize?response_type={response_type}&client_id={client_id}&scope ={scope}&state={state}&redirect_uri={redirect_uri}&code_challenge={code_challenge}&code_challenge_method}

Endpoint for biometric authentication by app-to-app redirection for individuals

GET /{aspsp}/biometric/app-to-app/personal/authorize?response_type={response_type}&client_id={client_id}&sc ope={scope}&state={state}&redirect_uri={redirect_uri}&code_challenge={code_c hallenge}&code_challenge_method}

<USO TPPs> 10/02/2025



Endpoint for biometric authentication by app-to-app redirection for companies

 $\label{lem:general} $$\operatorname{GET} /\{\operatorname{aspsp}}\operatorname{biometric/app-to-app/business/authorize?response_type=\{\operatorname{response_type}\}\&\operatorname{client_id}=\{\operatorname{client_id}\}\&\operatorname{cope}=\{\operatorname{scope}\}\&\operatorname{code_challenge}=\{\operatorname{code_challenge_method}\}$$$

Path

Field	Description	Туре	Mand at.	Format
provider	URL of the ASPSP where the service is published.	String	MA	Ex: aspsp.example.es

Query parameters:

Field	Description	Туре	Mand at.	Format
response_ type	The value must be set to "code".	String	MA	Ex: response_type = code
client_id	"organizationIdentifier" provided in the eIDAS certificate formed as: - PSD - 2 characters of the EQS country code according to ISO 3166 - Character "-" - 2-8 characters for NCA identifier (AZ in uppercase) - Character "-" - PSP identifier This registration number will be that of the HUB or the TPP depending on	String	MA	^.{1,70}\$ Ex: client_id=PSDES-RDS-4000

<USO TPPs> 10/02/2025



PSD2 - APIs Implementation Guide v1.1 for TPPs

	the ASPSP configuration.			
scope	Scope possible: PIS AIS SVA You can specify more than one by separating it by a space (% 20).	String	MA	^.{1,64}\$ Ex: scope=PIS%20AIS%2 0SVA
state	Opaque value generated by the TPP. Used to prevent cross-site request forgery XSRF attacks.	String	MA	^.{1,64}\$ Ex: state = XYZ
redirect_u ri	URL back to the HUB where the authorization code "code" that will be used later to obtain the access token will be reported.	String	MA	^.{1,250}\$ Ex: redirect_uri=https%3A %2F%2Fwww%2Ehub %2Ecom%2Fcb
code_chall enge	PKCE challenge used to prevent code injection attacks. According to RFC 7636.	String	MA	^.{1,128}\$ Ex: code_challenge=E9Mel hoa2OwvFrEMTJguCHa oeK1t8URWbuGJSstw- cM
code_chall enge_met hod	Method to verify the code that can be "plain" or "S256". Preferred S256 (SHA 256)	String	OP	^.{1,120}\$ Ex: code_challenge_metho d = S256
second_cli ent_id	It will receive the value of the clientId from the HUB or the TPP depending on the value of the clientId attribute	String	OP	^.{1,70}\$ Ex: second_client_id=PSD ES-BDE-3DFD246

10/02/2025

<USO TPPs>



	depending on the ASPSP configuration.			
app_to_ap p_preferre d	Indicates whether the TPP has used the biometric authentication endpoint to receive a deeplink for app-to-app redirection. Possible values: • staff • business	String	ОР	Ex: app_to_app_preferred =true

Header

No additional fields are specified.

Body

No data travels in the body of this response.

6.1.2.2 OK response

Response in case the request has passed correctly. It results from the redirection initiated by the ASPSP from the PSU browser to the return URL provided by the HUB.

Path

No additional fields are specified.

Query parameters:

Field	Description	Туре	Mandat.	Format
Location	Contains the URI where the redirect to the HUB is performed.	String	MA	Ex: Location: https://hub.exam ple.es/cb

f



PSD2 - APIs Implementation Guide v1.1 for TPPs

code	One-time authorization code generated by the HUB. Recommended life time of no more than 10 minutes.	String	MA	[A-Za-z0-9]{32} Ex: code=SplxlOBeZQ QYbYS6WxSbIA
state	Opaque value generated by the TPP. Used to maintain state between request and response. The ASPSP will include this when redirecting the PSU browser back to the HUB. Used to prevent cross-site request forgery attacks.	String	MA	^.{1,64}\$ Ex: state = XYZ

Body

No data travels in the body of this request.

6.1.2.3 Error response

Response in case an error has occurred in the request. It results from the redirection initiated by the ASPSP from the PSU browser to the return URL provided by the HUB.

Path

No additional fields are specified.

Query parameters:

Field	Description	Туре	Mand at.	Format

f



PSD2 - APIs Implementation Guide v1.1 for TPPs

Location	Contains the URI where the redirection to the HUB takes place	String	MA	Ex: Location: https://hub.example.e s/cb
error	Code indicating the error that occurred.	String	MA	Ex: error = invalid_request
error_desc ription	Description of the error occurred.	String	OP	Ej: error_description=failu re_entering_credential s
state	Value generated by the TPP. Used to maintain state between request and response. The HUB will send it back in the reply.	String	MA	^.{1,64}\$ Ex: state = XYZ

Body

No data travels in the body of this request.

6.1.2.4 Examples

Example of request

GET

https://hub.example.es/authorize?response_type=code&client_id=PSDES-RDS-

4000&scope=PIS%20AIS%20SVA&state=xyz&redirect_uri=https%3A%2F%2Fwww%2E hub%2Ecom%2Fcb&code_challenge=E9Melhoa2OwvFrEMTJguCHaoeK1t8URWbuGJSstw-cM&code_challenge_method=S256&second_client_id=PSDES-BDE-3DFD246

Example of OK response:

HTTP/1.1 302 Found

Location:

https://hub.example.es/cb?code=SplxlOBeZQQYbYS6WxSbIA&state=xyz

Example of NOK response:

f



HTTP/1.1 302 Found

Location:

https://hub.example.es/cb?error=access_denied&error_description=failur
e entering credentials&state=xyz

6.1.3 Get access token

This message is sent by the TPP to the ASPSP to exchange the authorization code obtained in the previous step and obtain an access token and refresh token.

6.1.3.1 Request

Endpoint

POST {provider}/token

Path

Field	Description	Туре	Mand at.	Format
provider	URL of the HUB where the service is released.	String	MA	Ex: hub.example.es

Request Parameters

Field	Description	Туре	Mand at.	Format
grant_typ e:	It must take the value of "authorization_code"	String	MA	Ex: grant_type=authorizati on_code
client_id	"organizationIdentifi er" provided in the eIDAS certificate formed as:	String	MA	^.{1,70}\$ Ex: client_id=PSDES-RDS-4000
	- PSD - 2 characters of the EQS country			

f



PSD2 - APIs Implementation Guide v1.1 for TPPs

	code according to ISO 3166 Character "-" 2-8 characters for NCA identifier (AZ in uppercase) Character "-" PSP identifier			
code	Authorisation code returned by the ASPSP in the previous request for an authorisation code application	String	MA	^.{1,64}\$ Ex: code = SplxIOBeZQQY bYS6WxSbIA
redirect_u ri	Exact URL of the TPP where the OAuth2 server redirected the user agent for this particular transaction	String	MA	^.{1,250}\$ Ex: redirect_uri=https%3A %2F%2Fwww%2Ehub %2Ecom%2Fcb
code_verif ier	PKCE verification code used to prevent code injection attacks. Based on RFC 7636.	String	MA	Ex: code_verifier=dBjftJeZ 4CVP- mB92K27uhbUJU1p1r_ wW1gFWFOEjXk

Header

No additional fields are specified.

Body

No fields travel in the Body.

f



6.1.3.2 OK response

Response in case the request has passed correctly. It is given as a result of the request to obtain access token sent by the TPP to the ASPSP.

Body

Field	Description	Туре	Mand at.	Format
access_to ken:	Access token issued by the ASPSP and linked to the scope requested in the submission and confirmed by the PSU.	String	МА	^.{1,64}\$ Ex: "access_token":"2Yotn FZFEjr1zCsicMWpAA"
token_typ e	Type of the issued token. It will take the value "Bearer".	String	МА	Ex: "token_type": "Bearer"
expires_in	Access token lifetime in seconds.	Integer	ОР	Ex: "expires_in": 300
refresh_to ken	Refresh token. It can be used to obtain a new access token if it has expired.	String	OP	^.{1,64}\$ Ex: "refresh_token": "tGzv3JOkF0XG5Qx2TI KWIA"

6.1.3.3 Error response

Response in case an error has occurred in the request. It is given as a result of the access token request made by the TPP to the HUB.

Body

Field	Description	Туре	Mand at.	Format

f



error	Code indicating the error that occurred. See more return codes in the annexes.	String	MA	Ex: "error":"invalid_reques t"
error_desc ription	Description of the error occurred.	String	OP	Ej: "error_description"="T oken failure description"

6.1.3.4 Examples

Example of request

```
POST /token HTTP/1.1

Host: <a href="https://aspsp.example.es">https://aspsp.example.es</a>

Content-Type: application/x-www-form-urlencoded

grant_type=authorization_code&client_id=PSDES-RDS-
4000&code=SplxlOBeZQQYbYS6WxSbIA&redirect_uri=https%3A%2F%2Fwww%2Etpp%2Ecom%2Fcb&code_verifier=dBjftJeZ4CVP-mB92K27uhbUJU1p1r_wW1gFWFOEjXk
```

Example of OK response:

```
HTTP / 1.1 200 OK
Content-Type: application/json; charset=utf-8
Cache-Control: no-store
Pragma: no-cache
{
    "access_token": "2YotnFZFEjr1zCsicMWpAA",
    "token_type": "Bearer",
    "expires_in": 3600,
    "refresh_token": "tGzv3J0kF0XG5Qx2TlKWIA"
}
```

Example of NOK response:

```
HTTP / 1.1 400 Bad Request
Content-Type: application/json; charset=utf-8
```

<USO TPPs> 10/02/2025



6.2 Token renewal

This service is used when the ASPSP reports that the accessToken is expired. Through this request we can refresh the accessToken by sending the refreshToken associated with the expired accessToken.

6.2.1 Flow

Service to renew the access token, either the TPP access token or the HUB access token, when it has expired.

The next scenario shown in the image Figure 3: Access token renewal scenario occurs when the access token is expired, and it is necessary to perform the process to activate the access token again.

<USO TPPs> 10/02/2025






Figure 3: Access token renewal scenario

This process is described below:

1. Token Renewal Request (TPP ASPSP)

The TPP makes a POST request to the ASPSP's OAuth2 server to refresh the access token that will allow it to consume the displayed API services.

The ASPSP to renew the access token that will allow it to consume the entity's displayed API services.

```
POST /token HTTP/1.1
Host: aspsp.example.com
Authorization: Basic czZCaGRSa3F0MzpnWDFmQmF0M2JW
Content-Type: application/x-www-form-urlencoded
```

 $grant_type = refresh_token \& refresh_token = tGzv3JOkF0XG5Qx2TIKWIA$

2. Token Renewal Response (ASPSP TPP)

.

<USO TPPs> 10/02/2025



The ASPSP evaluates the data provided by the TPP in the token renewal request and, if everything went correct, it will respond by renewing the token.

6.2.2 Request

Endpoint

POST {provider}/token

Path

Field	Description	Туре	Mandat.	Format
provider	URL of the ASPSP where the service is published.	String	MA	Ex: aspsp.exampl e.es
grant_typ e:	It must take the value of "refresh_token"	String	MA	Ex: grant_type=re fresh_token
client_id	"organizationIdentifier" provided in the eIDAS certificate formed as: - PSD - 2 characters of the EQS country code according to ISO 3166 - Character "-" - 2-8 characters for NCA identifier (AZ in uppercase) - Character "-" - PSP identifier	String	MA	^.{1,70}\$ Ex: client_id=PSD ES-RDS-4000



I	Refresh token to	String	MA	^.{1,64}\$
ken	obtain an unexpired accessToken.			Ex: refresh_token =tGzv3JOkF0 XG5Qx2TIKWI A

Header

No additional data is specified.

Body

No additional data is specified.

6.2.3 Response

Field	Description	Туре	Mand at.	Format
access_tok en:	Access token issued by the ASPSP and linked to the scope requested in the submission and confirmed by the PSU.	String	MA	^.{1,64}\$ Ex: "access_token": "83kdFZFEjr1zCsicMW BB"
token_type	Type of the issued token. It will take the value "Bearer".	String	MA	Ex: "token_type": "Bearer"
expires_in	Access token lifetime in seconds.	Intege r	OP	Ex: "expires_in": 300
refresh_to ken	Refresh token. It can be used to obtain a new access token if it has expired.	String	OP	^.{1,64}\$ Ex: "refresh_token": "28JD3JOkF0NM5Qx2T ICCC"

10/02/2025

Issue: 1.9.6

<USO TPPs>



6.2.4 Examples

```
POST /token HTTP/1.1
Host: https://hub.example.es
Content-Type: application/x-www-form-urlencoded
grant_type = refresh_token & client_id = PSDES-RDS-4000 & refresh_token = tGzv3J0kF0XG5Qx2TlKWIA
```

Example of OK response:

```
HTTP / 1.1 200 OK
Content-Type: application/json; charset=utf-8
Cache-Control: no-store
Pragma: no-cache
{
     "access_token": "83kdFZFEjr1zCsicMWBB",
     "token_type": "Bearer",
     "expires_in": 300,
     "refresh_token": "28JD3JOkF0NM5Qx2TlCCC"
}
```

6.3 PIS: Payment Initiation Service

6.3.1 Payment Initiation Flows

The payment initiation flow depends on the SCA approach implemented by the ASPSP.

Note: The flows do not always cover all the variations or complexities of the implementation and are sample flows.

<USO TPPs> 10/02/2025



6.3.1.1 SCA flow by redirection: implicit start of authorization process

The image below depicts Figure 4: Start of payment with OAuth2 as pre-step and SCA flow by redirection the sequence of requests/responses and redirections that are necessary in the flow where strong authentication (SCA) by redirection is needed (SCA over OAuth2 is not applied).

The characteristics of this flow are:

- TPP-Redirect-Preferred: true (SCA's TPP preference for redirection) or not reported (ASPSP decides for redirection)
- TPP-Explicit-Authorization-Preferred: false TPP preference to initiate the payment authorization process implicitly
- The PSU has only one SCA method

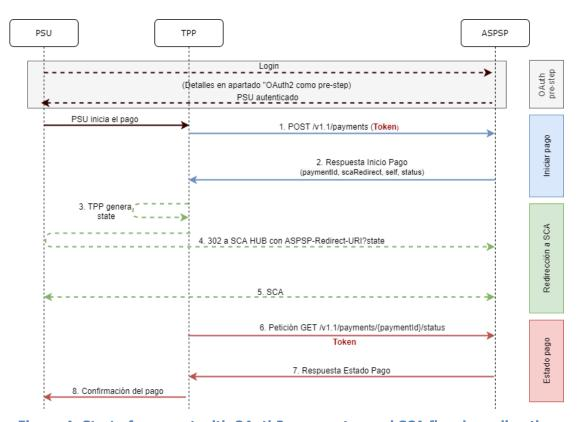


Figure 4: Start of payment with OAuth2 as pre-step and SCA flow by redirection and start of the implicit authorization process

OAuth2 (pre-step)

<USO TPPs> 10/02/2025

Issue: 1.9.6

f



The main purpose of this flow is to authenticate the PSU to get access to the services displayed by its ASPSP through the use of an access token obtained after the application of this protocol.

In order to simplify, the detail of this flow has been omitted from the Figure 4 Figure 4: Start of payment with OAuth2 as pre-step and SCA flow by redirection and can be found in the section 6.16.1 OAuth2 as a pre-step.VERIFY

Note: this step is optional. Only applies if no valid access token is available.

PSU initiates payment

The PSU wants to pay through the TPP.

1. Start Payment Request (TPP → ASPSP)

The TPP sends a POST request to initiate payment with *token* to the ASPSP. Among the data reported by the TPP are:

- **TPP data:** identifier, name, roles, NCA, certificate ...
- **Payment data:** transfer type, ordering IBAN, beneficiary IBAN, amount, currency, concept ...
- Data for risk scoring calculation: IP, port, user-agent, language, location, HTTP headers ...
- X-Request-ID: identifier of the operation assigned by the TPP.
- Access token from TPP to Hub
- **TPP-Redirect-Preferred:** true (SCA flow preference by redirection) or not reported (ASPSP decides SCA by redirection).
- TPP-Redirect-URI: Return URI of the TPP after redirection to SCA.
- **TPP-Explicit-Authorization-Preferred:** false TPP preference to initiate authorization implicitly
- Other data

2. Start Payment Response (ASPSP → TPP)

The ASPSP responds to the TPP indicating that strong authentication (SCA) is required, returning:

- **transactionStatus**: ISO 20022 state of the received payment start.
- **paymentId**: identifier of the generated resource that refers to the current payment initiation operation.
- _links



 scaRedirect: links to the Hub endpoint where after receiving the redirect from the TPP it redirects back to the scaRedirect of the ASPSP. This URL can add security parameters to allow session maintenance during redirection.

https://hub.example.com/auth

- self: link to the payment resource generated by the Hub for the payment initiation request received from the TPP.
- state: link of the Hub to which the TPP can make a request to check the state of the payment.

Other data

3. TPP generates state

The TPP, after receiving the response to initiate payment, generates a value for *state* (XSRF token) that it must link to the PSU browser session.

4. Redirect to scaRedirect Hub (TPP → ASPSP)

The TPP redirects the PSU to the authentication endpoint by adding to it the field state as a query-param.

HTTP/1.1 302 Found
Location: https://hub.example.com/auth?state=gwerty

5. SCA between PSU ←→ ASPSP

During this redirection process, the ASPSP will be able to:

- Show commissions to the PSU if required
- Show ASPSP-PSU interface for SCA

8. Payment State Request (TPP → ASPSP)

The TPP will send a request for payment state with *token* to know the state of the payment.

9. Payment State Response (ASPSP → TPP)

The ASPSP updates the state of the operation and responds to the TPP.

<USO TPPs> 10/02/2025



10. Payment confirmation

The TPP confirms the states of the payment to the PSU.

6.3.1.2 SCA flow by redirection: implicit start of authorization process.

Below in Figure 5: Initiation of payment with OAuth2 as pre-step and SCA flow by redirection and initiation of explicit authorisation process with/without selection of SCA methodthe sequence of requests/responses and redirections that are necessary in the flow where strong authentication (SCA) by redirection is needed (SCA over OAuth2 is not applied).

The characteristics of this flow are:

- TPP-Redirect-Preferred: true (SCA's TPP preference for redirection) or not reported (ASPSP decides for redirection)
- TPP-Explicit-Authorization-Preferred: true TPP's preference to start the payment authorization process explicitly or, if you select implicit and the PSU has more than one SCA method, the ASPSP switches to the explicit authorization process.

<USO TPPs> 10/02/2025



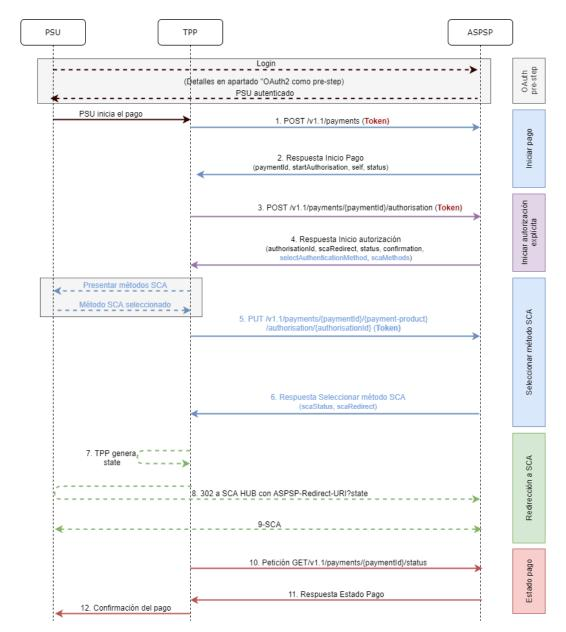


Figure 5: Start of payment with OAuth2 as pre-step and SCA flow by redirection and start of the explicit authorization process with / without selection of the SCA method

OAuth2 (pre-step)

f

<USO TPPs> 10/02/2025



The main purpose of this flow is to authenticate the PSU to get access to the services displayed by its ASPSP through the use of an access token obtained after the application of this protocol.

In order to simplify, the detail of this flow has been omitted from Figure 4: Payment initiation with OAuth2 as pre-step and SCA flow by redirection and can be found in the section 6.16.1 OAuth2 as a pre-step.VERIFY

Note: this step is optional. Only applies if no valid access token is available.

PSU initiates payment

The PSU wants to pay through the TPP.

1. Start Payment Request (TPP → ASPSP)

The TPP sends a POST request to initiate payment with *token* to the ASPSP. Among the data reported by the TPP are:

- TPP data: identifier, name, roles, NCA, certificate ...
- **Payment data:** transfer type, ordering IBAN, beneficiary IBAN, amount, currency, concept ...
- Data for risk scoring calculation: IP, port, user-agent, language, location, HTTP headers ...
- **X-Request-ID:** identifier of the operation assigned by the TPP.
- Hub access token
- TPP-Redirect-Preferred: true SCA flow preference by redirect
- TPP-Redirect-URI: Return URI of the TPP after redirection to SCA.
- **TPP-Explicit-Authorization-Preferred:** true TPP preference to initiate authorization explicitly (current flow)
- Other data

2. Initiate Payment Response (ASPSP → TPP)

The Hub, after receiving the response from the ASPSP, responds to the TPP by returning:

- **transactionStatus**: ISO 20022 state with the state of the transaction
- **paymentId**: resource identifier generated by the Hub referring to the current payment initiation transaction.
- _links
 - o **self**: link to the resource that refers to the payment in the Hub

<USO TPPs> 10/02/2025



- state: link of the Hub to which the TPP can make a request to check the state of the payment.
- startAuthorisation: link of the Hub to which the TPP can make a POST request to initiate the authorization of the payment explicitly.
- Other data

3. Initiate Authorization Request (TPP → ASPSP)

The TPP sends a POST request to initiate explicit authorization to initiate *token* payment to the ASPSP. Among the data reported by the TPP are:

- **TPP data:** identifier, name, roles, NCA, certificate ...
- paymentId: identifier of the payment to be authorized
- **X-Request-ID:** request identifier assigned by the TPP.
- Access token from the TPP

4. Initiate Authorization Response (ASPSP → TPP)

The ASPSP responds to the TPP indicating:

Response 1 - There is only one SCA method available, redirect to SCA is returned:

- scaStatus: state in which the SCA is.
- **authorizationId**: identifier of the authorization sub-resource created by the Hub
- _links
 - scaRedirect: link to the Hub's authentication server to start SCA through a redirect (SCA does not apply over OAuth2). This URL can add security parameters to allow session maintenance during redirection.

Ex: https://hub.example.com/auth

<USO TPPs>

 scaStatus: link of the Hub to which the TPP can make a request to consult the state of the SCA of the corresponding authorization subresource.

Ex: https://hub.example.com/v1.1/payments/{paymentproduct}/{paymentId}/authorisations/{authorisationId}

10/02/2025



Other data

Response 2 - More than one SCA method available, selection by PSU necessary:

- **scaStatus**: state in which the SCA is.
- **authorizationId**: identifier of the authorization sub-resource created by the Hub
- scaMethods- Authentication objects that the PSU has available.
- _links
 - selectAuthenticationMethod: link of the Hub to which the TPP will be able to refer the SCA method selected by the PSU.

Ex: https://hub.example.com/v1.1/payments/{paymentproduct}/{paymentId}/authorisations/{authorisationId}

 scaStatus: link of the Hub to which the TPP can make a request to consult the state of the SCA of the corresponding authorization subresource.

Ex: https://hub.example.com/v1.1/payments/{paymentproduct}/{paymentId}/authorisations/{authorisationId}

Other data

Issue: 1.9.6

Present SCA Methods (TPP \rightarrow PSU) and select method (PSU \rightarrow TPP)

The TPP, in case of receiving response 2 from the Hub (more than one SCA method), shows the PSU the SCA methods it has available to be selected.

The PSU selects one of the methods available to it.

5. Request Update PSU data (SCA Methods) (TPP → ASPSP)

The TPP sends a PUT request to update the SCA method selected by the PSU with *token* to the Hub. Among the data reported by the TPP are:

- **TPP data:** identifier, name, roles, NCA, certificate ...
- authorizationId: identifier of the authorization sub-resource created by the Hub
- **X-Request-ID:** request identifier assigned by the TPP.
- Access token from TPP to Hub
- methodId: identifier of the SCA method selected by the PSU

<USO TPPs> 10/02/2025

50

-1, -1, -1-1



6. Response update PSU data (ASPSP → TPP)

The ASPSP responds to the TPP indicating:

- scaStatus: state in which the SCA is.
- _links
 - scaRedirect: link to the Hub's authentication server to start SCA through a redirect (SCA does not apply over OAuth2). This URL can add security parameters to allow session maintenance during redirection.

Ex: https://hub.example.com/auth

 scaStatus: link of the Hub to which the TPP can make a request to consult the state of the SCA of the corresponding authorization subresource.

Ex: https://hub.example.com/v1.1/payments/{paymentproduct}/{paymentId}/authorisations/{authorisationId}

Other data

7. TPP generates state

The TPP, after receiving the response, generates a value for *state* (XSRF token) to be linked to the PSU browser session.

8. Redirection to scaRedirect (TPP → ASPSP)

The TPP, after receiving the response to initiate authorization (or to update the SCA method), redirects the PSU to the authentication endpoint of the Hub and appends the *state* to it as query-param

HTTP/1.1 302 Found
Location: https://hub.example.com/auth?state=qwerty

SCA entre PSU ←→ASPSP

During this redirection process, ASPSP will be able to show ASPSP-PSU interface for SCA

f

<USO TPPs> 10/02/2025



9. Payment State Request (TPP → ASPSP)

The TPP will send a tokenised payment state request to the ASPSP for payment state.

10. Payment State Response (ASPSP → TPP)

The ASPSP updates the state of the operation and responds to the TPP.

6.3.1.3 Decoupled SCA flow: implicit start of authorization process

Payment initiation with SCA by decoupled flow is similar to flow by redirection. In whichFigure 6: Start of payment with OAuth2 as pre-step and SCA flow by redirection and start of the implicit authorization process the same can be seen.

The characteristics of this flow are:

- TPP-Redirect-Preferred: false Decoupled SCA TPP preference
- TPP-Explicit-Authorization-Preferred: false TPP preference to initiate the payment authorization process implicitly
- The PSU has only one SCA method

10/02/2025

Issue: 1.9.6 52

<USO TPPs>



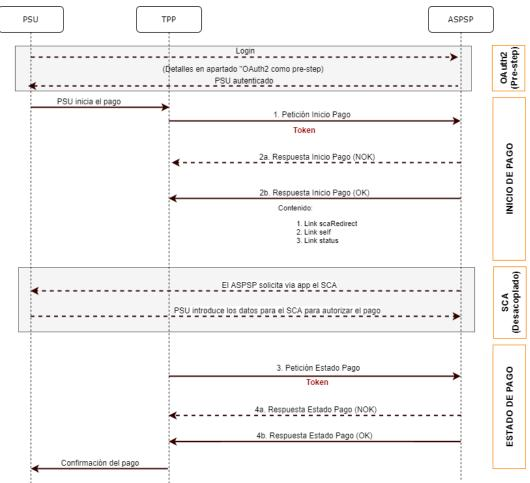


Figure 6: Start of payment with OAuth2 as pre-step and SCA flow by redirection and start of the implicit authorization process

OAuth2 (pre-step)

The main purpose of this flow is to authenticate the PSU to get access to the services displayed by its ASPSP through the use of an access token obtained after the application of this protocol.

In order to simplify, the detail of this flow has been omitted from the Figure 4 Figure 4: Start of payment with OAuth2 as pre-step and SCA flow by redirection and can be found in the section 6.16.1 OAuth2 as a pre-step.VERIFY

Note: this step is optional. Only applies if no valid access token is available.



PSU initiates payment

The PSU wants to pay through the TPP.

1. Start Payment Request (TPP → ASPSP)

The TPP sends a POST request to initiate payment with *token* to the ASPSP. Among the data reported by the TPP are:

- TPP data: identifier, name, roles, NCA, certificate ...
- **Payment data:** transfer type, ordering IBAN, beneficiary IBAN, amount, currency, concept ...
- Data for risk scoring calculation: IP, port, user-agent, language, location, HTTP headers ...
- **X-Request-ID:** identifier of the operation assigned by the TPP.
- Access token from the TPP
- TPP-Redirect-Preferred: true SCA flow preference by redirect
- **TPP-Explicit-Authorisation-Preferred:** false TPP preference to initiate authorisation implicitly (current flow)
- Other data

2. Start Payment Response (ASPSP → TPP)

The ASPSP responds to the TPP indicating that strong authentication (SCA) is required using your bank's app, returning:

- **transactionStatus**: ISO 20022 state of the received payment start.
- **paymentId**: resource identifier generated by the ASPSP that refers to the current payment initiation transaction.

• _links

- self: link to the payment resource generated by the ASPSP for the payment initiation request received from the TPP.
- state: link of the Hub to which the TPP can make a request to check the state of the payment.
- **psuMessage**: message that the ASPSP sends to the TPP via the Hub and that should be displayed by the PSU informing it to use its bank's app to authorise the transaction.
- Other data

f



The TPP, after receiving the response to initiate payment, shows the PSU the message sent by the ASPSP informing them to open their bank's app to authorise the transaction.

SCA between PSU ←→ ASPSP

During this process that occurs in the app environment, the ASPSP will be able to:

- Show commissions to the PSU if required
- Show ASPSP-PSU interface for SCA

Payment execution:

- Payment execution linked: if the SCA process is executed correctly, the payment is started.
- Unlinked payment execution: if the SCA process is successfully executed, the ASPSP app is in charge of triggering the payment execution request against the same ASPSP.

3. Payment State Request (TPP → ASPSP)

The TPP will send a payment state request with *token* to the ASPSP to know the payment state.

4. Payment State Response (ASPSP → TPP)

The ASPSP updates the state of the operation and responds to the TPP.

6.3.1.4 Multilevel SCA flow for payments

For multi-level SCA, the ASPSP should allow the initiating PSU to apply SCA through the API. Additionally, the ASPSP will report the PSU through the psuMessage field that the operation requires the application of SCA from other PSUs.

In case of SCA flow by redirection, the TPP may redirect the initiating PSU to the scaRedirect link to apply SCA.

In case of SCA flow by decoupling, the TPP will receive in the psuMessage field the message to be displayed to the PSU and directed to its banking app.

f

<USO TPPs> 10/02/2025



6.3.2 Payment start

Message sent by the TPP to the ASPSP through the Hub to create a payment start.

6.3.2.1 Request

Endpoint

POST {provider}/{aspsp}/v1.1/payments/{payment-product}

Path

Field	Description	Туре	Manda t.	Format
provider	URL of the HUB where the service is released.	String	MA	Ex: www.hub. com
aspsp	Name of the ASPSP to which the request is to be made.	String	MA	Ex: aspsp- name
payment-product	Paid product to use. List of supported products: • sepa-credit-transfers • instant-sepa-credit-transfers • target-2-payments • cross-border-credit-transfers	String	MA	Ex: {provider }/{aspsp} /v1.1/pay ments/se pa-credit- transfers/

Query parameters:

No additional parameters are specified for this request.

Header

Field	Description	Туре	Mandat.	Format
Content-Type	Value: application / json	String		Content-Type: application/json

f



PSD2 - APIs Implementation Guide v1.1 for TPPs

X-Request-ID Authorization	Unique identifier of the operation assigned by the TPP. Bearer Token. Obtained	String	MA	\(\begin{align*} \ \ \ \ \ \ \ \ \ \ \ \ \ \ \ \ \ \ \
	in a previous authentication on OAuth2.	String	IMA	Authorization: Bearer 2YotnFZFEjr1zC sicMWpAA
Consent-ID	This field will be ignored by the ASPSP. The session support is specified by the access token.	String	OP	^.{1,36}\$ Ex: Consent- ID: 7890-asdf- 4321
PSU-ID	Identifier that the PSU uses to identify itself in its ASPSP. It can be reported even if an OAuth token is being used and, in such a case, the ASPSP could check if the PSU-ID and the token match.	String	OP	Ex: PSU-ID: 12345678W
PSU-ID-Type	Type of the PSU-ID. Necessary in scenarios where the PSU has several PSU-IDs as access possibilities.	String	OP	Ex: PSU-ID- Type: NIF
PSU- Corporate-ID	Identifier of "company" in Online Channels.	String	OP	Ex: PSU- Corporate-ID: user@corporate .com

f



PSD2 - APIs Implementation Guide v1.1 for TPPs

PSU- Corporate-ID- Type	Type of the PSU- Corporate-ID required by the ASPSP to identify its content.	String	OP	Ex: PSU- Corporate-ID- Type: email
PSU-IP- Address	IP address of the HTPP request between the PSU and the TPP. If not available, the TPP should use the IP address used by the TPP when it sends this request.	String	MA	^[0- 9]{1,3}.[0- 9]{1,3}.[0- 9]{1,3}.[0- 9]{1,3}\$ Ex: PSU-IP- Address: 192.168.16.5
TPP-Redirect- Preferred	If "true", the TPP has communicated to the HUB that it prefers SCA by redirection. If "false", the TPP has informed the HUB that it prefers not to be redirected to SCA and the procedure will be by decoupled flow. If the parameter is not used, the ASPSP will choose the SCA flow to apply depending on the SCA method chosen by the TPP / PSU. EMBEDDED NOT SUPPORTED IN THIS VERSION	Boolean	OP	Ex: TPP- Redirect- Preferred: true
TPP-Redirect- URI	URI of the TPP where the transaction flow must be redirected after any of the SCA phases. It is recommended to always use this header field.	String	COND	^.{1,250}\$ Ex: TPP- Redirect- URI":"https://t pp.example.es/ cb"

10/02/2025

Issue: 1.9.6 58

<USO TPPs>



PSD2 - APIs Implementation Guide v1.1 for TPPs

	In the future, this field could change to mandatory.			
TPP-Nok- Redirect-URI	If this URI is contained, the TPP is requesting to redirect the transaction flow to this address instead of the TPP-Redirect-URI in case of a negative result of the SCA method by redirection.	String	OP	^.{1,250}\$ Ex: TPP-Nok-Redirect-URI":"https://tpp.example.es/cb/nok"
TPP-Explicit- Authorisation -Preferred	If equal to true, the TPP chooses to initiate the authorisation process separately, e.g. due to the need for authorisation of a set of operations simultaneously.	Boolean	OP	Ex: TPP- Explicit- Authorisation- Preferred: false
	If false or the parameter is not used, there is no TPP preference. The TPP takes a direct authorisation of the transaction in the next step.			
	Note : ASPSP might not take it into account if it doesn't support it.			
TPP- Notification- URI	URI for the Endpoint of the TPP-API to which the status of the payment initiation should be sent.	String	OP	^.{1,250}\$ Ex: TPP- Notification- URI":"https://t pp.example.es/
	Note : ASPSP might not take it into account if it doesn't support it.			notification"
TPP- Notification- Content- Preferred	The string has the form status=X1,, Xn	Boolean	OP	Ex: TPP- Notification- Content- Preferred: SCA

f



where Xi is one of the constants SCA, PROCESS, LAST and where constants are not repeated. The usage of the constants supports the following semantics: SCA: A notification on every change of the scaStatus attribute for all related authorisation processes is preferred by the TPP. PROCESS: A notification on all changes of consentStatus or transactionStatus attributes is preferred by the TPP. LAST: Only a notification on the last consentStatus or transactionStatus as available in the XS2A interface is preferred by the TPP. **Note**: ASPSP might not take it into account if it

f

doesn't support it.



PSD2 - APIs Implementation Guide v1.1 for TPPs

TPP-Brand- Logging- Information	This field could be used by the TPP to inform the ASPSP about the brand used by the TPP for the PSU. This information can be used to improve communication between the ASPSP and the PSU or the ASPSP and the TPP.	String	OP	^.{1,70}\$ Ex: TPP-Brand- Logging- Information: TPP Brand
TPP- Rejection- NoFunds- Preferred	Note: This field will be ignored if it is reported by the TPP.	String	OP	
Client-VOP- Requested	This field indicates the request for a VOP request.	Boolean	OP	True : VOP False: no VOP

Body

The content of the Body is defined in 8.20 SinglePayment following the conditions of the following table.

The fields marked as mandatory (OB) and optional (OP) are supported by the ASPSP with this type of condition.

The fields marked as COND depend on each ASPSP.

Field	SCT	SCT INST	Target 2	Cross Border CT
endToEndIdentification*	OP	OP	NA	NA
instructionIdentification	COND	COND	COND	COND
debtorName	COND	COND	COND	COND
debtorAccount	MA	MA	MA	MA
debtorId	COND	COND	COND	COND
ultimateDebtor	COND	COND	COND	COND
instructedAmount	MA	MA	MA	MA
currencyOfTransfer	COND	COND	COND	COND
exchangeRateInformation	COND	COND	COND	COND

f



PSD2 - APIs Implementation Guide v1.1 for TPPs

creditorAccount	MA	MA	MA	MA
creditorAgent	OP	OP	OP	OB/OP
creditorAgentName	COND	COND	COND	COND
CreditorName	MA	MA	MA	MA
creditorId	COND	COND	COND	COND
creditorAddress	OP	OP	OP	OP
creditorNameAndAddress	COND	COND	COND	COND
ultimateCreditor	COND	COND	COND	COND
purposeCode	COND	COND	COND	COND
chargeBearer	COND	COND	COND	COND
serviceLevel	COND	COND	COND	COND
remittanceInformationUns tructured	OP	OP	OP	OP
remittanceInformationUns tructuredArray	COND	COND	COND	COND
remittanceInformationStr uctured	COND	COND	COND	COND
remittanceInformationStr ucturedArray	COND	COND	COND	COND
requestedExecutionDate	n.a.	n.a.	n.a.	n.a.
requestedExecutionTime	n.a.	n.a.	n.a.	n.a.

^{*}NOTE: This field will be used by the ASPSP, optionally to be sent by you, to inform the TPP of the value of the endToEndIdentification that the ASPSP itself includes in this identifier in the transfer itself.

6.3.2.1.1 **Response**

Header

Field	Description	Туре	Mand at.	Format
	Contains the link to the	String	MA	^.{1,512}\$
	generated resource.			Ex: Location: /v1.1/payments/{p ayment-product}/{payment-id}

f



PSD2 - APIs Implementation Guide v1.1 for TPPs

X-Request-ID	Unique identifier of the operation assigned by the TPP.	String	MA	^[0-9a-fA-F]{8}- [0-9a-fA-F]{4}-[0- 9a-fA-F]{4}-[0-9a-fA-F]{4}-[0-9a-fA-F]{12}\$ Ex: X-Request-ID: 1b3ab8e8-0fd5- 43d2-946e- d75958b172e7
ASPSP-SCA-Approach	Value returned if the SCA method has been set. Possible values: • EMBEDDED • DECOUPLED • REDIRECT The OAuth based SCA will be taken as REDIRECT.	String	COND	Ex: ASPSP-SCA- Approach: REDIRECT
ASPSP- Notification- Support	true if the ASPSP supports resource status notification services. false if the ASPSP supports resource status notification in general, but not for the current request. Not used, if resource status notification services are generally not supported by the ASPSP.	Boolean	COND	ASPSP-Notification- Support: = true
ASPSP- Notification- Content	The string has the form status=X1,, Xn where Xi is one of the constants SCA,	String	COND	ASPSP-Notification- Content: SCA



PROCESS, LAST and where constants are not repeated. The usage of the constants supports the following semantics: SCA: Notification on every change of the scaStatus attribute for all related authorisation processes is provided by the ASPSP for the related resource. PROCESS: Notification on all changes of consentStatus or transactionStatus attributes is provided by the ASPSP for the related resource. LAST: Notification on the last consentStatus or transactionStatus as available in the XS2A interface is provided by the ASPSP for the related resource. This field must be provided if the ASPSPNotification-Support =true. The ASPSP might consider the notification content as

f

preferred



	by the TPP, but can also respond independently of the preferred request.			
Client-VOP- Requested	This field indicates the request for a VOP request.	Boolean	OP	True : VOP False: no VOP

Body

Field	Description	Туре	Manda t.	Format
transactionS tatus	Transaction state. Values defined in annexes in 9.4 Transaction states	String	MA	ISO 20022 Ex: "transactionStatus ": "RCVD"
paymentId	Resource identifier that refers to the initiation of payment.	String	MA	^.{1,36}\$ Ex: "paymentId": "1b3ab8e8-0fd5- 43d2-946e- d75958b172e7"
transactionF ees	Commissions associated with payment.	Amount	OP	Ex: "transactionFees": {}
transactionF eeIndicator	If equal to "true", the transaction will incur a commission according to the ASPSP or as agreed between ASPSP and PSU.	Boolean	OP	Ex: "transactionFeeInd icator": true
	If equal to "false", the transaction will not imply any additional commission for the PSU.			



PSD2 - APIs Implementation Guide v1.1 for TPPs

currencyCon versionFee	It could be used by the ASPSP to carry currency-specific conversion fees associated with the initiated credit transfer.	Amount	ОР	Ex: "currencyConversi onFee": {}
estimatedTo talAmount	Amount which is estimated to be withdrawn from the issuer's account. Note: this amount includes commissions.	Amount	OP	Ex: "estimatedTotalA mount": {}
estimatedInt erbankSettle mentAmount	Estimated amount to be transferred to the beneficiary.	Amount	OP	Ex: "estimatedInterba nkSettlementAmo unt": {}
scaMethods	This element is contained if SCA is required and if the PSU can choose between different authentication methods.	List <aut henticati onObject ></aut 	COND	Ex: "scaMethods":
	If this data is contained, the link "startAuthorisationWit hAuthenticationMethod Selection" will also be reported.			
	These methods must be presented to the PSU.			
	Note: Only if ASPSP supports SCA method selection			
chosenScaM ethod	NOT SUPPORTED IN THIS VERSION. ONLY EMBEDDED	Authenti cationOb ject	COND	



PSD2 - APIs Implementation Guide v1.1 for TPPs

_links	List of hyperlinks to be	Links	MA	Ex: "_links": {}
	recognized by the TPP.			
	Supported types in this response:			
	·			
	 scaRedirect: in case of SCA by 			
	redirection. Link			
	where the PSU			
	browser must be			
	redirected by the			
	TPP.			
	startAuthorisation:			
	in case an explicit			
	start of transaction			
	authorization is			
	required (no SCA			
	method selection)			
	 startAuthorisation 			
	WithAuthentication			
	MethodSelection:			
	link to the			
	authorisation end-			
	point where the authorisation sub-			
	resource has to be			
	generated while			
	selecting the SCA			
	method. This link is			
	contained under			
	the same			
	conditions as the			
	"scaMethods" field			
	self: link to the			
	resource created			
	by this request.			
	state: link to			
	retrieve the state			
	of the transaction.			
	scaStatus: link to scancult the SCA			
	consult the SCA state			
	State			

f



PSD2 - APIs Implementation Guide v1.1 for TPPs

	corresponding to the authorisation sub-resource. This link is only contained if an authorization sub-resource has been created.			
psuMessage	Text to show to the PSU.	String	OP	^.{1,500} \$ Ex: "psuMessage": "Información para PSU"
tppMessages	Message to the TPP	List <tpp Message ></tpp 	OP	Ex: "tppMessages": []
creditorNam eMatch	Beneficiary name match	Party Name Match Code	ОВ	Ej: 8.15 Party Name Match Code
creditorOrga nisationIdMa tch	Matching beneficiary organization	Party Identifi- cation Match Code	CD	Ej: 8.16 Party Name Match Code
creditorNam e	Creditor Name	String	OP	^.{1,140}\$ Ej: "creditorName": "Información para PSU"

6.3.2.2 Examples

Example request for SCA by redirection

 $\begin{array}{l} {\tt POST} \ \underline{{\tt https://www.hub.com/aspsp-name/v1.1/payments/sepa-credit-transfers} \end{array}$

Content-Encoding: gzip

Content-Type: application/json

X-Request-ID: 10391c7e-ad88-49ec-a2ad-00aacb1f6541



```
Authorization: Bearer 2YotnFZFEjr1zCsicMWpAA
PSU-IP-Address: 192.168.8.16
PSU-IP-Port: 443
PSU-Accept: application/json
PSU-Accept-Charset: utf-8
PSU-Accept-Encoding: gzip
PSU-Accept-Language: es-ES
PSU-User-Agent: Mozilla/5.0
                              (Windows NT 10.0; WOW64; rv:54.0)
Gecko/20100101 Firefox/54.0
PSU-Http-Method: POST
PSU-Device-ID: f8b3feda-6fe3-11e8-adc0-fa7ae01bbebc
PSU-GEO-Location: GEO:12.526347;54.649862
TPP-Redirect-Preferred: true
TPP-Redirect-URI: https://www.tpp.com/cb
TPP-Nok-Redirect-URI: https://www.tpp.com/cb/nok
Date: Sun, 26 Sep 2017 15:02:37 GMT
      "instructedAmount": {
            "currency": "EUR",
            "amount": "153.50"
      },
      "debtorAccount": {
            "iban": "ES1111111111111111111"
      },
      "creditorAccount": {
            "iban": "ES222222222222222222"
      },
      "creditorName": "Nombre123",
      "remittanceInformationUnstructured": "Información adicional"
}
```

Example response in case of SCA by redirection with an implicitly created authorization sub-resource

```
HTTP/1.1 201 Created
```

<USO TPPs> 10/02/2025

Issue: 1.9.6



```
X-Request-ID: 10391c7e-ad88-49ec-a2ad-00aacb1f6541
ASPSP-SCA-Approach: REDIRECT
Date: Sun, 26 Sep 2017 15:02:43 GMT
Location: /v1.1/payments/sepa-credit-transfers/123-qwe-456
Content-Type: application/json
      "transactionStatus": "RCVD",
      "paymentId": "123-qwe-456",
      " links": {
            "scaRedirect": {
                  "href": "https://hub.example.es/authorize "
            },
            "self": {
                  "href":
                             "/v1.1/payments/sepa-credit-transfers/123-
            qwe-456",
            "state": {
                  "href":
                             "/v1.1/payments/sepa-credit-transfers/123-
            qwe-456/state"
            },
            "scaStatus": {
                  "href":
                             "/v1.1/payments/sepa-credit-transfers/123-
            qwe-456/authorisations/123auth456"
      }
}
```

Request example for decoupled SCA

```
\begin{tabular}{ll} POST & https://hub.example.es/asp-name/v1.1/payments/sepa-credit-transfers & transfers & tra
```

```
Content-Encoding: gzip
Content-Type: application/json
X-Request-ID: 10391c7e-ad88-49ec-a2ad-00aacb1f6541
Authorization: Bearer 2YotnFZFEjr1zCsicMWpAA
PSU-IP-Address: 192.168.8.16
```

<USO TPPs> 10/02/2025

Issue: 1.9.6 70



```
PSU-IP-Port: 443
PSU-Accept: application/json
PSU-Accept-Charset: utf-8
PSU-Accept-Encoding: gzip
PSU-Accept-Language: es-ES
PSU-User-Agent:
                Mozilla/5.0
                              (Windows NT 10.0; WOW64; rv:54.0)
Gecko/20100101 Firefox/54.0
PSU-Http-Method: POST
PSU-Device-ID: f8b3feda-6fe3-11e8-adc0-fa7ae01bbebc
PSU-GEO-Location: GEO:12.526347;54.649862
TPP-Redirect-Preferred: false
Date: Sun, 26 Sep 2017 15:02:37 GMT
      "instructedAmount": {
           "currency": "EUR",
           "amount": "153.50"
      },
      "debtorAccount": {
           "iban": "ES1111111111111111111"
      },
      "creditorAccount": {
           "iban": "ES222222222222222222"
      },
      "creditorName": "Nombre123",
      "remittanceInformationUnstructured": "Información adicional"
}
```

Example response in case of SCA by decoupled flow with implicitly created authorisation sub-resource

```
HTTP/1.1 201 Created

X-Request-ID: 10391c7e-ad88-49ec-a2ad-00aacb1f6541

ASPSP-SCA-Approach: DECOUPLED

Date: Sun, 26 Sep 2017 15:02:43 GMT

Location: /v1.1/payments/sepa-credit-transfers/123-qwe-456
```

<USO TPPs> 10/02/2025

Issue: 1.9.6 71



```
Content-Type: application/json
      "transactionStatus": "RCVD",
      "paymentId": "123-qwe-456",
      " links": {
            "self": {
                 "href": "/v1.1/payments/sepa-credit-transfers/123-
           awe-456"
            },
            "state": {
                  "href":
                            "/v1.1/payments/sepa-credit-transfers/123-
           qwe-456/state"
            "scaStatus": {
                           "/v1.1/payments/sepa-credit-transfers/123-
            qwe-456/authorisations/123auth456"
      },
      "psuMessage": "Please use your XXX Bank application to authorize
the payment"
}
```

6.3.3 Future payment start

Message sent by the TPP to the ASPSP to create a future payment start.

This functionality is similar to the Payment Initiation. The only difference that exists is in the messaging of the Start of payment request that supports an optional extra parameter "requestedExecutionDate" to indicate the future date on which the payment would be executed.

In this type of payment, after the execution of SCA, the payment is not executed, but the ASPSP leaves it scheduled to execute on the specified date.

6.3.3.1 Request

Endpoint

<USO TPPs> 10/02/2025

1ssue: 1.9.6 72



POST {provider}/{aspsp}/v1.1/payments/{payment-product}

Path

Field	Description	Туре	Manda t.	Format
provider	URL of the HUB where the service is released.	String	MA	Ex: hub.example.es
aspsp	Name of the ASPSP to which the request is to be made.	String	MA	Ex: aspsp-name
payment- product	Paid product to use. List of supported products: • sepa-credit-transfers • instant-sepa-credit-transfers • target-2-payments • cross-border-credit-transfers	String	MA	Ex: {provider}/{aspsp}/v1.1/payments/ sepa-credit- transfers/

Query parameters:

No additional parameters are specified for this request.

Header

The same as those defined in the section 6.3.2.1

Body

The content of the Body is the one defined in 8.20 SinglePayment and the following parameter must also be reported:

Field	Description	Туре	Mand at.	Format
requestedE xecutionDa te	The payment will be executed on the informed date.	String	OP	ISODate Ex: "requestedExecutionDate":
	Note : this field must be reported.			"2019-01-12"

f



The fields marked as mandatory (MA) and optional (OP) are supported by the ASPSP with this type of condition.

The fields marked as COND depend on each ASPSP.

Field	SCT	SCT INST	Target 2	Cross Border CT
endToEndIdentification*	NA	NA	NA	NA
instructionIdentification	COND	COND	COND	COND
debtorName	COND	COND	COND	COND
debtorAccount	MA	MA	MA	MA
debtorId	COND	COND	COND	COND
ultimateDebtor	COND	COND	COND	COND
instructedAmount	MA	MA	MA	MA
currencyOfTransfer	COND	COND	COND	COND
exchangeRateInformation	COND	COND	COND	COND
creditorAccount	MA	MA	MA	MA
creditorAgent	OP	OP	OP	OB/OP
creditorAgentName	COND	COND	COND	COND
CreditorName	MA	MA	MA	MA
creditorId	COND	COND	COND	COND
creditorAddress	OP	OP	OP	OP
creditorNameAndAddress	COND	COND	COND	COND
ultimateCreditor	COND	COND	COND	COND
purposeCode	COND	COND	COND	COND
chargeBearer	COND	COND	COND	COND
serviceLevel	COND	COND	COND	COND
remittanceInformationUns tructured	OP	OP	OP	OP
remittanceInformationUns tructuredArray	COND	COND	COND	COND



remittanceInformationStr uctured	COND	COND	COND	COND
remittanceInformationStr ucturedArray	COND	COND	COND	COND
requestedExecutionDate	MA	MA	MA	MA
requestedExecutionTime	n.a.	n.a.	n.a.	n.a.

^{*}NOTE: This field will be used by the ASPSP, optionally to be sent by you, to inform the TPP of the value of the endToEndIdentification that the ASPSP itself includes in this identifier in the transfer itself.

6.3.3.2 Response

HTTP Code

201 if the resource has been created

Header

The same as those defined in the section 6.3.2.1.1

Body

Field	Description	Туре	Manda t.	Format
transactionS tatus	Transaction state. Values defined in annexes in 9.4 Transaction states	String	MA	ISO 20022 Ex: "transactionStatus ": "RCVD"
paymentId	Resource identifier that refers to the initiation of payment.	String	MA	^.{1,36}\$ Ex: "paymentId": "1b3ab8e8-0fd5- 43d2-946e- d75958b172e7"
transactionF ees	Commissions associated with payment.	Amount	OP	Ex: "transactionFees": {}

f



PSD2 - APIs Implementation Guide v1.1 for TPPs

transactionF eeIndicator	If equal to "true", the transaction will incur a commission according to the ASPSP or as agreed between ASPSP and PSU. If equal to "false", the transaction will not imply any additional commission for the PSU.	Boolean	OP	Ex: "transactionFeeInd icator": true
scaMethods	This element is contained if SCA is required and if the PSU can choose between different authentication methods. If this data is contained, the link "startAuthorisationWithAuthenticationMethod Selection" will also be reported. These methods must be presented to the PSU. Note: Only if ASPSP supports SCA method selection	List <aut henticati onObject ></aut 	COND	Ex: "scaMethods": []
chosenScaM ethod	NOT SUPPORTED IN THIS VERSION. ONLY EMBEDDED	Authenti cationOb ject	COND	
_links	List of hyperlinks to be recognized by the TPP. Supported types in this response: • scaRedirect: in case of SCA by redirection. Link where the PSU browser must be	Links	MA	Ex: "_links": {}



redirected by the TPP.	
startAuthorisation:	
in case an explicit	
start of transaction	
authorization is	
required (no SCA	
method selection)	
startAuthorisation	
WithAuthentication	
MethodSelection:	
link to the	
authorisation end-	
point where the	
authorisation sub-	
resource has to be	
generated while	
selecting the SCA	
method. This link is	
contained under	
the same	
conditions as the	
"scaMethods" field	
self: link to the	
resource created	
by this request.	
state: link to	
retrieve the state	
of the transaction.	
 scaStatus: link to 	
consult the SCA	
state	
corresponding to	
the authorisation	
sub-resource. This	
link is only	
contained if an	
authorization sub-	
resource has been	
created.	



psuMessage	Text to show to the PSU.	String	OP	^.{1,500} \$ Ex: "psuMessage": "Información para PSU"
tppMessages	Message to the TPP	List <tpp Message ></tpp 	OP	Ex: "tppMessages": []

6.3.3.3 Examples

Example request for SCA by redirection

POST https://hub.example.es/aspsp-name/v1.1/payments/sepa-credit-transfers

```
Content-Encoding: gzip
Content-Type: application/json
X-Request-ID: 10391c7e-ad88-49ec-a2ad-00aacb1f6541
Authorization: Bearer 2YotnFZFEjr1zCsicMWpAA
PSU-IP-Address: 192.168.8.16
PSU-IP-Port: 443
PSU-Accept: application/json
PSU-Accept-Charset: utf-8
PSU-Accept-Encoding: gzip
PSU-Accept-Language: es-ES
PSU-User-Agent: Mozilla/5.0
                               (Windows NT 10.0; WOW64; rv:54.0)
Gecko/20100101 Firefox/54.0
PSU-Http-Method: POST
PSU-Device-ID: f8b3feda-6fe3-11e8-adc0-fa7ae01bbebc
PSU-GEO-Location: GEO:12.526347;54.649862
TPP-Redirect-Preferred: true
TPP-Redirect-URI: https://tpp.example.es/cb
TPP-Nok-Redirect-URI: https://tpp.example.es/cb/nok
Date: Sun, 26 Sep 2017 15:02:37 GMT
{
      "instructedAmount": {
            "currency": "EUR",
```

<USO TPPs> 10/02/2025

Issue: 1.9.6 78



6.3.4 Bulk payment start

Message sent by the TPP to the ASPSP via the Hub to create a bulk payment initiation.

6.3.4.1 Request

Endpoint

POST {provider}/{aspsp}/v1.1/bulk-payments/{payment-product}

Path

Field	Description	Туре	Mandat.	Format
provider	URL of the HUB where the service is released.	String	MA	Ex: hub.example.es
aspsp	Name of the ASPSP to which the request is to be made.	String	MA	Ex: aspsp-name
payment- product	Paid product to use. List of supported products: • sepa-credit-transfers • instant-sepa-credit-transfers	String	MA	Ex: {provider}/{aspsp- name}/v1.1/bulk- payments/sepa- credit-transfers/



target-2-payments	
cross-border-credit- transfers	

Query parameters:

No additional parameters are specified for this request.

Header

The same as those defined in the section 6.3.2.1

Body

Field	Description	Туре	Mand at.	Format
batchBook ingPreferr ed	If this element is true, the PSU prefers only one entry. If this element is equal to false, the PSU prefers individual annotations of all contained individual transactions. The ASPSP will follow this preference according to the contract with the PSU.	Boolean	OP	Ex: "batchBookingPreferre d":true
debtorAcc ount	Issuer's account.	Account Referen ce	MA	Ex: "debtorAccount": {"iban":"ES11111111 1111111111111"}
requested Execution Date	If contained, the payments contained in the batch will be executed on the date specified. This field could not be used together with the requestedExecutionTi me field	String	OP	ISODate Ex: "requestedExecutionD ate": "2018-05-17"

<USO TPPs> 10/02/2025

Issue: 1.9.6



PSD2 - APIs Implementation Guide v1.1 for TPPs

requested Execution Time	If contained, the payments contained in the batch will be executed on the date/time specified. This field could not be used together with the requestedExecutionTi me field	String	OP	ISODateTime
payments	This element is an array of payment starts in JSON notation for the supported payment products. Excluding the data: debtorAccount requestedExecutio nDate requestedExecutio nTime	Array <s inglePay ment></s 	MA	Ex: "payments": []

The fields marked as mandatory (MA) and optional (OP) are supported by the ASPSP with this type of condition.

The fields marked as COND depend on each ASPSP.

Field	SCT	SCT INST	Target 2	Cross Border CT
endToEndIdentification	OP	ОР	OP	ОР
instructionIdentification	COND	COND	COND	COND
debtorName	COND	COND	COND	COND
debtorAccount	MA	MA	MA	MA
debtorId	COND	COND	COND	COND
ultimateDebtor	COND	COND	COND	COND
instructedAmount	MA	MA	MA	MA
currencyOfTransfer	COND	COND	COND	COND



PSD2 - APIs Implementation Guide v1.1 for TPPs

exchangeRateInformation	COND	COND	COND	COND
creditorAccount	MA	MA	MA	MA
creditorAgent	OP	OP	OP	MA/OP
creditorAgentName	COND	COND	COND	COND
CreditorName	MA	MA	MA	MA
creditorId	COND	COND	COND	COND
creditorAddress	OP	OP	OP	OP
creditorNameAndAddress	COND	COND	COND	COND
ultimateCreditor	COND	COND	COND	COND
purposeCode	COND	COND	COND	COND
chargeBearer	COND	COND	COND	COND
serviceLevel	COND	COND	COND	COND
remittanceInformationUns tructured	OP	OP	OP	OP
remittanceInformationUns tructuredArray	COND	COND	COND	COND
remittanceInformationStr uctured	COND	COND	COND	COND
remittanceInformationStr ucturedArray	COND	COND	COND	COND
requestedExecutionDate	OP	OP	OP	OP
requestedExecutionTime	OP	OP	OP	OP

6.3.4.2 Response

HTTP Code

201 if the resource has been created

Header

The same as those defined in the section 6.3.2.1.1

Body

f



PSD2 - APIs Implementation Guide v1.1 for TPPs

Field	Description	Туре	Manda t.	Format
transactionS tatus	Transaction state. Values defined in annexes in 9.4 Transaction states	String	МА	ISO 20022 Ex: "transactionStatus ": "RCVD"
paymentId	Resource identifier that refers to the initiation of payment.	String	МА	^.{1,36}\$ Ex: "paymentId": "1b3ab8e8-0fd5- 43d2-946e- d75958b172e7"
transactionF ees	Commissions associated with payment.	Amount	OP	Ex: "transactionFees": {}
transactionF eeIndicator	If equal to "true", the transaction will incur a commission according to the ASPSP or as agreed between ASPSP and PSU. If equal to "false", the transaction will not imply any additional commission for the	Boolean	OP	Ex: "transactionFeeInd icator": true
scaMethods	PSU. This element is contained if SCA is required and if the PSU can choose between different authentication methods. If this data is contained, the link "startAuthorisationWithAuthenticationMethod Selection" will also be reported. These methods must be presented to the PSU.	List <aut henticati onObject ></aut 	COND	Ex: "scaMethods": []



PSD2 - APIs Implementation Guide v1.1 for TPPs

	Note: Only if ASPSP supports SCA method selection			
chosenScaM ethod	NOT SUPPORTED IN THIS VERSION. ONLY EMBEDDED	Authenti cationOb ject	COND	
_links	List of hyperlinks to be recognized by the TPP. Supported types in this response: • scaRedirect: in case of SCA by redirection. Link where the PSU browser must be redirected by the TPP. • startAuthorisation: in case an explicit start of transaction authorization is required (no SCA method selection) • startAuthorisation WithAuthentication MethodSelection: link to the authorisation endpoint where the authorisation subresource has to be generated while selecting the SCA method. This link is contained under the same conditions as the "scaMethods" field • self: link to the resource created by this request.	Links	MA	Ex: "_links": {}



	 state: link to retrieve the state of the transaction. scaStatus: link to consult the SCA state corresponding to the authorisation sub-resource. This link is only contained if an authorization sub-resource has been created. 			
psuMessage	Text to show to the PSU.	String	OP	^.{1,500} \$ Ex: "psuMessage": "Información para PSU"
tppMessages	Message to the TPP	List <tpp Message ></tpp 	OP	Ex: "tppMessages": []

6.3.4.3 Examples

Example request for SCA by redirection

 ${\tt POST \ \underline{https://hub.example.es/aspsp-name/v1.1/bulk-payments/sepa-credit-transfers}$

```
Content-Encoding: gzip

Content-Type: application/json

X-Request-ID: 10391c7e-ad88-49ec-a2ad-00aacb1f6541

Authorization: Bearer 2YotnFZFEjr1zCsicMWpAA

PSU-IP-Address: 192.168.8.16

TPP-Redirect-Preferred: true

TPP-Redirect-URI: https://tpp.example.es/cb

TPP-Nok-Redirect-URI: https://tpp.example.es/cb/nok

Date: Sun, 26 Sep 2017 15:02:37 GMT

{
```

<USO TPPs> 10/02/2025

Issue: 1.9.6



```
"batchBookingPreferred": true,
     "debtorAccount": {
           "iban": "ES11111111111111111111"
     },
     "requestedExecutionDate": "2018-12-21",
     "payments":
     [
     {
           "instructedAmount": {
                "currency": "EUR",
"amount": "153.50"
           },
           "creditorAccount": {
                 "iban": "ES222222222222222222"
           },
           "creditorName": "Nombre123",
           "remittanceInformationUnstructured": "Información adicional"
     } ,
     {
           "instructedAmount": {
                 "currency": "EUR",
                "amount": "20.30"
           },
           "creditorAccount": {
                 },
           "creditorName": "Nombre123",
           "remittanceInformationUnstructured":"Información adicional"
     }
     ]
}
```



Example response in case of SCA by redirection with an implicitly created authorization sub-resource

```
HTTP/1.1 201 Created
X-Request-ID: 10391c7e-ad88-49ec-a2ad-00aacb1f6541
ASPSP-SCA-Approach: REDIRECT
Date: Sun, 26 Sep 2017 15:02:43 GMT
Location: /v1.1/bulk-payments/sepa-credit-transfers/123-qwe-456
Content-Type: application/json
      "transactionStatus": "RCVD",
      "paymentId": "123-qwe-456",
      " links": {
            "scaRedirect": {
                  "href": "https://hub.example.es/authorize "
            },
            "self": {
                  "href":
                                      "/v1.1/bulk-payments/sepa-credit-
            transfers/123-qwe-456",
            },
            "state": {
                  "href":
                                       "/v1.1/bulk-payments/sepa-credit-
            transfers/123-qwe-456/state"
            "scaStatus": {
                                       "/v1.1/bulk-payments/sepa-credit-
            transfers/123-qwe-456/authorisations/123auth456"
            }
      }
}
```

Example request for decoupled SCA and implicit authorization start

 ${\tt POST} \ \underline{{\tt https://hub.example.es/asp-name/v1.1/bulk-payments/sepa-credit-transfers}$

```
Content-Encoding: gzip
Content-Type: application/json
```

<USO TPPs> 10/02/2025

Issue: 1.9.6



```
X-Request-ID: 10391c7e-ad88-49ec-a2ad-00aacb1f6541
Authorization: Bearer 2YotnFZFEjr1zCsicMWpAA
PSU-IP-Address: 192.168.8.16
TPP-Redirect-Preferred: false
Date: Sun, 26 Sep 2017 15:02:37 GMT
     "batchBookingPreferred": true,
     "debtorAccount": {
           "iban": "ES1111111111111111111"
     },
     "requestedExecutionDate": "2018-12-21",
     "payments":
     [
           "instructedAmount": {
                 "currency": "EUR",
"amount": "153.50"
           },
           "creditorAccount": {
                 "iban": "ES222222222222222222"
           },
           "creditorName": "Nombre123",
           "remittanceInformationUnstructured": "Información adicional"
     },
           "instructedAmount": {
                 "currency": "EUR",
                 "amount": "20.30"
           },
           "creditorAccount": {
                 },
           "creditorName": "Nombre123",
```



```
"remittanceInformationUnstructured":"Información adicional"
}
]
```

Example response in case of SCA by decoupled flow with implicitly created authorisation sub-resource

```
HTTP/1.1 201 Created
X-Request-ID: 10391c7e-ad88-49ec-a2ad-00aacb1f6541
ASPSP-SCA-Approach: DECOUPLED
Date: Sun, 26 Sep 2017 15:02:43 GMT
Location: /v1.1/bulk-payments/sepa-credit-transfers/123-qwe-456
Content-Type: application/json
      "transactionStatus": "RCVD",
      "paymentId": "123-qwe-456",
      " links": {
            "self": {
                  "href":
                                      "/v1.1/bulk-payments/sepa-credit-
            transfers/123-qwe-456"
            "state": {
                  "href":
                                      "/v1.1/bulk-payments/sepa-credit-
            transfers/123-qwe-456/state"
            },
            "scaStatus": {
                  "href":
                                      "/v1.1/bulk-payments/sepa-credit-
            transfers/123-qwe-456/authorisations/123auth456"
      },
      "psuMessage": "Please use your XXX Bank application to authorize
the payment"
}
```

<USO TPPs> 10/02/2025

Issue: 1.9.6



6.3.5 Initiation of standing orders for recurring/periodic payments

Message sent by the TPP to the ASPSP to create a recurring / periodic payment start.

The recurring payment initiation functionality is covered by the Berlin Group specification as the initiation of a specific standing order.

A TPP can send a recurring payment start where the start date, frequency and, conditionally, end date are provided.

Once authorized by the PSU, the payment will be executed by the ASPSP, if possible, following the "standing order" as it was sent by the TPP. No further action is required from the TPP.

In this context, this payment is considered a periodic payment to differentiate the payment from other types of recurring payments where third parties are initiating the same amount of money.

Note: for standing orders of payment initiations, the ASPSP will always ask for SCA with Dynamic linking. No exemptions are allowed.

Reglas campo dayOfExecution

- Daily payments: the "dayOfExecution" field is not necessary. The first payment is the "startDate" and, from there, the payment is made every day
- Weekly payments: if "dayOfExecution" is required, the possible values are from 01 = Monday to 07 = Sunday. If "dayOfExecution" is not required, "startDate" is taken as the day of the week the payment is made. (If "startDate" is Thursday, the payment would be made every Thursday)
- **Bi-weekly payments**: same rule applies as weekly payments.
- **Monthly payments or higher:** possible values range from 01 to 31. Using 31 as the last day of the month

6.3.5.1 Request

Endpoint

POST {provider}/{aspsp}/v1.1/periodic-payments/{payment-product}

<USO TPPs>

Path

Field	t	Description	Туре	Mandat.	Format

10/02/2025

Issue: 1.9.6 90



PSD2 - APIs Implementation Guide v1.1 for TPPs

provider	URL of the HUB where the service is released.	String	MA	Ex: hub.example.es
aspsp	Name of the ASPSP to which the request is to be made.	String	MA	Ex: aspsp-name
payment- product	Paid product to use. List of supported products: • sepa-credit-transfers • instant-sepa-credit-transfers • target-2-payments • cross-border-credit-transfers	String	MA	Ex: {provider}/{aspsp- name)/v1.1/periodic- payments/sepa- credit-transfers/

Query parameters:

No additional parameters are specified for this request.

Header

The same as those defined in the section 6.3.2.1

Body

The content of the Body is defined in 8.20 SinglePayment plus those defined below:

Field	Description	Туре	Mand at.	Format
startDate	The first applicable day of execution from this date is the first payment	String	МА	xEx: "startDate":"2018-12- 20"
execution Rule	Supported values: following preceding	String	OP	Ex: "executionRule":"follo wing"

f



	Defines the behavior when recurring payment dates fall on weekends or holidays. Payment is then executed on the preceding or following working day.			
	The ASPSP may reject the request due to the communicated value if the Online Banking rules do not support this execution rule.			
endDate	The last applicable day	String	OP	ISODate
	of execution. If not given, it is an endless standing order.			Ex: "endDate":"2019- 01-20"
frequency	The frequency of the recurring payment	String	MA	EventFrequency7Co de de ISO 20022
	resulting from this standing order.			Ex: "frequency": "Monthly"
	Allowed values:			,
	 Daily Weekly EveryTwoWeeks Monthly EveryTwoMonths Quarterly Semi Annual Annual 			
dayOfExec	"31" is last.	String	COND	\d{1,2}
ution	Following the regular expression \d{1,2}			Ex: "dayOfExecution": "01"
	The date refers to the ASPSP time zone.			
	Only if supported in ASPSP Online			
	Banking.			



The fields marked as mandatory (MA) and optional (OP) are supported by the ASPSP with this type of condition.

The fields marked as COND depend on each ASPSP.

Field	SCT	SCT INST	Target 2	Cross Border CT
endToEndIdentification*	NA	NA	NA	NA
instructionIdentification	COND	COND	COND	COND
debtorName	COND	COND	COND	COND
debtorAccount	MA	MA	MA	MA
debtorId	COND	COND	COND	COND
ultimateDebtor	COND	COND	COND	COND
instructedAmount	MA	MA	MA	MA
currencyOfTransfer	COND	COND	COND	COND
exchangeRateInformation	COND	COND	COND	COND
creditorAccount	MA	MA	MA	MA
creditorAgent	OP	OP	OP	MA/OP
creditorAgentName	COND	COND	COND	COND
CreditorName	MA	MA	MA	MA
creditorId	COND	COND	COND	COND
creditorAddress	OP	OP	OP	OP
creditorNameAndAddress	COND	COND	COND	COND
ultimateCreditor	COND	COND	COND	COND
purposeCode	COND	COND	COND	COND
chargeBearer	COND	COND	COND	COND
serviceLevel	COND	COND	COND	COND
remittanceInformationUns tructured	ОР	ОР	OP	ОР
remittanceInformationUns tructuredArray	COND	COND	COND	COND



remittanceInformationStr uctured	COND	COND	COND	COND
remittanceInformationStr ucturedArray	COND	COND	COND	COND
requestedExecutionDate	n.a.	n.a.	n.a.	n.a.
requestedExecutionTime	n.a.	n.a.	n.a.	n.a.

^{*}NOTE: If you want to send the endToEndId field, you must report it in the body remittanceInformationUnstructured field. The best practices guide provides how to send the endToEndId field within that field.

6.3.5.2 Response

HTTP Code

201 if the resource has been created

Header

The same as those defined in the section 6.3.2.1.1

Body

The same as those defined in the section 6.3.2.1.1

6.3.5.3 Examples

Example request for SCA by redirection

POST https://hub.example.es/{aspsp-name}/v1.1/periodic-payments/sepacredit-transfers

Content-Encoding: gzip

Content-Type: application/json

X-Request-ID: 10391c7e-ad88-49ec-a2ad-00aacb1f6541

Authorization: Bearer 2YotnFZFEjr1zCsicMWpAA

PSU-IP-Address: 192.168.8.16
TPP-Redirect-Preferred: true

TPP-Redirect-URI: https://tpp.example.es/cb

TPP-Nok-Redirect-URI: https://tpp.example.es/cb/nok

Date: Sun, 26 Sep 2017 15:02:37 GMT

f



6.3.6 Get payment state

This message is sent by the TPP to the HUB to request information on the state of the payment initiation requested by the TPP.

6.3.6.1 Request

Endpoint

GET {provider}/{aspsp}/v1.1/{payment-service}/{payment-product}/{paymentId}/state

Path

Field	Description	Туре	Manda t.	Format
provider	URL of the HUB where the service is released.	String	MA	Ex: www.hub.com

<USO TPPs> 10/02/2025

Issue: 1.9.6 95



PSD2 - APIs Implementation Guide v1.1 for TPPs

aspsp	Name of the ASPSP to which the request is to be made.	String	MA	Ex: aspsp- name
payment-service	Possible values are: payments bulk-payments periodic-payments	String	МА	Ex: {provider} / {aspsp} /v1.1/paymen ts
payment-product	Paid product to use. List of supported products: • sepa-credit-transfers • instant-sepa-credit-transfers • target-2-payments • cross-border-credit-transfers	String	MA	Ex: {provider}/{a spsp}/v1.1/pa yments/sepa- credit- transfers/
paymentId	Resource identifier that refers to the initiation of payment. Previously sent in response to a payment initiation message from the TPP to the HUB.	String	MA	^.{1,36}\$ Ex: 1234- qwer-5678

Query parameters:

No additional fields are specified.

Header

Field	Description	Туре	Manda t.	Format
X-Request-ID	Unique identifier of the request assigned by the TPP.	String	MA	OUID ^[0-9a-fA-F]{8}-[0-9a-fA-F]{4}-[0-9a-fA-F]{4}-[0-9a-fA-F]{4}-[0-9a-fA-F]{4}-[0-9a-fA-F]{12}\$ Ex:

10/02/2025

Issue: 1.9.6 96



				X-Request-ID: 1b3ab8e8-0fd5- 43d2-946e- d75958b172e7
Authorization	Bearer Token. Obtained in a previous authentication on OAuth2.	String	MA	Ex: Authorization: Bearer 2YotnFZFEjr1zCsicM WpAA
Accept	Supported format of the response. Supported values: • application/json	String	OP	^.{1,50}\$ Ex: Accept: application/json

Body

No additional data is specified.

6.3.6.2 Response

Header

Field	Description	Туре	Manda t.	Format
X-Request- ID	Unique identifier of the request assigned by the TPP.	String	MA	\(\(\text{O-9a-fA-F} \) \{ 8 \} \- \[\(\text{O-9a-fA-F} \] \{ 4 \} \- \[\(\text{O-9a-fA-F} \] \{ 4 \} \- \[\(\text{O-9a-fA-F} \] \{ 4 \} \- \[\(\text{O-9a-fA-F} \] \{ 12 \} \\$ \\ \(\text{Ex:} \) \(\text{X-Request-ID: 1b3ab8e8-0fd5-43d2-946e-d75958b172e7} \)

Body

Field	Description	Туре	Manda t.	Format
transactionS tatus	State of the payment transaction.	String	MA	ISO20022

f



PSD2 - APIs Implementation Guide v1.1 for TPPs

	Defined values in 9.4 Transaction states			Ex: "transactionStatu s": "ACCP"
fundsAvailab le	This data is contained if supported by the ASPSP, if a confirmation of funds has been made and if the "transactionStatus" is any of the following: • ATCT • ACWC • ACCP	Boolean	COND	Ex: "fundsAvailable": true
psuName	Name of the connected PSU. In case of corporate accounts, this could be the person acting on behalf of the company.	String	ОР	^.{1,140}\$ Ej: "psuName": "Heike Mustermann"
ownerNames	List of account owner names.	List <ac countO wner></ac 	ОР	Ej: "ownerNames":[]
psuMessage	Text to show to the PSU.	String	OP	^.{1,500} \$ Ex: "psuMessage": "Información para PSU"
tppMessages	Message to the TPP	List <tp pMessa ge></tp 	ОР	Ex: "tppMessages": []

6.3.6.3 Examples

Example of request

 $\begin{tabular}{ll} {\tt GET} & $\underline{\tt https://www.hub.com/aspsp-name/v1.1/payments/sepa-credit-transfer/123asdf456/state} \\ \end{tabular}$

Accept: application/json

X-Request-ID: 96201400-6ff9-11e8-adc0-fa7ae01bbebc

Authorization: Bearer 2YotnFZFEjr1zCsicMWpAA

<USO TPPs> 10/02/2025

Issue: 1.9.6



```
PSU-IP-Address: 192.168.8.16

PSU-IP-Port: 443

PSU-Accept: application/json

PSU-Accept-Charset: utf-8

PSU-Accept-Encoding: gzip

PSU-Accept-Language: es-ES

PSU-User-Agent: Mozilla/5.0 (Windows NT 10.0; WOW64; rv:54.0)

Gecko/20100101 Firefox/54.0

PSU-Http-Method: GET

PSU-Device-ID: f8b3feda-6fe3-11e8-adc0-fa7ae01bbebc

PSU-GEO-Location: GEO:12.526347;54.649862

Date: Sun, 26 Sep 2017 15:02:48 GMT
```

Example response

```
HTTP/1.1 200 Ok
X-Request-ID: 96201400-6ff9-11e8-adc0-fa7ae01bbebc
Date: Sun, 26 Sep 2017 15:02:50 GMT
Content-Type: application/json
{
    "transactionStatus": "ACCP",
    "fundsAvailable": true
}
```

6.3.7 Retrieve payment initiation information

This message is sent by the TPP through the HUB to the ASPSP to obtain the information of a payment initiation.

6.3.7.1 Request

Endpoint

GET {provider}/{aspsp}/v1.1/{payment-service}/{payment-product}/{paymentId}

Path

f

<USO TPPs> 10/02/2025



PSD2 - APIs Implementation Guide v1.1 for TPPs

Field	Description	Туре	Manda t.	Format
provider	URL of the HUB where the service is released.	String	МА	Ex: www.hub.com
aspsp	Name of the ASPSP to which the request is to be made.	String	MA	Ex: aspsp- name
payment-service	Possible values are: payments bulk-payments periodic-payments	String	МА	Ex: {provider} / {aspsp} /v1.1/paymen ts
payment-product	Paid product to use. List of supported products: sepa-credit-transfers instant-sepa-credit-transfers target-2-payments cross-border-credit-transfers	String	MA	Ex: {provider}/{a spsp}/v1.1/pa yments/sepa- credit- transfers/
paymentId	Resource identifier that refers to the initiation of payment. Previously sent in response to a payment initiation message from the TPP to the HUB.	String	MA	^.{1,36}\$ Ex: 1234- qwer-5678

Query parameters:

No additional fields are specified.

Header

The same as those defined in the section 6.3.6.1

Body

No additional fields are specified.

f

<USO TPPs> 10/02/2025



6.3.7.2 Response

Header

The same as those defined in the section 6.3.6.2

Body

The fields to be returned are those of the original payment initiation request:

- 6.3.2Payment start
- 6.3.3Future payment start
- 6.3.4 Bulk payment start
- 6.3.5 Initiation of standing orders for recurring/periodic payments

Plus the following

Note 1: the debtorName must be included even if it was not sent by the TPP. In this way the ASPSP will be able to return the name of the PSU to the PISP due to regulatory needs.

Note 2: according to item 40 of [EBA-OP2], the payment resource must contain the debtorAccount after the payment has been correctly initiated, even if it has not been sent by the TPP.

Field	Description	Туре	Mand at.	Format
transactio nStatus	Transaction state. Values defined in annexes. Short Code.	String	MA	ISO 20022 Ex: "transactionStatus": "ACCP"
debtorNa me	Name of the PSU. In case it is not provided by the TPP, the ASPSP may return it for regulatory needs.	String	OP	^.{1, 70}\$ Ex: "debtorName": "Paul Simpson"
psuMessa ge	Text sent to the TPP through the HUB to be displayed to the PSU.	String	OP	^.{1,500} \$ Ex: "psuMessage": "Información para PSU"

10/02/2025

Issue: 1.9.6

<USO TPPs>



ppMessag Message sent thro	for the TPP List <tp ugh the HUB. pMessa ge></tp 	OP	Ex: "tppMessage": []	
----------------------------	--	----	----------------------	--

6.3.7.3 Examples

Example of request

```
https://www.hub.com/aspsp-name/v1.1/payments/sepa-credit-
transfers/123-asdf-456
Accept: application/json
X-Request-ID: 96201400-6ff9-11e8-adc0-fa7ae01bbebc
Authorization: Bearer 2YotnFZFEjr1zCsicMWpAA
PSU-IP-Address: 192.168.8.16
PSU-IP-Port: 443
PSU-Accept: application/json
PSU-Accept-Charset: utf-8
PSU-Accept-Encoding: gzip
PSU-Accept-Language: es-ES
PSU-User-Agent:
                Mozilla/5.0
                              (Windows NT 10.0; WOW64; rv:54.0)
Gecko/20100101 Firefox/54.0
PSU-Http-Method: GET
PSU-Device-ID: f8b3feda-6fe3-11e8-adc0-fa7ae01bbebc
PSU-GEO-Location: GEO:12.526347;54.649862
Date: Sun, 26 Sep 2017 15:02:48 GMT
```

Example response

```
HTTP/1.1 200 Ok
X-Request-ID: 96201400-6ff9-11e8-adc0-fa7ae01bbebc
Date: Sun, 26 Sep 2017 15:02:50 GMT
Content-Type: application/json
{
    "instructedAmount": {
        "currency": "EUR",
        "amount": "153.50"
```

<USO TPPs> 10/02/2025



6.3.8 Cancel start of payment

This request is sent by the TPP to the ASPSP through the Hub and allows to initiate the cancellation of a payment. Depending on the payment service, the payment product, and the ASPSP implementation, this request may be sufficient to cancel the payment or an authorization may be required.

6.3.8.1 Request

Endpoint

DELETE {provider}/{aspsp}/v1.1/{payment-service}/{payment-product}/{paymentId}

Path

Field	Description	Туре	Mand at.	Format
provider	URL of the ASPSP where the service is published.	String	MA	Ex: www.hub.com
aspsp	Name of the ASPSP to which the request is to be made.	String	MA	Ex: aspsp-name

<USO TPPs> 10/02/2025



PSD2 - APIs Implementation Guide v1.1 for TPPs

payment- service	Possible values are: payments bulk-payments periodic- payments	String	MA	Ex: {provider}/v1.1/payme nts
paymentId	Resource identifier that refers to the initiation of payment.	String	MA	^.{1,36}\$ Ex: 123-qwe-456
	Previously sent in response to a payment initiation message from the HUB to the ASPSP.			

Query parameters:

No additional fields are specified.

Header

Field	Description	Туре	Manda t.	Format
X-Request-ID	Unique identifier of the request assigned by the TPP.	String	MA	\(\text{\text{UUID}} \\ \[[0-9a-fA-F]\{8\}-[0-9a-fA-F]\{4\}-[0-9a-fA-F]\{4\}-[0-9a-fA-F]\{4\}-[0-9a-fA-F]\{12\}\\$ \\ \text{\text{Ex:}} \\ \text{X-Request-ID:} \\ \text{1b3ab8e8-0fd5-} \\ \text{43d2-946e-} \\ \text{d75958b172e7} \end{array}
Authorization	Bearer Token. Obtained in a previous authentication on OAuth2.	String	MA	Ex: Authorization: Bearer 2YotnFZFEjr1zCsicM WpAA

<USO TPPs> 10/02/2025



PSD2 - APIs Implementation Guide v1.1 for TPPs

TPP-Redirect- Preferred	If "true", the TPP has communicated to the HUB that it prefers SCA by redirection. If "false", the TPP has informed the HUB that it prefers not to be redirected to SCA and the procedure will be by decoupled flow. If the parameter is not used, the ASPSP will choose the SCA flow to apply depending on the SCA method chosen by the TPP / PSU. EMBEDDED NOT SUPPORTED IN THIS VERSION	Boolea n	OP	Ex: TPP-Redirect- Preferred: true
TPP-Redirect- URI	URI of the TPP where the transaction flow must be redirected after any of the SCA phases. It is recommended to always use this header field. In the future, this field could change to mandatory.	String	COND	^.{1,250}\$ Ex: TPP-Redirect- URI":"https://tpp.exa mple.es/cb"
TPP-Nok- Redirect-URI	If this URI is contained, the TPP is requesting to redirect the transaction flow to this address instead of the TPP-Redirect-URI in case of a negative result of the SCA method by redirection.	String	OP	^.{1,250}\$ Ex: TPP-Nok- Redirect- URI":"https://tpp.exa mple.es/cb/nok"

<USO TPPs> 10/02/2025



TPP-Explicit- Authorisation -Preferred	If equal to true, the TPP chooses to initiate the authorisation process separately, e.g. due to the need for authorisation of a set of operations simultaneously.	Boolea n	OP	Ex: TPP-Explicit- Authorisation- Preferred: false
	If false or the parameter is not used, there is no TPP preference. The TPP takes a direct authorisation of the transaction in the next step.			
	Note : ASPSP might not take it into account if it doesn't support it.			

Body

No additional data is specified.

6.3.8.2 Response

HTTP Code

204 if the DELETE command is sufficient to cancel the payment.

202 if the DELETE command is not sufficient and authorization from the PSU is required.

Header

The same as those defined in the section 6.3.6.2

Body

Field	Description	Туре	Mand at.	Format

f

<USO TPPs> 10/02/2025



PSD2 - APIs Implementation Guide v1.1 for TPPs

transactio nStatus	Transaction state. Values defined in annexes in Error! Reference source not found 9.4 Transaction states	String	MA	ISO 20022 Ex: "transactionStatus": "CANC"
scaMethod s	This element is contained if SCA is required and if the PSU can choose between different authentication methods. If this data is contained, the link	List <aut henticati onObjec t></aut 	COND	Ex: "scaMethods": []
	"startAuthorisationWithAuthenticationMethodSelection" will alsobe reported.			
	These methods must be presented to the PSU.			
	Note: Only if ASPSP supports SCA method selection			
chosenSca Method	NOT SUPPORTED IN THIS VERSION.	Authenti cationO bject	COND	
_links	List of hyperlinks to be recognized by the TPP. They depend on the decision that the ASPSP makes dynamically when evaluating the operation. Supported types in this response. • startAuthorisation: in case an explicit	Links	COND	Ex: "_links": {}
	start of transaction authorization is			



	required (no SCA method selection) startAuthorisation WithAuthentication MethodSelection: link to the authorisation endpoint where the authorisation subresource has to be generated while selecting the SCA method. This link is contained under the same conditions as the "scaMethods" field			
psuMessa ge	Text sent to the TPP through the HUB to be displayed to the PSU.	String	OP	^.{1,500} \$ Ex: "psuMessage": "Información para PSU"
tppMessag es	Message for the TPP sent through the HUB.	List <tp pMessa ge></tp 	ОР	Ex: "tppMessages": []

6.3.8.3 Examples

Example of request

X-Request-ID: 96201400-6ff9-11e8-adc0-fa7ae01bbebc

Authorization: Bearer 2YotnFZFEjr1zCsicMWpAA

PSU-IP-Address: 192.168.8.16

PSU-IP-Port: 443

PSU-Accept: application/json PSU-Accept-Charset: utf-8 PSU-Accept-Encoding: gzip

<USO TPPs> 10/02/2025



```
PSU-Accept-Language: es-ES

PSU-User-Agent: Mozilla/5.0 (Windows NT 10.0; WOW64; rv:54.0)
Gecko/20100101 Firefox/54.0

PSU-Http-Method: GET

PSU-Device-ID: f8b3feda-6fe3-11e8-adc0-fa7ae01bbebc

PSU-GEO-Location: GEO:12.526347;54.649862

TPP-Redirect-Preferred: true

TPP-Redirect-URI: https://www.tpp.com/cb

TPP-Nok-Redirect-URI: https://www.tpp.com/cb/nok

Ex: TPP-Explicit-Authorisation-Preferred: false

Content-Type: application/json

Date: Sun, 26 Sep 2017 15:02:48 GMT
```

Example response where an authorization of the cancellation by the PSU is not necessary

```
HTTP / 1.1 204 No content

X-Request-ID: 0ee25bf4-6ff1-11e8-adc0-fa7ae01bbebc

Date: Sun, 26 Sep 2017 15:02:47 GMT
```

Example answer where if an implicit authorization of the cancellation by the PSU is necessary

<USO TPPs> 10/02/2025



Example answer where if an implicit authorization of the cancellation by the PSU is necessary

```
HTTP / 1.1 202 Ok
X-Request-ID: 0ee25bf4-6ff1-11e8-adc0-fa7ae01bbebc
Date: Sun, 26 Sep 2017 15:02:47 GMT
      "transactionStatus": "ACTC",
      " links": {
            "self": {
                  "href":
                             "/v1.1/payments/sepa-credit-transfers/123-
            qwe-456"
            },
            "state": {
                  "href":
                             "/v1.1/payments/sepa-credit-transfers/123-
            qwe-456/state"
            "startAuthorisation": {
                             "/v1.1/payments/sepa-credit-transfers/123-
            qwe-456/cancellation-authorisations"
      }
}
```

<USO TPPs> 10/02/2025



6.3.9 Confirmation of Creditor Name and Payment

6.3.9.1 Request

Endpoint

PUT {provider}/v1.1/{payment-service}/{payment-product}/{paymentId}

Path

Field	Description	Туре	Manda t.	Format
provider	URL of the HUB where the service is released.	String	MA	Ex: www.hub.com
payment-service	Possible values are: payments bulk-payments periodic-payments	String	MA	Ex: {provider} / {aspsp} /v1.1/paymen ts
payment-product	Paid product to use. List of supported products: • sepa-credit-transfers • instant-sepa-credit-transfers • target-2-payments • cross-border-credit-transfers	String	MA	Ex: {provider}/{a spsp}/v1.1/pa yments/sepa- credit- transfers/
paymentId	Resource identifier that refers to the initiation of payment. Previously sent in response to a payment initiation message from the TPP to the HUB.	String	MA	^.{1,36}\$ Ex: 1234- qwer-5678

Query parameters:

No additional fields are specified.

Header

f

<USO TPPs> 10/02/2025



Field	Description	Туре	Manda t.	Format
X-Request-ID	Unique identifier of the request assigned by the TPP.	String	MA	\(\text{UUID} \\ \[\[[0-9a-fA-F]\{8\}-[0-9a-fA-F]\{4\}-[0-9a-fA-F]\{4\}-[0-9a-fA-F]\{4\}-[0-9a-fA-F]\{12\}\\$ \\ \[\] \\ \[\] \\ \[\] \\ \[\] \\ \\ \[\] \\ \\ \[\] \\ \\ \\ \\ \\ \\ \\ \\ \\ \\ \\ \\

Body

Field	Description	Туре	Manda t.	Format
creditorName	Creditor Name	Party De- scriptio n1	OP	

6.3.9.2 Response

HTTP Code

The HTTP response code equals 200.

Header

Field	Description	Туре	Manda t.	Format
X-Request-ID	Unique identifier of the request assigned by the TPP.	String	MA	^[0-9a-fA-F]{8}-[0- 9a-fA-F]{4}-[0-9a- fA-F]{4}-[0-9a-fA- F]{4}-[0-9a-fA- F]{12}\$

f

<USO TPPs> 10/02/2025



		Ex:
		X-Request-ID: 1b3ab8e8-0fd5- 43d2-946e- d75958b172e7

Response Body

Body

Field	Description	Туре	Manda t.	Format
transactionS tatus	State of the payment transaction. Defined values in 9.4 Transaction states	String	MA	ISO20022 Ex: "transactionStatus": "ACCP"
_links	List of hyperlinks to be recognized by the TPP. Supported types in this response: • scaRedirect: in case of SCA by redirection. Link where the PSU browser must be redirected by the TPP. • startAuthorisation: in case an explicit start of transaction authorization is required (no SCA method selection) • startAuthorisationWit hAuthenticationMethod Selection: link to the authorisation endpoint where the authorisation subresource has to be generated while selecting the SCA	Links	MA	Ex: "_links": {}



method. This link is contained under the same conditions as the "scaMethods" field self: link to the resource created by this request. state: link to retrieve the state of the transaction.	
scaStatus: link to consult the SCA state corresponding to the authorisation sub- resource. This link is only contained if an authorization sub- resource has been created.	

6.3.10 Multilevel SCA flow for payments

In case of SCA flow by redirection, the TPP may redirect the initiating PSU to the scaRedirect link to apply SCA.

In case of SCA flow by decoupling, the TPP will receive in the psuMessage field the message to be displayed to the PSU and directed to its banking app.

Additionally, the ASPSP will return a message in the psuMessage field to inform the PSU that the operation requires SCA by more users.

6.4 AIS: Service to establish consent of information about accounts

6.4.1 Characteristics of consent

6.4.1.1 Consent model

Sample	Description	
--------	-------------	--

<USO TPPs> 10/02/2025



consent	Request consent on specified accounts Create a consent, which the ASPSP must store, requesting access to the specified accounts and with the requested access.				
	If a consent already existed, said consent will expire and the new one will take effect when authorized by the USP.				
Detailed consent	The accounts for which consent is requested to access "balances" and / or "transactions", it is assumed that they will also have the access type "accounts".				
	Request consent on the list of available accounts				
	This functionality only serves to request consent to the list of available accounts of the PSU. It does not give consent for "accounts", "balances" and / or "transactions".				
	This request does not indicate the accounts to which access is sought. It is specified to be requested for "all available accounts" by indicating in the access the attribute "availableAccounts" or "availableAccountsWithBalance" with the value "allAccounts".				
sent sent)	It is a one-time consent to obtain the list of available accounts. It will not give the details of the accounts.				
Global consent (Global consent)	Request consent to access all accounts for all PSD2 AIS services				
Glot	Request access for all available PSU accounts on all PSD2 AIS services.				
	The accounts are not given by the TPP.				
	This request does not indicate the accounts to which access is sought. It is specified to be requested for "all PSD2 accounts" by indicating in the access the attribute "allPsd2" with the value "allAccounts".				
	The TPP, through the HUB, can retrieve such information managed between ASPSP and PSU by making a request to retrieve consent information.				
	. Request consent without indicating accounts				
Consen t offered by the bank (Bank	Request consent without indicating accounts Request consent for access to "accounts", "balances" and / or "transactions" without indicating the accounts. That is, the attributes "accounts", "balances" and "transactions" will be with				

<USO TPPs> 10/02/2025

Issue: 1.9.6

a blank array.



To select the accounts for which access is to be provided, access must be obtained bilaterally between ASPSP and PSU via the ASPSP interface in the OAuth redirect flow.

The ASPSP in the redirection process will show the PSU its accounts to choose which ones it wants to consent to the TPP.

The TPP, through the HUB, can retrieve such information managed between ASPSP and PSU by making a request to retrieve consent information.

6.4.1.2 Recurrence in access

Recurring consent

If a prior consent with recurring access already exists (recurringIndicator = true) and a new consent request with recurring access is sent, as soon as the new consent is accepted by the PSU, the previous consent will expire and the valid consent will be the new consent requested.

A consent with recurring access may have one or more accounts with different types of access ("accounts", "balances", "transactions").

Note: giving access to "balances" and / or "transactions" automatically grants access to "accounts" to said accounts

Non-recurring consent

A consent request for a non-recurring access (one-time use and recurringIndicator=false) will be treated as a new consent (new consentId) without affecting previous existing consent.

6.4.1.3 Return of the account holder's name

This specification is based on one of the consent models described in NextGenPSD2 XS2A Framework v1.3.8. In particular, the following model is used for this specification:

• The ASPSP will release the name of the account holder, in this case, the name of the connected PSU, without adopting the extension of the consent model defined in the standard.

10/02/2025

Issue: 1.9.6

<USO TPPs>



 In either case, the final decision to return the PSU name through the API will depend on whether you are currently returning through the ASPSP's online channels.

6.4.1.4 List of standing orders

Obtain the list of standing orders for a specific account. Information is returned as transactions using the "bookingStatus" entry state with the value "information".

6.4.1.5 List of trusted payees

This specification is based on one of the consent models described in NextGenPSD2 XS2A Framework - Extended IG Trusted Beneficiaries v1. In particular, the following model is used for this specification:

• The ASPSP will release the list of trusted payees without adopting the extension of the consent model defined in the standard.

Note: the global consent model covers this type of access.

6.4.1.6 Consent state information

The state of the consent resource changes during the process of establishing consent. The attribute defined for the consent state is defined as "consentStatus".

The only states supported in the initial phase for consentStatus are "received", "rejected" and "valid".

After successful authorization by a PSU, the consent resource could change its state during its life cycle. The following codes are supported during the consent lifecycle phase:

- "expired": consent has expired (for example, after 90 days)
- "revokedByPsu": consent has been revoked by the PSU
- "terminatedByTpp": the TPP has terminated consent

The TPP can retrieve this state on the GET request to retrieve consent state.

<USO TPPs> 10/02/2025



Note: the "expired" state also applies to single-use consent, once they have been used or have expired.

Note: the "terminatedByTpp" state also applies when a recurring consent has been terminated by the TPP by establishing a new recurring consent.

Additionally, the TPP can retrieve the SCA state for consent establishment with the corresponding SCA state GET request.

6.4.1.7 Multi-currency accounts

Multi-currency accounts in the setting up of consent

These types of accounts are addressed using the external account identifier in the sending of a consent on dedicated accounts, without specifying the currency. Requesting consent to retrieve account information for a multi-currency account implies obtaining it for all subaccounts.

Multi-currency accounts in the account list or account details

The information of the multi-currency accounts can be accessed from the list of accounts and the account details.

Multi-currency accounts in balance reading

The consequence for this case is that an array of balances of all sub-accounts is returned if a multi-currency account is addressed at aggregation level. The currency of the corresponding subaccount is implicitly provided as the currency of the balanceAmount on the balance.

Multi-currency accounts in transaction reading

The consequence for this case is that the transaction list will contain all the transactions of all the subaccounts if a multi-currency account is addressed at the aggregation level. In this case, the payment transactions contained in the report could have different currencies.

10/02/2025

Issue: 1.9.6

<USO TPPs>



6.4.2 Account information consent flows

6.4.2.1 SCA flow by redirection: implicit start of authorization process

The image below depicts Figure 7: SCA flow by redirection: implicit start of the authorisation processthe sequence of requests/responses and redirections that are necessary in the flow where strong authentication (SCA) by redirection is needed (SCA over OAuth2 is not applied).

The characteristics of this flow are:

- o TPP-Redirect-Preferred: true SCA TPP preference for redirection
- TPP-Explicit-Authorisation-Preferred: false TPP preference to initiate the authorisation process associated with consent implicitly
- \circ The PSU has only one SCA method

<USO TPPs> 10/02/2025



${\it PSD2-APIs\ Implementation\ Guide\ v1.1\ for\ TPPs}$

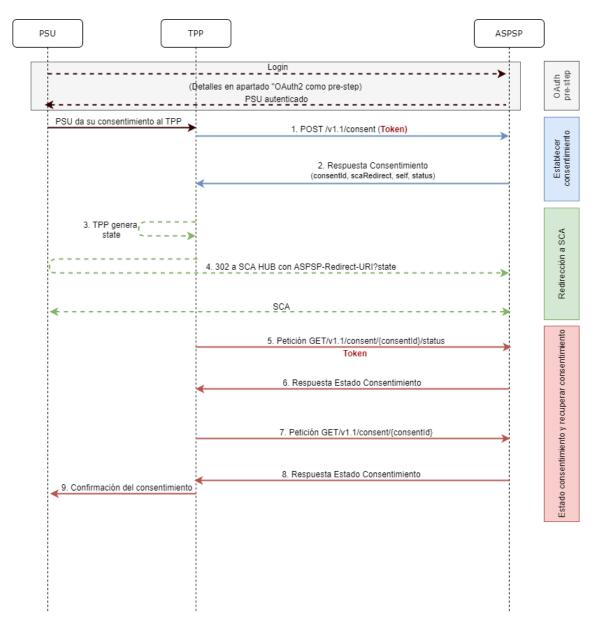


Figure 7: SCA flow by redirection: implicit start of the authorisation process

OAuth2 (pre-step)

The main purpose of this flow is to authenticate the PSU to get access to the services displayed by its ASPSP through the use of an access token obtained after the application of this protocol.

<USO TPPs> 10/02/2025



In order to simplify, the detail of this flow has been omitted from the Figure 4 Figure 7: SCA flow by redirection: implicit start of the authorisation process and can be found in the section 6.16.1 OAuth2 as a pre-step.VERIFY

Note: this step is optional. Only applies if no valid access token is available.

PSU gives its consent to the TPP

The PSU gives its consent to the TPP to access its accounts

1. Consent Request (TPP → ASPSP)

The TPP sends a POST request for consent of tokenised account information to the ASPSP. Among the data reported by the TPP are:

- **TPP data:** identifier, name, roles, NCA, certificate ...
- **Consent data:** list of IBANs and/or PANs and types of access to which the PSU has given its consent, recurrence, validity, frequency of daily access...
- **X-Request-ID:** identifier of the operation assigned by the TPP.
- Access token from the TPP
- TPP-Redirect-Preferred: true SCA flow preference by redirect
- TPP-Redirect-URI: Return URI of the TPP after redirection to SCA.
- **TPP-Explicit-Authorisation-Preferred:** false TPP preference to initiate authorisation implicitly (current flow)
- Other data

2. Response of Consent (ASPSP → TPP)

The ASPSP responds to the TPP indicating that Strong Authentication (SCA) is required by redirecting to the Hub's authentication endpoint, returning:

- consentStatus- State of the consent resource.
- **consentId**: identifier generated by the Hub that refers to the consent resource.

• _links

 scaRedirect: links to the Hub endpoint where after receiving the redirect from the TPP it redirects back to the scaRedirect of the ASPSP. This URL can add security parameters to allow session maintenance during redirection.

Ex: https://hub.example.com/auth

<USO TPPs> 10/02/2025



- self: link to the resource generated by the Hub for the request for consent received from the TPP.
- state: link of the Hub to which the TPP will be able to make a consent state query request.
- Other data

3. TPP generates state

The TPP, after receiving the response, generates a value for *state* (XSRF token) to be linked to the PSU browser session.

4. Redirect to scaRedirect (TPP → ASPSP)

The TPP redirects the PSU to the authentication endpoint by adding to it the field state as a query-param.

```
HTTP/1.1 302 Found
Location: https://hub.example.com/auth?state=qwerty
```

SCA entre PSU ←→ASPSP

During this redirection process, the ASPSP will be able to:

Show ASPSP-PSU interface for SCA

Note: if the consent request does not indicate the accounts for which consent is to be sought, the PSU will be shown its accounts during the SCA process to select which accounts and types of access, it wants to grant to the TPP.

5. State Consent Request (TPP → ASPSP)

The TPP will send a payment state request with *token* to the ASPSP to know the payment state.

6. Response State Consent (ASPSP → TPP)

The ASPSP updates the consent state and responds to the TPP.

7. Request to Retrieve Consent (TPP → ASPSP)

f

<USO TPPs> 10/02/2025



In case the consent request has travelled without indicating the accounts to be given access and the selection of these accounts has been made by the PSU in the ASPSP interface displayed during the redirect of the SCA flow, the TPP will make a request to retrieve information from the consent requested in order to know which accounts have been authorised by the PSU.

The TPP will send a request to the Hub to retrieve consent with the consent identifier provided by the Hub in the consent request response and with a valid access token.

The HUB will make a request to retrieve consent with the consent identifier provided by the ASPSP in the consent request response and with the access token to the ASPSP and, after obtaining a response from the ASPSP, it will send the consent to the TPP.

8. Response Retrieve Consent (ASPSP → TPP)

The ASPSP sends the consent it requested to the TPP along with the accounts and types of access granted to it.

6.4.2.2 SCA flow by redirection: implicit start of authorization process.

Similar to 6.3.1.2 SCA flow by redirection: implicit start of authorization

6.4.2.3 Decoupled SCA flow: implicit start of authorization process

Similar to 6.3.1.3 Decoupled SCA flow: implicit start of authorization process.

6.4.2.4 Multilevel SCA to establish consent

Similar to 6.3.1.4 Multilevel SCA flow for payments.

10/02/2025

Issue: 1.9.6

<USO TPPs>



6.4.3 Payment account information consent

With this service, a TPP, through the Hub, can inform a payment account information consent that is going to access the PSU. This request may or may not be for the specified accounts.

For this reason, the consent request has these variants:

- Establish consent of account information on specified accounts
- Establish consent of account information to obtain a list of all available accounts
- Establish account information consent without indicating accounts
- Establish account information consent to obtain access to all accounts for all PSD2 AIS access types: "accounts", "balances" and / or "transactions"

Note: each consent information will generate a new resource, that is, a new consentId.

6.4.3.1 Request

Endpoint

POST {provider}/{aspsp}/v1.1/consent

Path

Field	Description	Туре	Mandat.	Format
provider	URL of the HUB where the service is released.	String	MA	Ex: www.hub.com
aspsp	Name of the ASPSP to which the request is to be made.	String	MA	Ex: aspsp-name

Query parameters:

No additional fields are specified.

Header

Field	Description	Туре	+	Format
			.	

f

<USO TPPs> 10/02/2025



PSD2 - APIs Implementation Guide v1.1 for TPPs

X-Request- ID	Unique identifier of the operation assigned by the TPP.	String	MA	^[0-9a-fA-F]{8}-[0-9a-fA-F]{4}-[0-9a-fA-F]{4}-[0-9a-fA-F]{4}-[0-9a-fA-F]{12}\$ Ex: X-Request-ID:
Authorizatio n	Bearer Token. Obtained in a previous authentication on OAuth2.	String	MA	1b3ab8e8-0fd5-43d2- 946e-d75958b172e7 Ex: Authorization: Bearer 2YotnFZFEjr1zCsicMW pAA
PSU-IP- Address	IP address of the HTPP request between the PSU and the TPP.	String	MA	^[0-9]{1,3}.[0- 9]{1,3}.[0- 9]{1,3}.[0-9]{1,3}\$ Ex: PSU-IP-Address: 192.168.16.5
PSU-ID	Identifier that the PSU uses to identify itself in its ASPSP. It can be reported even if an OAuth token is being used and, in such a case, the ASPSP could check if the PSU-ID and the token match.	String	OP	Ex: PSU-ID: 12345678W
PSU-ID- Type	Type of the PSU-ID. Necessary in scenarios where the PSU has several PSU- IDs as access possibilities.	String	OP	Ex: PSU-ID-Type: NIF
PSU- Corporate- ID	Identifier of "company" in Online Channels.	String	OP	Ex: PSU-Corporate-ID: user@corporate.com



PSD2 - APIs Implementation Guide v1.1 for TPPs

PSU- Corporate- ID-Type	Type of the PSU- Corporate-ID required by the ASPSP to identify its content.	String	OP	Ex: PSU-Corporate-ID- Type: email
TPP- Redirect- Preferred	If "true", the TPP has communicated to the HUB that it prefers SCA by redirection.	Boole an	OP	Ex: TPP-Redirect- Preferred: true
	If "false", the TPP has informed the HUB that it prefers not to be redirected to SCA and the procedure will be by decoupled flow.			
	If the parameter is not used, the ASPSP will choose the SCA flow to apply depending on the SCA method chosen by the TPP / PSU.			
	EMBEDDED NOT SUPPORTED IN THIS VERSION			
TPP- Redirect- URI	URI of the TPP where the transaction flow must be redirected after any of the SCA phases.	String	COND	^.{1,250}\$ Ex: TPP-Redirect- URI":"https://tpp.exa mple.es/cb"
	It is recommended to always use this header field.			
	In the future, this field could change to mandatory.			



PSD2 - APIs Implementation Guide v1.1 for TPPs

TPP-Nok- Redirect- URI	If this URI is contained, the TPP is requesting to redirect the transaction flow to this address instead of the TPP-Redirect-URI in case of a negative result of the SCA method by redirection.	String	OP	^.{12,50}\$ Ex: TPP-Nok-Redirect-URI":"https://tpp.example.es/cb/nok"
TPP- Explicit- Authorisatio n-Preferred	If equal to true, the TPP chooses to initiate the authorisation process separately, e.g. due to the need for authorisation of a set of operations simultaneously. If it is false or the parameter is not used, there is no TPP preference. The TPP takes a direct authorisation of the transaction in the next step. Note: ASPSP might not take it into account if it doesn't support it.	Boole	OP	Ex: TPP-Explicit- Authorisation- Preferred: false
TPP-Brand- Logging- Information	This field could be used by the TPP to inform the ASPSP about the brand used by the TPP for the PSU. This information can be used to improve communication between the ASPSP and the PSU or the ASPSP and the TPP.	String	OP	^.{1,70}\$ Ex: TPP-Brand- Logging-Information: TPP Brand

<USO TPPs> 10/02/2025



PSD2 - APIs Implementation Guide v1.1 for TPPs

TPP- Rejection- NoFunds- Preferred	Note: This field will be ignored if it is reported by the TPP.	String	OP	
TPP- Notification- URI	URI for the Endpoint of the TPP-API to which the status of the payment initiation should be sent. Note: ASPSP might not take it into account if it doesn't support it.	String	OP	^.{1,250}\$ Ex: TPP-Notification- URI":"https://tpp.exa mple.es/notification"
TPP- Notification- Content- Preferred	The string has the form status=X1,, Xn where Xi is one of the constants SCA, PROCESS, LAST and where constants are not repeated. The usage of the constants supports the following semantics: SCA: A notification on every change of the scaStatus attribute for all related authorisation processes is preferred by the TPP.	Boole	OP	Ex: TPP-Notification-Content-Preferred: SCA
	every change of the scaStatus attribute for all related authorisation processes is preferred			



consentStatus or transactionStatus attributes is	
preferred by the TPP.	
LAST: Only a notification on the last consentStatus	
or transactionStatus as available in the XS2A	
interface is preferred by the TPP.	
Note : ASPSP might not take it into account if it doesn't support it.	

Body

Field	Description	Туре	Manda t.	Format
access	Requested accesses to services. Only the subattributes with tags "accounts", "balances" and "transactions" are accepted. Additionally, the ASPSP can support the "availableAccounts", "availableAccountsWith Balance" or "allPsd2" sub-attributes with value "allAccounts".	Account Access	MA	Ex: "access": {}
recurringIn dicator	 Possible values: true: recurring access to the account. false: single access. 	Boolean	MA	Ex: "recurringIndicator ": true

10/02/2025

Issue: 1.9.6

<USO TPPs>



PSD2 - APIs Implementation Guide v1.1 for TPPs

validUntil	Date until which the consent requests access. To create the consent with the maximum possible access time, the value: 9999-12-31 should be used When consent is recovered, the maximum possible date will be adjusted.	String	MA	ISODate Ex: "validUntil": "2018-05-17"
frequencyPe rDay	Indicates the frequency of access to the account per day. 1 for single use.	Integer	MA	Ex: "frequencyPerDay" : 4
combinedSe rviceIndicat or	The session support is specified by the access token. The value of this field will be ignored by the ASPSP.	Boolean	MA	Ex: "combinedServiceI ndicator": false

6.4.3.2 Response

HTTP Code

201 if the resource has been created

Header

Field	Description	Туре	Manda t.	Format
Location	Contains the hyperlink to the generated resource	String	MA	Max512Text Ex: Location: /v1.1/consents/[consentId]

f

<USO TPPs> 10/02/2025



PSD2 - APIs Implementation Guide v1.1 for TPPs

X-Request-	Unique identifier of	String	MA	UUID
ID	the operation assigned by the TPP.			^[0-9a-fA-F]{8}-[0- 9a-fA-F]{4}-[0-9a- fA-F]{4}-[0-9a-fA- F]{4}-[0-9a-fA- F]{12}\$ Ex: X-Request-ID: 1b3ab8e8-0fd5- 43d2-946e-
				d75958b172e7
ASPSP-SCA- Approach	Value returned if the SCA method has been set. Possible values:	String	COND	Ex: ASPSP-SCA- Approach: REDIRECT
	EMBEDDEDDECOUPLEDREDIRECT			
	The OAuth based SCA will be taken as REDIRECT.			
ASPSP- Notification- Support	true if the ASPSP supports resource status	Boolea n	COND	ASPSP-Notification- Support: true
	notification services.			
	false if the ASPSP supports resource status notification in general, but not for the current request.			
	Not used, if resource status notification services are generally not supported by the ASPSP.			
ASPSP- Notification- Content	The string has the form status=X1,, Xn	String	COND	ASPSP-Notification- Content: SCA



where Xi is one of the constants SCA,				
PROCESS, LAST and where constants are				
not repeated.				
The usage of the constants supports the				
following semantics:				
SCA: Notification on every change of the				
scaStatus attribute for all related				
authorisation processes is provided by the				
ASPSP for the related resource.				
PROCESS: Notification on all changes of				
consentStatus or transactionStatus attributes				
is provided by the ASPSP for the related				
resource.				
LAST: Notification on the last consentStatus				
or transactionStatus as available in the XS2A				
interface is provided by the ASPSP for the				
related resource.				
	constants SCA, PROCESS, LAST and where constants are not repeated. The usage of the constants supports the following semantics: SCA: Notification on every change of the scaStatus attribute for all related authorisation processes is provided by the ASPSP for the related resource. PROCESS: Notification on all changes of consentStatus or transactionStatus attributes is provided by the ASPSP for the related resource. LAST: Notification on the last consentStatus or transactionStatus as available in the XS2A interface is provided by the ASPSP for the	constants SCA, PROCESS, LAST and where constants are not repeated. The usage of the constants supports the following semantics: SCA: Notification on every change of the scaStatus attribute for all related authorisation processes is provided by the ASPSP for the related resource. PROCESS: Notification on all changes of consentStatus or transactionStatus attributes is provided by the ASPSP for the related resource. LAST: Notification on the last consentStatus or transactionStatus as available in the XS2A interface is provided by the ASPSP for the	constants SCA, PROCESS, LAST and where constants are not repeated. The usage of the constants supports the following semantics: SCA: Notification on every change of the scaStatus attribute for all related authorisation processes is provided by the ASPSP for the related resource. PROCESS: Notification on all changes of consentStatus or transactionStatus attributes is provided by the ASPSP for the related resource. LAST: Notification on the last consentStatus or transactionStatus attributes is provided by the ASPSP for the related resource. LAST: Notification on the last consentStatus or transactionStatus as available in the XS2A interface is provided by the ASPSP for the	constants SCA, PROCESS, LAST and where constants are not repeated. The usage of the constants supports the following semantics: SCA: Notification on every change of the scaStatus attribute for all related authorisation processes is provided by the ASPSP for the related resource. PROCESS: Notification on all changes of consentStatus or transactionStatus attributes is provided by the ASPSP for the related resource. LAST: Notification on the last consentStatus or transactionStatus as available in the XS2A interface is provided by the ASPSP for the



This field must be provided if the ASPSPNotification-Support =true. The ASPSP might		
consider the notification content as preferred		
by the TPP, but can also respond		
independently of the preferred request.		

Body

Field	Description	Туре	Mandat.	Format
consentSta tus	Consent authentication state. Defined values in 9.5 Consent states	String	MA	Ex: "consentStatus": "received"
consentId	Identifier of the resource that refers to the consent. It must be contained if consent was generated.	String	MA	^.{1,36}\$ Ex: "consentId": "123-QWE-456"
scaMethods	This element is contained if SCA is required and if the PSU can choose between different authentication methods.	List <au thentic ationO bject></au 	COND	Ex: "scaMethods": []
	If this data is contained, the link "startAuthorisationWith AuthenticationMethodSe lection" will also be reported.			
	These methods must be presented to the PSU.			
	Note: Only if ASPSP supports SCA method selection			



PSD2 - APIs Implementation Guide v1.1 for TPPs

Obje	on ct
_links List of hyperlinks to be recognized by the TPP. Supported types in this response:	MA Ex: "_links": {}
 scaRedirect: in case of SCA by redirection. Link where the PSU browser must be redirected by the TPP. startAuthorisation: in case an explicit start of transaction authorization is required (no SCA method selection) startAuthorisationWithAuthenticationMet hodSelection: link to the authorisation end-point where the authorisation subresource has to be generated while selecting the SCA method. This link is contained under the same conditions as the "scaMethods" field self: link to the resource created by this request. state: link to retrieve the state of the transaction. 	

<USO TPPs> 10/02/2025



	scaStatus: link to consult the SCA state corresponding to the authorisation sub-resource. This link is only contained if an authorization sub-resource has been created.			
psuMessag e	Text to show to the PSU.	String	OP	^.{1,500} \$ Ex: "psuMessage": "Información para PSU"
tppMessage s	Message to the TPP	List <tp pMessa ge></tp 	OP	Ex: "tppMessages": []

6.4.3.3 Examples

Example request consent on accounts specified with SCA by redirection

POST https://www.hub.com/aspsp-name/v1.1/consents

Content-Encoding: gzip

Content-Type: application/json

X-Request-ID: 10391c7e-ad88-49ec-a2ad-00aacb1f6541

Authorization: Bearer 2YotnFZFEjr1zCsicMWpAA

PSU-IP-Address: 192.168.8.16

PSU-IP-Port: 443

PSU-Accept: application/json
PSU-Accept-Charset: utf-8
PSU-Accept-Encoding: gzip
PSU-Accept-Language: es-ES

PSU-User-Agent: Mozilla/5.0 (Windows NT 10.0; WOW64; rv:54.0)

Gecko/20100101 Firefox/54.0

PSU-Http-Method: POST

PSU-Device-ID: f8b3feda-6fe3-11e8-adc0-fa7ae01bbebc

<USO TPPs> 10/02/2025



```
PSU-GEO-Location: GEO:12.526347;54.649862
TPP-Redirect-Preferred: true
TPP-Redirect-URI: https://www.tpp.com/cb
TPP-Nok-Redirect-URI: https://www.tpp.com/cb/nok
Date: Sun, 26 Sep 2017 15:02:37 GMT
     "access": {
           "balances": [
                "iban": "ES1111111111111111111"
           },
                "iban": "ES222222222222222222",
                "currency": "USD"
           },
                ],
           "transactions": [
                "iban": "ES1111111111111111111"
           }
           1
     "recurringIndicator": true,
     "validUntil": "2018-05-17",
     "frequencyPerDay": 4
}
```

Example of a consent request for a list of available accounts with SCA by redirection

```
POST <a href="https://www.hub.com/aspsp-name/v1.1/consent">https://www.hub.com/aspsp-name/v1.1/consent</a>
Content-Encoding: gzip
Content-Type: application/json
X-Request-ID: 10391c7e-ad88-49ec-a2ad-00aacb1f6541
Authorization: Bearer 2YotnFZFEjr1zCsicMWpAA
PSU-IP-Address: 192.168.8.16

f
```

<USO TPPs> 10/02/2025



```
PSU-IP-Port: 443
PSU-Accept: application/json
PSU-Accept-Charset: utf-8
PSU-Accept-Encoding: gzip
PSU-Accept-Language: es-ES
PSU-User-Agent:
                Mozilla/5.0
                              (Windows NT 10.0; WOW64; rv:54.0)
Gecko/20100101 Firefox/54.0
PSU-Http-Method: POST
PSU-Device-ID: f8b3feda-6fe3-11e8-adc0-fa7ae01bbebc
PSU-GEO-Location: GEO:12.526347;54.649862
TPP-Redirect-Preferred: true
TPP-Redirect-URI: https://www.tpp.com/cb
TPP-Nok-Redirect-URI: https://www.tpp.com/cb/nok
Date: Sun, 26 Sep 2017 15:02:37 GMT
      "access": {
            "availableAccounts": "allAccounts"
      },
"recurringIndicator": false,
      "validUntil": "2018-05-17",
      "frequencyPerDay": 1
}
```

Example request consent without indicating accounts with decoupled SCA

```
POST <a href="https://www.hub.com/aspsp-name/v1.1/consent">https://www.hub.com/aspsp-name/v1.1/consent</a>
Content-Encoding: gzip
Content-Type: application/json
X-Request-ID: 10391c7e-ad88-49ec-a2ad-00aacb1f6541
Authorization: Bearer 2YotnFZFEjr1zCsicMWpAA
PSU-IP-Address: 192.168.8.16
PSU-IP-Port: 443
PSU-Accept: application/json
PSU-Accept-Charset: utf-8
```

<USO TPPs> 10/02/2025

Issue: 1.9.6

f



```
PSU-Accept-Encoding: gzip
PSU-Accept-Language: es-ES
PSU-User-Agent: Mozilla/5.0 (Windows NT 10.0; WOW64; rv:54.0)
Gecko/20100101 Firefox/54.0
PSU-Http-Method: POST
PSU-Device-ID: f8b3feda-6fe3-11e8-adc0-fa7ae01bbebc
PSU-GEO-Location: GEO:12.526347;54.649862
TPP-Redirect-Preferred: false
Date: Sun, 26 Sep 2017 15:02:37 GMT
      "access": {
            "balances": [],
            "transactions": []
      },
      "recurringIndicator": true,
      "validUntil": "2018-05-17",
      "frequencyPerDay": 4
}
```

Example response in case of SCA by redirection with implicitly generated authorisation sub-resource

<USO TPPs> 10/02/2025



Example response in case of decoupled SCA

```
HTTP/1.1 201 Created
X-Request-ID: 10391c7e-ad88-49ec-a2ad-00aacb1f6541
ASPSP-SCA-Approach: DECOUPLED
Date: Sun, 26 Sep 2017 15:02:43 GMT
Location: /v1.1/consents/123-asdf-456
Content-Type: application/json
{
      "consentStatus": "received",
      "consentId": "123-asdf-456",
      " links": {
            "self": {
                  "href": "/v1.1/consents/123-asdf-456",
            "state": {
                  "href": "/v1.1/consents/123-asdf-456/state"
            }
      },
      "psuMessage": "Please use your Bank XXX application to authorise
consent".
}
```

<USO TPPs> 10/02/2025



6.4.4 Obtain consent state

This service allows the TPP to know the state of a previously initiated consent request.

6.4.4.1 Request

Endpoint

GET {provider}/{aspsp}/v1.1/consents/{consent-id}/state

Path

Field	Description	Туре	Manda t.	Format
provider	URL of the HUB where the service is released.	String	МА	Ex: www.hub.com
aspsp	Name of the ASPSP to which the request is to be made.	String	MA	Ex: aspsp- name
consentId	Identifier of the resource that refers to the consent. Previously sent in response to a consent request message from the TPP to the HUB.	String	MA	^.{1,36}\$ Ex:123-qwerty- 456

Query parameters:

No additional fields are specified.

Header

Field	Description	Туре	Manda t.	Format
X-Request-ID	Unique identifier of the request assigned by the TPP.	String	MA	UUID

f



				^[0-9a-fA- F]{8}-[0-9a-fA- F]{4}-[0-9a-fA- F]{4}-[0-9a-fA- F]{4}-[0-9a-fA- F]{12}\$
				Ex:
				X-Request-ID: 1b3ab8e8-0fd5- 43d2-946e- d75958b172e7
Authorization	Bearer Token. Obtained	String	MA	Ex:
	in a previous authentication on OAuth2.			Authorization: Bearer 2YotnFZFEjr1zCsi cMWpAA

Body

No additional data travels.

6.4.4.2 Response

HTTP Code

200 if the request has been successful.

This message is returned by the HUB to the TPP in response to the consent state request message.

Header

Field	Description	Туре	Mandat.	Format
X-Request- ID	Unique identifier of the request assigned by the TPP.	String	MA	UUID ^[0-9a-fA-F]{8}-[0-9a-fA-F]{4}-[0-9a-fA-F]{4}-[0-9a-fA-F]{4}-[0-9a-fA-F]{12}\$ Ex:

f



d75958b172e7

Body

Field	Description	Туре	Manda t.	Format
consentStatus	Consent authentication state. Defined values in 9.5 Consent states	String	MA	Ex: "consentStatus": "valid"
psuMessage	Text to show to the PSU	String	OP	^.{1,500} \$ Ex: "psuMessage": "Información para PSU"
tppMessages	Message to the TPP	List <tp pMessa ge></tp 	OP	Ex: "tppMessages": []

6.4.4.3 Examples

Example of request

GET https://www.hub.com/aspsp-name/v1.1/consents/123asdf456/state

Accept: application/json

X-Request-ID: 96201400-6ff9-11e8-adc0-fa7ae01bbebc

Authorization: Bearer 2YotnFZFEjr1zCsicMWpAA

PSU-IP-Address: 192.168.8.16

PSU-IP-Port: 443

PSU-Accept: application/json PSU-Accept-Charset: utf-8 PSU-Accept-Encoding: gzip PSU-Accept-Language: es-ES

PSU-User-Agent: Mozilla/5.0 (Windows NT 10.0; WOW64; rv:54.0)

Gecko/20100101 Firefox/54.0

PSU-Http-Method: GET

10/02/2025

Issue: 1.9.6



```
PSU-Device-ID: f8b3feda-6fe3-11e8-adc0-fa7ae01bbebc
PSU-GEO-Location: GEO:12.526347;54.649862
Date: Sun, 26 Sep 2017 15:02:48 GMT
```

Example response

```
HTTP/1.1 200 Ok
X-Request-ID: 96201400-6ff9-11e8-adc0-fa7ae01bbebc
Date: Sun, 26 Sep 2017 15:02:50 GMT
Content-Type: application/json
{
    "consentStatus": "valid"
}
```

6.4.5 Retrieve consent information

6.4.5.1 Request

This message is sent by the TPP to the HUB as a request to retrieve the information from a previously created consent.

Endpoint

GET {provider}/{aspsp}/v1.1/consents/{consentId}

Path

Field	Description	Туре	Manda t.	Format
provider	URL of the HUB where the service is released.	String	MA	Ex: www.hub. com
aspsp	Name of the ASPSP to which the request is to be made.	String	MA	Ex: aspsp- name
consentId	Identifier of the resource that refers to the consent.	String	MA	^.{1,36} \$

10/02/2025

Issue: 1.9.6



Previously sent in response to a consent request message from the TPP to the HUB.	Ex: 7890- asdf-4321
---	------------------------

Query parameters:

No additional fields are specified.

Header

The same as those defined in the section 6.4.4.1

Body

No additional data travels.

6.4.5.2 Response

HTTP Code

200 if the request has been successful.

This message is returned by the HUB to the TPP in response to the consent information retrieval message.

Header

The same as those defined in the section 6.4.4.2

Body

Field	Description	Туре	Mand at.	Format

10/02/2025

Issue: 1.9.6



PSD2 - APIs Implementation Guide v1.1 for TPPs

access	Requested accesses to services. Only the subattributes with tags "accounts", "balances" and "transactions" are accepted. Additionally, the ASPSP can support the "availableAccounts", "availableAccountsWithBalance" or "allPsd2" sub-attributes with value "allAccounts".	Accoun tAcces s	MA	Ex: "access": {}
recurringInd icator	Possible values: true: recurring access to the account. false: single access.	Boolea n	MA	Ex: "recurringIndicator": true
validUntil	Date until which the consent requests access. To create the consent with the maximum possible access time, the value: 9999-12-31 should be used When consent is recovered, the maximum possible date will be adjusted.	String	MA	ISODate Ex: "validUntil": "2018-05-17"
frequencyPe rDay	Indicates the frequency of access to the account per day. 1 if single-access.	Integer	MA	Ex: "frequencyPerDay": 4
lastActionDa te	Date of the last modification made to the consent.	String	MA	ISODate Ex: "lastActionDate":"20 18-01-01"

f



consentStat us	Consent authentication state. Values defined in annexes.	String	MA	Ex: "consentStatus":"vali d"
_links	Recommended link types for this response: • account Depending on the nature of the consent.	Links	OP	Ex: "_links": {}
psuMessage	Text to show to the PSU	String	OP	^.{1,500} \$ Ex: "psuMessage": "Información para PSU"
tppMessages	Message to the TPP	List <t ppMes sage></t 	OP	Ex: "tppMessages": []

6.4.5.3 Examples

Example of request

GET https://www.hub.com/aspsp-name/v1.1/consents/7890-asdf-4321/

Accept: application/json

X-Request-ID: 96201400-6ff9-11e8-adc0-fa7ae01bbebc

Authorization: Bearer 2YotnFZFEjr1zCsicMWpAA

PSU-IP-Address: 192.168.8.16

PSU-IP-Port: 443

PSU-Accept: application/json
PSU-Accept-Charset: utf-8
PSU-Accept-Encoding: gzip
PSU-Accept-Language: es-ES

PSU-User-Agent: Mozilla/5.0 (Windows NT 10.0; WOW64; rv:54.0)

Gecko/20100101 Firefox/54.0

PSU-Http-Method: GET

PSU-Device-ID: f8b3feda-6fe3-11e8-adc0-fa7ae01bbebc

PSU-GEO-Location: GEO:12.526347;54.649862

'

<USO TPPs> 10/02/2025



Date: Sun, 26 Sep 2017 15:02:48 GMT

Example response on consent with specified accounts

```
HTTP/1.1 200 Ok
X-Request-ID: 96201400-6ff9-11e8-adc0-fa7ae01bbebc
Date: Sun, 26 Sep 2017 15:02:50 GMT
Content-Type: application/json
     "access": {
           "balances": [
                "iban": "ES1111111111111111111"
           },
                "iban": "ES2222222222222222222",
                "currency": "USD"
           } ,
                "transactions": [
                "iban": "ES11111111111111111111"
           1
     },
     "recurringIndicator": true,
     "validUntil": "2018-05-17",
     "frequencyPerDay": 4,
     "lastActionDate": "2018-01-17",
     "consentStatus": "valid"
}
```

Example response on global consent availableAccounts

```
HTTP/1.1 200 Ok
X-Request-ID: 96201400-6ff9-11e8-adc0-fa7ae01bbebc
```

<USO TPPs> 10/02/2025



6.4.6 Remove consent

6.4.6.1 Request

This request can be sent by a TPP to the HUB to request the removal of a previously created consent.

Endpoint

DELETE {provider}/{aspsp}/v1.1/consents/{consentId}

Path

Field	Description	Туре	Manda t.	Format
provider	URL of the HUB where the service is released.	String	MA	Ex: www.hub. com
aspsp	Name of the ASPSP to which the request is to be made.	String	MA	Ex: aspsp- name
consentId	Identifier of the resource that refers to the consent.	String	MA	^.{1,36} \$
				Ex: 7890- asdf-4321

<USO TPPs> 10/02/2025



Previously sent in response to a consent request message from the TPP to		
the HUB.		

Query parameters:

No additional fields are specified.

Header

The same as those defined in the section 6.4.4.1

Body

No additional data travels.

6.4.6.2 Response

HTTP Code

204 if the request has been successful.

This message is sent by the HUB to the TPP in response to the request to remove consent.

Header

The same as those defined in the section 6.4.4.2

Body

No additional fields are specified.

6.4.6.3 Examples

Example of request

DELETE https://www.hub.com/aspsp-name/v1.1/consents/7890-asdf-4321

Accept: application/json

X-Request-ID: 96201400-6ff9-11e8-adc0-fa7ae01bbebc

f



Authorization: Bearer 2YotnFZFEjr1zCsicMWpAA

PSU-IP-Address: 192.168.8.16

PSU-IP-Port: 443

PSU-Accept-Charset: utf-8 PSU-Accept-Encoding: gzip PSU-Accept-Language: es-ES

PSU-User-Agent: Mozilla/5.0 (Windows NT 10.0; WOW64; rv:54.0)

Gecko/20100101 Firefox/54.0

PSU-Http-Method: DELETE

PSU-Device-ID: f8b3feda-6fe3-11e8-adc0-fa7ae01bbebc

PSU-GEO-Location: GEO:12.526347;54.649862

Date: Sun, 26 Sep 2017 15:02:48 GMT

Example response

HTTP / 1.1 204 Ok

X-Request-ID: 96201400-6ff9-11e8-adc0-fa7ae01bbebc

Date: Sun, 26 Sep 2017 15:02:50 GMT

6.4.7 Multilevel SCA to establish consent

In case of SCA flow by redirection, the TPP may redirect the initiating PSU to the scaRedirect link to apply SCA.

In case of SCA flow by decoupling, the TPP will receive in the psuMessage field the message to be displayed to the PSU and directed to its banking app.

Additionally, the ASPSP will return a message in the psuMessage field to inform the PSU that the operation requires SCA by more users.

6.5 AIS: Account data reading service

6.5.1 Reading list of accounts

This service allows to obtain a list of PSU accounts, including account balances if requested and consent is available.

This request is used both for the list of available accounts and for the list of account details. Depending on the consent used in the request.

10/02/2025

Issue: 1.9.6



As a prerequisite, it is assumed that the PSU has given its consent to this access and has been stored by the ASPSP.

Operation of the service according to the type of access specified in the consent:

Type of access	Description
availableAcco unts	This type of access is associated with single-use consent. If the consent associated with the request has this type of access, it will be a one-time consent and it will be possible to obtain: • List of all available PSU accounts. You will not be able to obtain: • Account balances (unless supported by ASPSP) • Links to balance or transaction endpoints
availableAcco untsWithBala nce	This type of access is associated with single-use consent. If the consent associated with the request has this type of access, it will be a one-time consent and it will be possible to obtain: • List of all available PSU accounts. • Account balances (unless supported by ASPSP) You will not be able to obtain: • Links to balance or transaction endpoints
account	If the consent associated with the request has this type of access, the accounts included in the consent with access type "account" may be listed.
balances	If the consent associated with the request has this type of access, the accounts included in the consent with the access type "balances" may be listed and their balances may be obtained if the ASPSP supports it.
transactions	If the consent has accounts with this type of access, these accounts may be listed with the access type "account". This type of access does not imply a "balance" type of access.
allPsd2	If the consent associated with the request has this type of access, the accounts included in the consent may be listed and their balances may be obtained. Note: allPsd2 grants all three types of access.

<USO TPPs> 10/02/2025



6.5.1.1 Request

Endpoint

GET {provider}/{aspsp}/v1.1/accounts{query-parameters}

Path

Field	Description	Туре	Mand at.	Format
provider	URL of the HUB where the service is released	String	MA	Ex: www.hub.c om
aspsp	Name of the ASPSP to which the request is to be made.	String	МА	Ex: aspsp- name

Query parameters:

Field	Description	Туре	Mand at.	Format
withBalance	If included, this function includes balances. This request will be rejected if the access to balances is not covered by the consent or the ASPSP does not support this parameter.	Boole an	OP	Ex: true

Header

Field	Description	Туре	Manda t.	Format
X-Request-ID	Unique identifier of the operation assigned by the TPP.	String	MA	\(\text{UUID} \\ \[\[\[\] \\ \] \\ \[\] \\ \[\] \\ \[\] \\ \\ \[\] \\ \\ \\ \\ \\ \\ \\ \\ \\ \\ \\ \\

f



PSD2 - APIs Implementation Guide v1.1 for TPPs

				X-Request-ID: 1b3ab8e8-0fd5- 43d2-946e- d75958b172e7
Authorization	Bearer Token. Obtained in a previous authentication on OAuth2.	String	MA	Ex: Authorization: Bearer 2YotnFZFEjr1zCsi cMWpAA
Consent-ID	Identifier of the consent obtained in the transaction to request consent.	String	MA	^.{1,36}\$ Ex: Consent-ID: 7890-asdf-4321
PSU-IP- Address	IP address of the HTPP request between the PSU and the TPP. It should only be included if this request was actively initiated by the PSU.	String	COND	^[0-9]{1,3}.[0- 9]{1,3}.[0- 9]{1,3}.[0- 9]{1,3}\$ Ex: PSU-IP-Address: 192.168.16.5

Body

No data travels in the body of this request.

6.5.1.2 Response

Header

Field	Description	Туре	Manda t.	Format
X-Request- ID	Unique identifier of the operation assigned by the TPP.	String	МА	\(\text{UUID} \\ \[\[\[\] \\ \] \\ \[\] \\ \[\] \\ \[\] \\ \\ \[\] \\ \\ \\ \\ \\ \\ \\ \\ \\ \\ \\ \\

f



d75958b172e7

Body

Field	Description	Туре	Manda t.	Format
accounts	List of available accounts.	List <acc ountDet ails></acc 	MA	Ex: "accounts":
psuMessage	Text to show to the PSU.	String	OP	^.{1,500} \$ Ex: "psuMessage": "Información para PSU"
tppMessages	Message to the TPP	List <tpp Message ></tpp 	OP	Ex: "tppMessages": []

6.5.1.3 Examples

Example request to obtain a list of accounts accessible from the PSU

GET https://www.hub.com/aspsp-name/v1.1/accounts

Content-Encoding: gzip

Content-Type: application/json

X-Request-ID: 96201400-6ff9-11e8-adc0-fa7ae01bbebc

Authorization: Bearer 2YotnFZFEjr1zCsicMWpAA

Consent-ID: 7890-asdf-4321
PSU-IP-Address: 192.168.8.16

PSU-IP-Port: 443

PSU-Accept: application/json
PSU-Accept-Charset: utf-8
PSU-Accept-Encoding: gzip
PSU-Accept-Language: es-ES

PSU-User-Agent: Mozilla/5.0 (Windows NT 10.0; WOW64; rv:54.0)

Gecko/20100101 Firefox/54.0

<USO TPPs> 10/02/2025



```
PSU-Http-Method: GET
PSU-Device-ID: f8b3feda-6fe3-11e8-adc0-fa7ae01bbebc
PSU-GEO-Location: GEO:12.526347;54.649862
Date: Sun, 26 Sep 2017 15:02:48 GMT
```

Example response to obtain a list of accessible PSU accounts

Response where consent has been given on two different IBANs.

```
HTTP/1.1 200 Ok
X-Request-ID: 96201400-6ff9-11e8-adc0-fa7ae01bbebc
Date: Sun, 26 Sep 2017 15:02:50 GMT
Content-Type: application/json
      "accounts": [
      {
            "resourceId": "3dc3d5b3-7023-4848-9853-f5400a64e80f",
            "iban": "ES11111111111111111111",
            "currency": "EUR",
            "product": "Girokonto",
            "cashAccountType": "CACC",
            "name": "Main Account",
            " links": {
                  "balances": {
                        "href":
                                  "/v1.1/accounts/3dc3d5b3-7023-4848-
                  9853-f5400a64e80f/balances"
                  },
                  "transactions": {
                        "href":
                                    "/v1.1/accounts/3dc3d5b3-7023-4848-
                  9853-f5400a64e80f/transactions"
                  }
      },
      {
            "resourceId": "3dc3d5b3-7023-4848-9853-f5400a64e81g",
```

<USO TPPs> 10/02/2025



6.5.2 Reading account details

This service allows you to read the details of an account with the balances if they are required.

As a prerequisite, it is assumed that the PSU has given its consent to this access and has been stored by the ASPSP.

Operation of the service according to the type of access specified in the consent:

Type of access	Description
availableAccounts	With this type of access, it is not possible to use this service.
availableAccountsWithBalance	With this type of access, it is not possible to use this service.
account	If the consent associated with the request has this type of access, the account can be consulted.
balances	If the consent associated with the request has this type of access, the account can be consulted, and its balances can be obtained if the ASPSP supports it.

<USO TPPs> 10/02/2025

156



transactions	If the consent has accounts with this type of access, the account can be consulted with the access type "account". This type of access does not imply a "balance" type of access.
allPsd2	If the consent associated with the request has this type of access, the account can be consulted, and its balances can be obtained. Note: allPsd2 grants all three types of access.

6.5.2.1 Request

Endpoint

 $GET \{provider\}/\{aspsp\}/v1.1/accounts/\{account-id\}\{query-parameters\}$

Path

Field	Description	Туре	Mandat.	Format
provider	URL of the HUB where the service is released	String	MA	Ex: www.hub.com
aspsp	Name of the ASPSP to which the request is to be made.	String	MA	Ex: aspsp- name
account-id	Account identifier assigned by ASPSP	String	MA	^.{1,100} \$ Ex: account- id = a1q5w

Query parameters:

Field	Description	Туре	Mand at.	Format
withBalance	If included, this function includes balances.	Boole an	OP	Ex: true
	This request will be rejected if the access to balances is not covered by the consent or the ASPSP does not support this parameter.			



Header

The same as those defined in the section 6.5.1.1

Body

No data travels in the body of this request.

6.5.2.2 Response

HTTP Code

200 if the request has been successful.

Header

The same as those defined in the section 6.5.1.2

Body

Field	Description	Туре	Manda t.	Format
account	Detailed account information	Account Details	MA	Ex: "account": {}
psuMessage	Text to show to the PSU	String	OP	^.{1,500} \$ Ex: "psuMessage": "Información para PSU"
tppMessages	Message to the TPP	List <tpp Message ></tpp 	OP	Ex: "tppMessages": []

6.5.2.3 Examples

Example of request

GET https://www.hub.com/aspsp-name/v1.1/accounts/3dc3d5b3-7023-4848-9853-f5400a64e80f

Content-Encoding: gzip

f



```
Content-Type: application/json
X-Request-ID: 96201400-6ff9-11e8-adc0-fa7ae01bbebc
Authorization: Bearer 2YotnFZFEjr1zCsicMWpAA
Consent-ID: 7890-asdf-4321
PSU-IP-Address: 192.168.8.16
PSU-IP-Port: 443
PSU-Accept: application/json
PSU-Accept-Charset: utf-8
PSU-Accept-Encoding: gzip
PSU-Accept-Language: es-ES
PSU-User-Agent: Mozilla/5.0
                              (Windows NT 10.0; WOW64; rv:54.0)
Gecko/20100101 Firefox/54.0
PSU-Http-Method: GET
PSU-Device-ID: f8b3feda-6fe3-11e8-adc0-fa7ae01bbebc
PSU-GEO-Location: GEO:12.526347;54.649862
Date: Sun, 26 Sep 2017 15:02:48 GMT
```

Example of a single-currency account response

<USO TPPs> 10/02/2025

159



Example multi-currency account response

```
HTTP/1.1 200 Ok
X-Request-ID: 96201400-6ff9-11e8-adc0-fa7ae01bbebc
Date: Sun, 26 Sep 2017 15:02:50 GMT
Content-Type: application/json
      "account": {
            "resourceId": "3dc3d5b3-7023-4848-9853-f5400a64e81g",
            "iban": "ES222222222222222222",
            "currency": "XXX",
            "ownerName": "Heike Mustermann",
            "product": "Multicurrency Account",
            "cashAccountType": "CACC",
            "name": "Aggregation Account",
            " links": {
                  "balances": {
                        "href":
                                    "/v1.1/accounts/3dc3d5b3-7023-4848-
                  9853-f5400a64e81g/balances"
                  },
                  "transactions": {
                                    "/v1.1/accounts/3dc3d5b3-7023-4848-
                        "href":
                  9853-f5400a64e81g/transactions"
                  }
```

<USO TPPs> 10/02/2025



```
}
```

6.5.3 Balance reading

This service allows you to obtain the balances of an account determined by its identifier.

As a prerequisite, it is assumed that the PSU has given its consent to this access and has been stored by the ASPSP.

Operation of the service according to the type of access indicated in the consent:

Type of access	Description
availableAccounts	With this type of access, it is not possible to use this service.
availableAccountsWithBalance	With this type of access, it is not possible to use this service.
account	With this type of access, it is not possible to use this service.
balances	If the consent associated with the request has this type of access, the account balances may be consulted.
transactions	With this type of access, it is not possible to use this service.
allPsd2	If the consent associated with the request has this type of access, the account balances may be consulted.
	Note: allPsd2 grants all three types of access.

6.5.3.1 Request

Endpoint

GET {provider}/{aspsp}/v1.1/accounts/{account-id}/balances

Path

<USO TPPs> 10/02/2025



PSD2 - APIs Implementation Guide v1.1 for TPPs

Field	Description	Туре	Mandat.	Format
provider	URL of the HUB where the service is released	String	MA	Ex: www.hub.com
aspsp	Name of the ASPSP to which the request is to be made.	String	MA	Ex: aspsp- name
account-id	Identifier of the account to be used when reading data. Obtained previously in the reading of the list of accounts. It must be valid, at least, for the duration of the consent. This id can be tokenized.	String	MA	^.{1,100} \$ Ex: account-id = a1q5w

Query parameters:

No additional fields are specified.

Header

The same as those defined in the section 6.5.1.1

Body

No data travels in the body of this request.

6.5.3.2 Response

HTTP Code

200 if the request has been successful.

Header

The same as those defined in the section 6.5.1.2

Body

Field	Description	Туре	Manda	Format
			t.	

f



account	Identifier of the account being queried. Note: it is recommended to use it as it could become a mandatory parameter in future versions.	AccountRefer ence	OP	Ex: "account": {}
balances	A list of balances with respect to an account.	List <balance ></balance 	MA	Ex: "balances": {}
psuMessage	Text to show to the PSU.	String	OP	^.{1,500} \$ Ex: "psuMessage" : "Información para PSU"
tppMessages	Message to the TPP	List <tppmes sage></tppmes 	OP	Ex: "tppMessages" : []

6.5.3.3 Examples

Example of request

GET https://www.hub.com/aspsp-name/v1.1/accounts/3dc3d5b3-7023-4848-9853-f5400a64e81g/balances

Accept: application/json

X-Request-ID: 96201400-6ff9-11e8-adc0-fa7ae01bbebc

Authorization: Bearer 2YotnFZFEjr1zCsicMWpAA

Consent-ID: 7890-asdf-4321 PSU-IP-Address: 192.168.8.16

PSU-IP-Port: 443

PSU-Accept: application/json PSU-Accept-Charset: utf-8 PSU-Accept-Encoding: gzip PSU-Accept-Language: es-ES

f



```
PSU-User-Agent: Mozilla/5.0 (Windows NT 10.0; WOW64; rv:54.0)
Gecko/20100101 Firefox/54.0

PSU-Http-Method: GET

PSU-Device-ID: f8b3feda-6fe3-11e8-adc0-fa7ae01bbebc

PSU-GEO-Location: GEO:12.526347;54.649862

Date: Sun, 26 Sep 2017 15:02:48 GMT
```

Example ofresponse

```
HTTP/1.1 200 Ok
X-Request-ID: 96201400-6ff9-11e8-adc0-fa7ae01bbebc
Date: Sun, 26 Sep 2017 15:02:50 GMT
Content-Type: application/json
{
      "account": {
            "iban": "ES1111111111111111111"
      },
      "balances": [
            "balanceType": "closingBooked",
            "balanceAmount": {
                  "currency": "EUR",
                  "amount": "500.00"
            },
            "referenceDate": "2017-10-25"
      },
      {
            "balanceType": "expected",
            "balanceAmount": {
                  "currency": "EUR",
                  "amount": "900.00"
            },
            "lastChangeDateTime": "2017-10-25T15:30:35.035Z"
      }
      1
```

<USO TPPs> 10/02/2025



}

6.5.4 Reading of transactions

This service allows to obtain the transactions of an account determined by its identifier.

As a prerequisite, it is assumed that the PSU has given its consent to this access and has been stored by the ASPSP.

Operation of the service according to the type of access specified in the consent:

Type of access	Description
availableAccounts	With this type of access, it is not possible to use this service.
availableAccountsWithBalance	With this type of access, it is not possible to use this service.
account	With this type of access, it is not possible to use this service.
balances	If the consent associated with the request has this type of access, it will be allowed to request the balances if the ASPSP supports it.
transactions	If the consent associated with the request provides for this type of access, the movements of the account may be consulted.
allPsd2	If the consent associated with the request has this type of access, the account balances may be consulted.
	Note: allPsd2 grants all three types of access.

6.5.4.1 Request

Endpoint

GET {provider}/{aspsp}/v1.1/accounts/{account-id}/transactions{query-parameters}

Path

f

<USO TPPs> 10/02/2025



Field	Description	Туре	Mandat.	Format
provider	URL of the HUB where the service is released	String	MA	Ex: www.hub.com
aspsp	Name of the ASPSP to which the request is to be made.	String	MA	Ex: aspsp-name
account-id	Identifier of the account to be used when reading data. Obtained previously in the reading of the list of accounts. It must be valid, at least, for the duration of the consent. This id can be tokenized.	String	MA	^.{1,100} \$ Ex: account-id = a1q5w

Query parameters:

Field	Description	Туре	Manda t.	Format
dateFrom	Query start date (including dateFrom). Mandatory if delta access is not required and if "bookingStatus" is not equal to "information". It could be ignored if the delta function or the "information" state is used.	String	COND	ISODate Ex: dateFrom=2017- 10-25

10/02/2025



		1		
	For booked transactions, the relevant date is the date of the bookingDate entry. For pending transactions, the relevant date is the entry "entryDate".			
dateTo	Consultation end date. By default, it is the time of the request if it is not reported. It could be ignored if the delta function is used. For booked transactions, the relevant date is the date of the bookingDate entry. For pending transactions, the relevant date is the entry "entryDate".	String	OP	ISODate Ex: dateTo=2017- 11-05
entryRefere nceFrom	When specified, it would give us the results from the call with entryReferenceFrom before the one given. If contained, the dateFrom and dateTo attributes are ignored. Note: only if supported by ASPSP.	String	OP	Ex: entryReferenceFrom =1234-asdf-567
bookingStat us	State of returned transactions. Supported values: • booked (OB) • pending (OP) • both (OP) Note: pending and both only if they are supported by ASPSP.	String	MA	Ex: bookingStatus = booked

f



PSD2 - APIs Implementation Guide v1.1 for TPPs

	Additionally, the state is supported: Information (OB) To return the list of standing orders.			
deltaList	Indicates that the AISP is in favour of obtaining all transactions after the last report access for this PSU and account. This indicator may be rejected by the ASPSP if this function is not supported.	Boole an	OP	Ex: deltaList = false
withBalance	If included, this function includes balances. This request will be rejected if the access to balances is not covered by the consent or the ASPSP does not support this parameter.	Boole an	OP	Ex: true

Note: in case bookingStatus is equal to "information", the query param dateFrom, dateTo, withBalance, deltaList and entryReferenceFrom will be ignored and have no effect on the result.

The same as those defined in the section 6.5.1.1

Body

No data travels in the body of this request.

6.5.4.2 Response

HTTP Code

200 if the request has been successful.

<USO TPPs> 10/02/2025



Header

The same as those defined in the section 6.5.1.2

Body

Field	Description	Туре	Manda t.	Format
account	Identifier of the account being queried.	AccountRefer ence	ОР	Ex: "account": {}
	Note: it is recommended to use it as it could become a mandatory parameter in future versions.			
transaction s	Return of data in JSON format, when the returned data are small in length.	AccountRepo rt	OP	Ex: "transactions": {}
balances	A list of balances with respect to an account.	List <balance ></balance 	OP	Ex: "balances": {}
_links	List of hyperlinks to be recognized by the TPP. Supported types in this response:	Links	OP	Ex: "_links": {}
	"download": Link to download the data of the query performed, when the returned data are oversized. Only for camt-data.			
psuMessag e	Text to show to the PSU	String	OP	^.{1,500} \$ Ex: "psuMessage": "Información para PSU"
tppMessage s	Message to the TPP	List <tppmes sage></tppmes 	OP	Ex: "tppMessages": []

f



6.5.4.3 Examples

Example of a search request sending search criteria by dateTo and dateFrom

GET

https://www.hub.com/aspsp-

name/v1.1/accounts/qwer3456tzui7890/transactions?dateFrom=2017-10-25&dateTo=2017-11-05&bookingStatus=both

Accept: application/json

X-Request-ID: 96201400-6ff9-11e8-adc0-fa7ae01bbebc

Authorization: Bearer 2YotnFZFEjr1zCsicMWpAA

Consent-ID: 7890-asdf-4321 PSU-IP-Address: 192.168.8.16

PSU-IP-Port: 443

PSU-Accept: application/json
PSU-Accept-Charset: utf-8
PSU-Accept-Encoding: gzip
PSU-Accept-Language: es-ES

PSU-User-Agent: Mozilla/5.0 (Windows NT 10.0; WOW64; rv:54.0)

Gecko/20100101 Firefox/54.0

PSU-Http-Method: GET

PSU-Device-ID: f8b3feda-6fe3-11e8-adc0-fa7ae01bbebc

PSU-GEO-Location: GEO:12.526347;54.649862

Date: Sun, 26 Sep 2017 15:02:48 GMT

Example of a search request by sending search criterion entryReferenceFrom

GET https://www.hub.com/aspsp-name/v1.1/accounts/qwer3456tzui7890/transactions?entryReferenceFrom=12 34-asd-4564700&bookingStatus=both

Accept: application/json

X-Request-ID: 96201400-6ff9-11e8-adc0-fa7ae01bbebc

Authorization: Bearer 2YotnFZFEjr1zCsicMWpAA

Consent-ID: 7890-asdf-4321 PSU-IP-Address: 192.168.8.16

f

<USO TPPs> 10/02/2025



```
PSU-IP-Port: 443

PSU-Accept: application/json

PSU-Accept-Charset: utf-8

PSU-Accept-Encoding: gzip

PSU-Accept-Language: es-ES

PSU-User-Agent: Mozilla/5.0 (Windows NT 10.0; WOW64; rv:54.0)

Gecko/20100101 Firefox/54.0

PSU-Http-Method: GET

PSU-Device-ID: f8b3feda-6fe3-11e8-adc0-fa7ae01bbebc

PSU-GEO-Location: GEO:12.526347;54.649862

Date: Sun, 26 Sep 2017 15:02:48 GMT
```

Example of a response with page numbering

```
HTTP/1.1 200 Ok
X-Request-ID: 96201400-6ff9-11e8-adc0-fa7ae01bbebc
Date: Sun, 26 Sep 2017 15:02:50 GMT
Content-Type: application/json
      "account": {
            "iban": "ES1111111111111111111"
      },
      "transactions": {
            "booked": [
                  "transactionId": "1234567",
                  "creditorName": "John Miles",
                  "creditorAccount": {
                        "iban": "ES1111111111111111111"
                  } ,
                  "transactionAmount": {
                        "currency": "EUR",
                        "amount": "256.67"
                  } ,
                  "bookingDate": "2017-10-25",
```

<USO TPPs> 10/02/2025



```
"valueDate": "2017-10-26",
      "remittanceInformationUnstructured": "Example
Remittance Information"
},
{
      "transactionId": "1234568",
      Ex: "debtorName": "Paul Simpson"
      "debtorAccount": {
            "iban": "NL354543123456900"
      },
      "transactionAmount": {
            "currency": "EUR",
            "content": "343.01"
      },
      "bookingDate": "2017-10-25",
      "valueDate": "2017-10-26",
      "remittanceInformationUnstructured": "Another example
for Remittance Information"
],
"pending": [
      "transactionId": "123456789",
      "creditorName": "Claude Renault",
      "creditorAccount": {
            "iban": "NL354543123456900"
      },
      "transactionAmount": {
            "currency": "EUR",
            "amount": "-100.03"
      },
      "valueDate": "2017-10-26",
      "remittanceInformationUnstructured": "Another example
for Remittance Information"
```

<USO TPPs> 10/02/2025

172



```
}
            " links": {
                  "account": {
                        "href": "/v1.1/accounts/gwer3456tzui7890"
                  },
                  "first": {
                        "href":
                                                         "/v1.1/accounts/
                  qwer3456tzui7890/transactions?page[number]=1&page[siz
                  e] = 15
                  },
                  "previous": {
                                                         "/v1.1/accounts/
                        "href":
                  qwer3456tzui7890/transactions?page[number]=2&page[siz
                  e]=15"
                  },
                  "next": {
                                                         "/v1.1/accounts/
                  qwer3456tzui7890/transactions?page[number]=4&page[siz
                  el=15"
                  },
                  "last": {
                        "href":
                                                         "/v1.1/accounts/
                  qwer3456tzui7890/transactions?page[number]=2&page[siz
                  e]=15"
                  }
            }
      }
}
```

Example request to obtain a list of standing orders

```
GET https://aspsp.example.es/aspsp-name/v1.1/accounts/qwer3456tzui7890/transactions?bookingStatus=information
```

```
Accept: application/json
X-Request-ID: 96201400-6ff9-11e8-adc0-fa7ae01bbebc
```

<USO TPPs> 10/02/2025



```
Authorization: Bearer 2YotnFZFEjr1zCsicMWpAA
Consent-ID: 7890-asdf-4321
PSU-IP-Address: 192.168.8.16
PSU-IP-Port: 443
PSU-Accept: application/json
PSU-Accept-Charset: utf-8
PSU-Accept-Encoding: gzip
PSU-Accept-Language: es-ES
PSU-User-Agent:
                Mozilla/5.0
                              (Windows NT 10.0; WOW64; rv:54.0)
Gecko/20100101 Firefox/54.0
PSU-Http-Method: GET
PSU-Device-ID: f8b3feda-6fe3-11e8-adc0-fa7ae01bbebc
PSU-GEO-Location: GEO:12.526347;54.649862
Date: Sun, 26 Sep 2017 15:02:48 GMT
```

Example of a standing order list response

```
HTTP/1.1 200 Ok
X-Request-ID: 96201400-6ff9-11e8-adc0-fa7ae01bbebc
Date: Sun, 26 Sep 2017 15:02:50 GMT
Content-Type: application/json
{
      "account": {
            "iban": "ES1111111111111111111"
      },
      "transactions": {
            "information": [
                  "creditorName": "John Miles",
                  "creditorAccount": {
                        "iban": "ES1111111111111111111"
                  },
                  "transactionAmount": {
                        "currency": "EUR",
                        "amount": "256.67"
```

<USO TPPs> 10/02/2025



```
"remittanceInformationUnstructured": "Example for
Remittance Information",
    "bankTransactionCode": "PMNT-ICDT-STDO",
    "additionInformationStructured":{
        "standingOrderDetails": {
        "startDate": "2018-03-01",
        "endDate": "2020-06-31",
        "executionRule": "preceding",
        "frequency": "monthly",
        "dayOfExecution": "24"
        }
    }
}
```

Example response with error

```
"tppMessages": [{
          "category": "ERROR",
          "code": "ACCESS_EXCEDED "
}
]
```

6.6 AIS: Obtain list of trusted payees

Obtains the list of trusted payees of the PSU, which has given explicit consent.

<USO TPPs> 10/02/2025



6.6.1 Request

Endpoint

GET {provider/{aspsp}/v1.1/trusted-beneficiaries?{account-id}

Path

Field	Description	Туре	Mand at.	Format
provider	URL of the ASPSP where the service is published	String	МА	Ex: aspsp.example.es
aspsp	Name of the ASPSP to which the request is to be made.	String	МА	Ex: aspsp-name

Query param

Field	Description	Туре	Mand at.	Format
account-id	Reference to the specific PSU account on which to retrieve the list of trusted payees. Only if supported by ASPSP	String	COND	^.{1,100} \$ Ex: aspsp.example.es/v1.1 /trusted- beneficiaries?account- id=3dc3d5b3-7023- 4848-9853- f5400a64e80f

Header

The same as those defined in the 6.5.1.1

Body

No data travels in the body of this request.

6.6.2 Response

HTTP Code

f

<USO TPPs> 10/02/2025



200 if the request has been successful.

Header

The same as those defined in the section 6.5.1.2

Body

Field	Description	Туре	Manda t.	Format
trustedBene ficiaries	This report contains all the trusted beneficiaries of the PSU for those accounts that were consented. This array could be returned empty.	List <trus tedBenefi ciary></trus 	MA	Ex: "trustedBeneficiaries": []
psuMessage	Text sent to the TPP through the HUB to be displayed to the PSU.	String	OP	^.{1,500} \$ Ex: "psuMessage": "Información para PSU"
tppMessage s	Message for the TPP sent through the HUB.	List <tpp Message ></tpp 	OP	Ex: "tppMessages": []

6.6.3 Examples

Example request to obtain a list of global trust payees

GET https://aspsp.example.es/aspsp-name/v1.1/trusted-beneficiaries

Content-Encoding: gzip

Content-Type: application/json

X-Request-ID: 96201400-6ff9-11e8-adc0-fa7ae01bbebc

<USO TPPs>

Authorization: Bearer 2YotnFZFEjr1zCsicMWpAA

Consent-ID: 7890-asdf-4321
PSU-IP-Address: 192.168.8.16

PSU-IP-Port: 443

10/02/2025



```
PSU-Accept: application/json
PSU-Accept-Charset: utf-8
PSU-Accept-Encoding: gzip
PSU-Accept-Language: es-ES
PSU-User-Agent: Mozilla/5.0 (Windows NT 10.0; WOW64; rv:54.0)
Gecko/20100101 Firefox/54.0
PSU-Http-Method: GET
PSU-Device-ID: f8b3feda-6fe3-11e8-adc0-fa7ae01bbebc
PSU-GEO-Location: GEO:12.526347;54.649862
Date: Sun, 26 Sep 2017 15:02:48 GMT
Date: Sun, 26 Sep 2017 15:02:48 GMT
```

Example ofresponse

Response where the list of trusted payees is global

```
HTTP/1.1 200 Ok
X-Request-ID: 96201400-6ff9-11e8-adc0-fa7ae01bbebc
Date: Sun, 26 Sep 2017 15:02:50 GMT
Content-Type: application/json
{
      "trustedBeneficiaries": [{
            "trustedBeneficiaryId": "8822345-fr33-50df-qqqq",
            "creditorAccount": {
                  "iban": "FR761234598765012345"
            },
            "creditorName": "Merchant1Name"
      },
      {
            "trustedBeneficiaryId": "8822345-fr33-50df-qqqq",
            "creditorAccount": {
                  "iban": "FR7612345987650126667"
            },
            "creditorName": "Merchant2Name"
      }
```

<USO TPPs> 10/02/2025



]

6.7 FCS: Establish consent for funds confirmation service

6.7.1 Fund confirmation consent

With this service a TPP can report a funds confirmation consent to the ASPSP on a specified account.

Unlike the request to establish consent for information about accounts, this consent has no secondary effects on existing ones.

Ex: it does not invalidate a prior consent.

6.7.1.1 Request

Endpoint

POST {provider}/{aspsp}/v2.1/consents/confirmation-of-funds

Path

Field	Description	Туре	Mandat.	Format
provider	URL of the HUB where the service is released.	String	MA	Ex: www.hub.com
aspsp	Name of the ASPSP to which the request is to be made.	String	MA	Ex: aspsp-name

Query parameters:

No additional fields are specified.

Header

Field	Description	Туре	Manda	Format
			τ.	

10/02/2025

Issue: 1.9.6

<USO TPPs>



PSD2 - APIs Implementation Guide v1.1 for TPPs

X-Request-	Unique identifier of	String	MA	UUID
ID	the operation assigned by the TPP.			^[0-9a-fA-F]{8}-[0- 9a-fA-F]{4}-[0-9a-fA- F]{4}-[0-9a-fA-F]{4}- [0-9a-fA-F]{12}\$
				Ex:
				X-Request-ID: 1b3ab8e8-0fd5-43d2- 946e-d75958b172e7
PSU-ID	Identifier that the PSU uses to identify itself in its ASPSP.	String	OP	Ex: PSU-ID: 12345678W
	It can be reported even if an OAuth token is being used and, in such a case, the ASPSP could check if the PSU-ID and the token match.			
PSU-ID- Type	Type of the PSU-ID. Necessary in scenarios where the PSU has several PSU- IDs as access possibilities.	String	OP	Ex: PSU-ID-Type: NIF
PSU- Corporate- ID	Identifier of "company" in Online Channels.	String	OP	Ex: PSU-Corporate-ID: user@corporate.com
PSU- Corporate- ID-Type	Type of the PSU- Corporate-ID required by the ASPSP to identify its content.	String	OP	Ex: PSU-Corporate-ID- Type: email
Authorizatio n	Bearer Token. Obtained in a previous authentication on OAuth2.	String	MA	Ex: Authorization: Bearer 2YotnFZFEjr1zCsicMW pAA
TPP- Redirect- Preferred	If "true", the TPP has communicated to the HUB that it prefers SCA by redirection.	Boole an	OP	Ex: TPP-Redirect- Preferred: true



PSD2 - APIs Implementation Guide v1.1 for TPPs

	If "false", the TPP has informed the HUB that it prefers not to be redirected to SCA and the procedure will be by decoupled flow. If the parameter is not used, the ASPSP will choose the SCA flow to apply depending on the SCA method chosen by the			
	TPP / PSU. EMBEDDED NOT SUPPORTED IN THIS VERSION			
TPP- Redirect- URI	URI of the TPP where the transaction flow must be redirected after any of the SCA phases.	String	COND	^.{1,250}\$ Ex: TPP-Redirect- URI":"https://tpp.exa mple.es/cb"
	It is recommended to always use this header field.			
	In the future, this field could change to mandatory.			
	The domain of this URI is required to be the same as the content in the TPP web certificate.			
TPP-Nok- Redirect- URI	If this URI is contained, the TPP is requesting to redirect the transaction flow to this address instead of the TPP-Redirect-URI in case of a negative result of the SCA method by redirection.	String	OP	^.{12,50}\$ Ex: TPP-Nok-Redirect-URI":"https://tpp.example.es/cb/nok"



PSD2 - APIs Implementation Guide v1.1 for TPPs

TPP- Explicit- Authorisatio n-Preferred	The domain of this URI is required to be the same as the content in the TPP web certificate. If equal to true, the TPP chooses to initiate the authorisation process separately, e.g. due to the need for authorisation of a set of operations simultaneously. If false or the parameter is not used, there is no TPP preference. The TPP takes a direct authorisation of the transaction in the	Boole an	ОР	Ex: TPP-Explicit- Authorisation- Preferred: false
	next step. Note: ASPSP might not take it into account if it doesn't support it.			
TPP-Brand- Logging- Information	This field could be used by the TPP to inform the ASPSP about the brand used by the TPP for the PSU. This information can be used to improve communication between the ASPSP and the PSU or the ASPSP and the TPP.	String	OP	^.{1,70}\$ Ex: TPP-Brand- Logging-Information: TPP Brand
TPP- Rejection- NoFunds- Preferred	Note: This field will be ignored if it is reported by the TPP.	String	OP	



TPP- Notification- URI	Note: This field will be ignored if it is reported by the TPP.	String	OP	
TPP- Notification- Contained- Preferred	Note: This field will be ignored if it is reported by the TPP.	String	OP	

Body

Field	Description	Туре	Mand at.	Format
account	Account on which the fund consultation is to be carried out.	Account Referen ce	MA	Ex: "access": {}
cardNumb er	Card number of the card issued by the PIISP. Must be sent if available.	String	OP	^.{1,35}\$
cardExpiry Date	Expiry date of the card issued by PIISP.	String	OP	ISODate Ex: "validUntil": "2018-05-17"
cardInfor mation	Additional explanation of the product.	String	OP	^.{1,140}\$
registratio nInformat ion	Additional information about the registration process for the PSU. For example, a reference to the TPP/PSU contract.	String	OP	^.{1,140}\$

6.7.1.2 Response

HTTP Code

201 if the resource has been created

Response code

HTPP 201 response code if resource is created successfully.

f



Header

Field	Description	Туре	Manda t.	Format
Location	Contains the hyperlink to the generated resource	String	MA	Max512Text Ex: Location: /v2.1/consents/confir mation-of- funds/{consentId}
X-Request- ID	Unique identifier of the operation assigned by the TPP.	String	MA	\(\text{\text{UUID}} \\ \[\[\[\] \\ \] \\ \[\] \\ \[\] \\ \[\] \\ \\ \[\] \\ \\ \\ \[\] \\ \\ \\ \\ \\ \\ \\ \\ \\ \\ \\ \\
ASPSP-SCA-Approach	Value returned if the SCA method has been set. Possible values: • EMBEDDED • DECOUPLED • REDIRECT The OAuth based SCA will be taken as REDIRECT.	String	COND	Ex: ASPSP-SCA- Approach: REDIRECT
ASPSP- Notification- Support	Not in use. Resource state notification services not supported	Boolea n	NA	
ASPSP- Notification- Content	Not in use. Resource state notification services not supported	String	NA	

Body

f



PSD2 - APIs Implementation Guide v1.1 for TPPs

Field	Description	Туре	Mandat.	Format
consentSta tus	Consent State Defined values in 9.5 Consent states	String	MA	Ex: "consentStatus": "received"
consentId	Identifier of the resource that refers to the consent. It must be contained if consent was generated.	String	MA	^.{1,36}\$ Ex: "consentId": "123-QWE-456"
scaMethods	This element is contained if SCA is required and if the PSU can choose between different authentication methods. If this data is contained,	List <au thentic ationO bject></au 	COND	Ex: "scaMethods": []
	the link "startAuthorisationWith AuthenticationMethodSe lection" will also be reported.			
	These methods must be presented to the PSU.			
	Note: Only if ASPSP supports SCA method selection			
_links	List of hyperlinks to be recognized by the TPP. Supported types in this response:	Links	МА	Ex: "_links": {}
	 scaRedirect: in case of SCA by redirection. Link where the PSU browser must be redirected by the TPP. startAuthorisation: in case an explicit start of transaction authorization is 			



psuMessag e	authorisation subresource has to be generated while selecting the SCA method. This link is contained under the same conditions as the "scaMethods" field self: link to the resource created by this request. state: link to retrieve the state of the transaction. scaStatus: link to consult the SCA state corresponding to the authorisation sub-resource. This link is only contained if an authorization subresource has been created. Text to show to the PSU.	String	OP	^.{1,500} \$ Ex: "psuMessage": "Información para PSU"
tppMessage s	Message to the TPP	List <tp pMessa ge></tp 	ОР	

f



6.7.1.3 Examples

Example of consent request

```
POST https://www.hub.com/aspsp-name/v2.1/consent/confirmation-of-funds
Content-Encoding: gzip
Content-Type: application/json
X-Request-ID: 10391c7e-ad88-49ec-a2ad-00aacb1f6541
Authorization: Bearer 2YotnFZFEjr1zCsicMWpAA
PSU-IP-Address: 192.168.8.16
PSU-IP-Port: 443
PSU-Accept: application/json
PSU-Accept-Charset: utf-8
PSU-Accept-Encoding: gzip
PSU-Accept-Language: es-ES
PSU-User-Agent: Mozilla/5.0
                              (Windows NT 10.0; WOW64; rv:54.0)
Gecko/20100101 Firefox/54.0
PSU-Http-Method: POST
PSU-Device-ID: f8b3feda-6fe3-11e8-adc0-fa7ae01bbebc
PSU-GEO-Location: GEO:12.526347;54.649862
TPP-Redirect-Preferred: true
TPP-Redirect-URI: https://www.tpp.com/cb
TPP-Nok-Redirect-URI: https://www.tpp.com/cb/nok
Date: Sun, 26 Sep 2017 15:02:37 GMT
      "account": {
           "iban": "ES1111111111111111111"
     "cardNumber": "123456781234",
      "cardExpiryDate": "2020-12-31",
     "cardInformation": "MyMerchant Loyalty Card",
      "registrationInformation": "Your contrat Number 1234
                                                                  with
MyMerchant is completed with the registration with your bank."
```

<USO TPPs> 10/02/2025



Example response in case of SCA by redirection with implicitly generated authorisation sub-resource

```
HTTP/1.1 201 Created
X-Request-ID: 10391c7e-ad88-49ec-a2ad-00aacb1f6541
ASPSP-SCA-Approach: REDIRECT
Date: Sun, 26 Sep 2017 15:02:43 GMT
Location: /v2.1/consents/confirmation-of-funds/123-asdf-456
Content-Type: application/json
      "consentStatus": "received",
      "consentId": "123-asdf-456",
      " links": {
            "scaRedirect": {
                  "href": "https://hub.example.es/authorization "
            },
            "self": {
                  "href":
                            "/v2.1/consents/confirmation-of-funds/123-
            asdf-456",
            },
            "state": {
                            "/v2.1/consents/confirmation-of-funds/123-
                  "href":
            asdf-456",
            "scaStatus": {
                                               "/v2.1/consents/123-asdf-
            456/authorisations/confirmation-of-funds/123auth456"
            }
      }
}
```

Example response in case of decoupled SCA

```
HTTP/1.1 201 Created
X-Request-ID: 10391c7e-ad88-49ec-a2ad-00aacb1f6541
ASPSP-SCA-Approach: DECOUPLED
```

<USO TPPs> 10/02/2025



```
Date: Sun, 26 Sep 2017 15:02:43 GMT
Location: /v2.1/consents/confirmation-of-funds/123-asdf-456
Content-Type: application/json
{
      "consentStatus": "received",
      "consentId": "123-asdf-456",
      " links": {
           "self": {
                 "href": "/v2.1/consents/confirmation-of-funds/123-
            asdf-456",
            "state": {
                 "href": "/v2.1/consents/confirmation-of-funds/123-
            asdf-456",
      },
      "psuMessage": "Please use your Bank XXX application to authorise
consent".
}
```

6.7.2 Obtain consent state

This service allows the TPP to know the state of a previously initiated consent request.

6.7.2.1 Request

Endpoint

GET {provider}/{aspsp}/v2.1/consents/confirmation-of-funds/{consent-id}/state

Path

Field	Description	Туре	Manda t.	Format
provider	URL of the HUB where the service is released.	String	MA	Ex: www.hub.com

<USO TPPs> 10/02/2025



PSD2 - APIs Implementation Guide v1.1 for TPPs

aspsp	Name of the ASPSP to which the request is to be made.	String	MA	Ex: aspsp- name
consentId	Identifier of the resource that refers to the consent. Previously sent in response to a consent request message from the TPP.	String	MA	^.{1,36}\$ Ex:123-qwerty- 456

Query parameters:

No additional fields are specified.

Header

Field	Description	Туре	Manda t.	Format
X-Request-ID	Unique identifier of the request assigned by the TPP.	String	MA	\(\begin{align*} \ \ \ \ \ \ \ \ \ \ \ \ \ \ \ \ \ \ \
Authorization	Bearer Token. Obtained in a previous authentication on OAuth2.	String	MA	Ex: Authorization: Bearer 2YotnFZFEjr1zCsi cMWpAA

Body

No additional data travels.

f



6.7.2.2 Response

This message is returned to the TPP in response to the consent state request message.

Response code

HTTP Code

200 if the request has been successful.

Header

Field	Description	Туре	Manda t.	Format
X-Request- ID	Unique identifier of the request assigned by the TPP.	String	MA	\(\text{UUID} \\ \[\[\[\] \\ \] \\ \[\] \\ \[\] \\ \[\] \\ \[\] \\ \[\] \\ \\ \[\] \\ \\ \\ \\ \\ \\ \\ \\ \\ \\ \\ \\

Body

Field	Description	Туре	Manda t.	Format
consentStatus	Consent authentication state. Defined values in 9.5 Consent states	String	MA	Ex: "consentStatus": "valid"
psuMessage	Text to show to the PSU	String	OP	^.{1,500} \$ Ex: "psuMessage": "Información para PSU"
tppMessages	Message to the TPP	List <tp pMessa ge></tp 	ОР	Ex: "tppMessages": []

f



6.7.2.3 Examples

Example of request

```
funds/123asdf456/state
Accept: application/json
X-Request-ID: 96201400-6ff9-11e8-adc0-fa7ae01bbebc
Authorization: Bearer 2YotnFZFEjr1zCsicMWpAA
PSU-IP-Address: 192.168.8.16
PSU-IP-Port: 443
PSU-Accept: application/json
PSU-Accept-Charset: utf-8
PSU-Accept-Encoding: gzip
PSU-Accept-Language: es-ES
PSU-User-Agent: Mozilla/5.0
                              (Windows NT 10.0; WOW64; rv:54.0)
Gecko/20100101 Firefox/54.0
PSU-Http-Method: GET
PSU-Device-ID: f8b3feda-6fe3-11e8-adc0-fa7ae01bbebc
PSU-GEO-Location: GEO:12.526347;54.649862
```

GET https://www.hub.com/aspsp-name/v2.1/consents/confirmation-of-

Example response

Date: Sun, 26 Sep 2017 15:02:48 GMT

```
HTTP/1.1 200 Ok
X-Request-ID: 96201400-6ff9-11e8-adc0-fa7ae01bbebc
Date: Sun, 26 Sep 2017 15:02:50 GMT
Content-Type: application/json
{
    "consentStatus": "valid"
}
```

<USO TPPs> 10/02/2025



6.7.3 Retrieve consent information

6.7.3.1 Request

This message is sent by the TPP as a request to retrieve information from a previously created fund confirmation consent. Especially useful for the TPP in cases where consent was managed directly between the ASPSP and the PSU.

Endpoint

GET {provider}/{aspsp}/v2.1/consents/confirmation-of-funds/{consentId}

Path

Field	Description	Туре	Manda t.	Format
provider	URL of the HUB where the service is released.	String	MA	Ex: www.hub. com
aspsp	Name of the ASPSP to which the request is to be made.	String	MA	Ex: aspsp- name
consentId	Identifier of the resource that refers to the consent. Previously sent in response to a consent request message from the TPP.		MA	^.{1,36} \$ Ex: 7890- asdf-4321

Query parameters:

No additional fields are specified.

Header

The same as those defined in the section 6.7.2.1

Body

No additional data travels.

<USO TPPs> 10/02/2025



6.7.3.2 Response

This message is returned to the TPP in response to the message to retrieve consent information.

HTTP Code

200 if the request has been successful.

Header

The same as those defined in the section 6.7.2.2

Body

Field	Description	Туре	Mand at.	Format
account	Account on which the fund consultation is to be carried out.	Account Referen ce	MA	Ex: "access": {}
cardNumb er	Card number of the card issued by the PIISP. Must be sent if available.	String	OP	^.{1,35}\$
cardExpiry Date	Expiry date of the card issued by PIISP.	String	OP	ISODate Ex: "validUntil": "2018-05-17"
cardInfor mation	Additional explanation of the product.	String	OP	^.{1,140}\$
registratio nInformat ion	Additional information about the registration process for the PSU. For example, a reference to the TPP/PSU contract.	String	OP	^.{1,140}\$
consentSt atus	Consent State Values defined in annexes.	String	MA	Ex: "consentStatus":"valid "

<USO TPPs> 10/02/2025



psuMessa ge	Text sent to the TPP through the HUB to be displayed to the PSU.	String	OP	^.{1,500} \$ Ex: "psuMessage": "Información para PSU"
tppMessag es	Message to the TPP	List <tp pMessag e></tp 	ОР	Ex: "tppMessages": []

6.7.3.3 Examples

Example of request

GET https://www.hub.com/aspsp-name/v2.1/consents/confirmation-offunds/7890-asdf-4321/

Accept: application/json

X-Request-ID: 96201400-6ff9-11e8-adc0-fa7ae01bbebc

Authorization: Bearer 2YotnFZFEjr1zCsicMWpAA

PSU-IP-Address: 192.168.8.16

PSU-IP-Port: 443

PSU-Accept: application/json
PSU-Accept-Charset: utf-8
PSU-Accept-Encoding: gzip
PSU-Accept-Language: es-ES

PSU-User-Agent: Mozilla/5.0 (Windows NT 10.0; WOW64; rv:54.0)

Gecko/20100101 Firefox/54.0

PSU-Http-Method: GET

PSU-Device-ID: f8b3feda-6fe3-11e8-adc0-fa7ae01bbebc

PSU-GEO-Location: GEO:12.526347;54.649862

Date: Sun, 26 Sep 2017 15:02:48 GMT

Example response

```
HTTP/1.1 200 Ok
X-Request-ID: 96201400-6ff9-11e8-adc0-fa7ae01bbebc
Date: Sun, 26 Sep 2017 15:02:50 GMT
Content-Type: application/json
{
```

<USO TPPs> 10/02/2025



6.7.4 Revoke consent

6.7.4.1 Request

This service allows you to request the deletion of a consent previously created in the ASPSP.

Endpoint

DELETE {provider}/{aspsp}/v2.1/consents/confirmation-of-funds/{consentId}

Path

Field	Description	Туре	Manda t.	Format
provider	URL of the HUB where the service is released.	String	MA	Ex: www.hub. com
aspsp	Name of the ASPSP to which the request is to be made.	String	MA	Ex: aspsp- name
consentId	Identifier of the resource that refers to the consent. Previously sent in response to a consent request message from the TPP.	String	MA	^.{1,36} \$ Ex: 7890- asdf-4321

<USO TPPs> 10/02/2025



Query parameters:

No additional fields are specified.

Header

The same as those defined in the section 6.7.2.1

Body

No additional data travels.

6.7.4.2 Response

This message is sent to the TPP in response to the request to remove consent.

Response code

HTPP 204 response code for successful cancellation.

Header

The same as those defined in the section 6.7.2.2

Body

No additional fields are specified.

6.7.4.3 Examples

Example of request

DELETE $\underline{\text{https://www.hub.com/aspsp-name/v2.1/consents/confirmation-of-funds/7890-asdf-4321}}$

Accept: application/json

X-Request-ID: 96201400-6ff9-11e8-adc0-fa7ae01bbebc

Authorization: Bearer 2YotnFZFEjr1zCsicMWpAA

PSU-IP-Address: 192.168.8.16

PSU-IP-Port: 443

PSU-Accept-Charset: utf-8

<USO TPPs> 10/02/2025



PSU-Accept-Encoding: gzip PSU-Accept-Language: es-ES

PSU-User-Agent: Mozilla/5.0 (Windows NT 10.0; WOW64; rv:54.0)

Gecko/20100101 Firefox/54.0

PSU-Http-Method: DELETE

PSU-Device-ID: f8b3feda-6fe3-11e8-adc0-fa7ae01bbebc

PSU-GEO-Location: GEO:12.526347;54.649862

Date: Sun, 26 Sep 2017 15:02:48 GMT

Example response

HTTP / 1.1 204 Ok

X-Request-ID: 96201400-6ff9-11e8-adc0-fa7ae01bbebc

Date: Sun, 26 Sep 2017 15:02:50 GMT

6.7.5 Multilevel SCA to establish consent

In case of SCA flow by redirection, the TPP may redirect the initiating PSU to the scaRedirect link to apply SCA.

In case of SCA flow by decoupling, the TPP will receive in the psuMessage field the message to be displayed to the PSU and directed to its banking app.

Additionally, the ASPSP will return a message in the psuMessage field to inform the PSU that the operation requires SCA by more users.

6.8 FCS: Fund Confirmation Service

6.8.1 Fund inquiry

This type of message is used in the fund enquiry service. The TPP sends the HUB the request for a fund inquiry for a given amount.

The HUB contacts the ASPSP to ask whether or not it has funds and, after consultation, returns the response to the TPP.

Rules that apply to the confirmation of funds in multi-currency accounts

f

<USO TPPs> 10/02/2025



- If the "cardNumber" is not given, but the identifier of the PSU account is contained
 → -->Check the default account registered by the client
- If no "cardNumber" is given, but the PSU account identifier together with the currency is contained → -->Check availability of funds on the sub-account specified by the id+moneda
- If the "cardNumber" and the PSU account identifier is given → Check the availability of funds on the sub-account represented by the "cardNumber".
- If the "cardNumber" is not registered for any of the subaccounts, or if the "cardNumber" is registered for a different subaccount, the "cardNumber" could be ignored.

6.8.1.1 Request

Endpoint

POST {provider}/{aspsp}/v1.1/funds-confirmations

Path

Field	Description	Туре	Manda t.	Format
provider	URL of the HUB where the service is released	String	MA	Ex: www.hub.com
aspsp	Name of the ASPSP to which the request is to be made.	String	MA	Ex: aspsp- name

Header

Field	Description	Туре	Manda t.	Format
X-Request- ID	Unique identifier of the operation assigned by the TPP.	String	MA	\(\text{UUID} \\ \[[0-9a-fA-F]\{8\}-[0-9a-fA-F]\{4\}-[0-9a-fA-F]\{4\}-[0-9a-fA-F]\{4\}-[0-9a-fA-F]\{12\}\\$ \\ \text{Ex:} \\ \text{X-Request-ID: 1b3ab8e8-0fd5-43d2-946e-d75958b172e7}

'



PSD2 - APIs Implementation Guide v1.1 for TPPs

Authorizatio n	Bearer Token. Obtained in a previous authentication on OAuth2. Only if consent management has been carried out through the API.	String	MA	Ex: Authorization: Bearer 2YotnFZFEjr1zCsicMWpAA
Consent-ID	Identifier of the consent obtained in the transaction to request consent. Only if consent management has been carried out through the API.	String	MA	^.{1,36}\$ Ex: Consent-ID: 7890-asdf-4321

Body

Field	Description	Туре	Manda t.	Format
cardNumber	Card numbering issued by PIISP. Must be sent if available.	String	ОР	Ex: "cardNumber": "1111-1111-1111- 1111"
account	PSU account number.	Accou ntRef erenc e	MA	Ex: "account": {"iban":"ES11111 11111111111111" }
Commerce where the card is accepted as information for the PSU.		String	OP	^.{1,70}\$ Ex: "payee":"Nombre comercio"

f



instructedAmo	Contains the amount	Amou	MA	Ex:
unt	and currency to	nt		"instructedAmoun
	consult.			t": {}

6.8.1.2 Response

This message is returned by the HUB to the TPP in response to the funds confirmation message.

HTTP Code

200 if the request has been successful.

Header

Field	Description	Туре	Mand at.	Format
X-Request- ID	Unique identifier of the operation assigned by the TPP and sent through the HUB to the ASPSP.	String	MA	\(\text{\text{UUID}} \\ \[\[[0-9a-fA-F]\{8\}-[0-9a-fA-F]\{4\}-[0-9a-fA-F]\{4\}-[0-9a-fA-F]\{4\}-[0-9a-fA-F]\{12\}\\ \] \(\text{Ex:} \) \(\text{X-Request-ID:} \\ \ \ \ \ \ \ \ \ \ \ \ \ \ \ \ \ \

Body

Field	Description	Туре	Manda t.	Format
fundsAvailabl e	It takes the value "true" if there are sufficient funds available at the time of the request; "false" otherwise.	Boolean	MA	Ex: "fundsAvailable": true
tppMessages	Message to the TPP	List <tpp Message></tpp 	OP	Ex: "tppMessages": []

f



6.8.1.3 Examples

Example of request

```
POST https://www.hub.com/aspsp-name/v1.1/funds-confirmations
Content-Encoding: gzip
Content-Type: application/json
X-Request-ID: 96201400-6ff9-11e8-adc0-fa7ae01bbebc
Authorization: Bearer 2YotnFZFEjr1zCsicMWpAA
Consent-ID: 7890-asdf-4321
Date: Sun, 17 Oct 2017 13:15:17 GMT
      "cardNumber": "87432569872156",
      "account": {
            "iban": "ES1111111111111111111"
      },
      "payee": "Name123",
      "instructedAmount": {
            "currency": "EUR",
            "amount": "153.50"
      }
}
```

Sample response with available funds

```
HTTP/1.1 200 Ok
X-Request-ID: 0ee25bf4-6ff1-11e8-adc0-fa7ae01bbebc
Date: Sun, 26 Sep 2017 15:02:47 GMT
Content-Type: application/json
{
    "fundsAvailable": true
}
```

<USO TPPs> 10/02/2025



6.9 Sessions: combination of AIS and PIS services

Session support allows combining AIS and PIS services in the same session.

The session support is determined by the access token obtained after performing the OAuth2 protocol (pre-step)

For the session to be supported, the access token must have been obtained for the "PIS" and "AIS" scope and, the TPP, have the PISP and AISP roles in its eIDAS certificate.

6.10 Processes common to services

6.10.1 Start the authorization process (explicit)

Use

The initiate authorization process is a process required to create a new authorization sub-resource (if not created implicitly). Applies in the following scenarios:

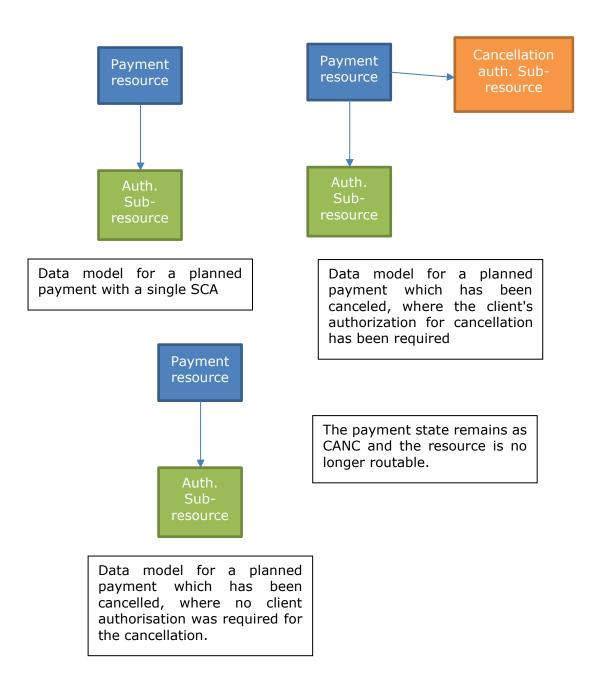
- The ASPSP has indicated with a "startAuthorisation" link in the response to a
 payment initiation request that an explicit start of the authorisation process
 is required by the TPP.
- The ASPSP has indicated with a "startAuthorisation" link in response to a request to cancel payment that an explicit start of the authorization process is required by the TPP.
- The ASPSP has indicated with a "startAuthorisation" link in the response to a request for consent to account information that an explicit start of the authorisation process is required by the TPP.
- The ASPSP has indicated with a "startAuthorisation" link in the response to a Confirmation of Funds consent request that an explicit start of the authorisation process is required by the TPP.

Abstract data model

<USO TPPs> 10/02/2025



PSD2 - APIs Implementation Guide v1.1 for TPPs



6.10.1.1 Request

Endpoint in case of Fund Confirmation Consent

f

<USO TPPs> 10/02/2025



POST {provider}/{aspsp}/v2.1/consents/confirmation-of-funds/{consentId}/authorisations

Endpoint in case of Start of Payment

POST ${provider}/{aspsp}/v1.1/{payment-service}/{payment-product}/{paymentId}/authorisations}$

Endpoint in case of Payment Cancellation

 $POST \{provider\}/\{aspsp\}/v1.1/\{payment-service\}/\{payment-product\}/\{paymentId\}/cancellation-authorisations$

Endpoint in case of Account Information Consent

POST {provider}/{aspsp}/v1.1/consents/{consentId}/authorisations

Path

Field	Description	Туре	Manda t.	Format
provider	URL of the HUB where the service is released.	String	MA	Ex: hub.example.es
aspsp	Name of the ASPSP to which the request is to be made.	String	MA	Ex: aspsp- name
payment- service	Possible values are: payments bulk-payments periodic-payments	String	COND	Ex: {provider}/v1. 1/payments
payment- product	Paid product to use. List of supported products: • sepa-credit-transfers • instant-sepa-credit-transfers • target-2-payments • cross-border-credit-transfers	String	COND	Ex: {provider}/v1. 1/payments/se pa-credit- transfers/
paymentI, consentId	Resource identifier that refers to the initiation of payment.	String	MA	^.{1,36}\$ Ex: 123-qwe- 456

f



Query parameters:

No additional parameters are specified for this request.

Header

Field	Description	Туре	Mand at.	Format
Content- Type	Value: application / json	String	MA	Content-Type: application/json
X- Request- ID	Unique transaction identifier assigned by the TPP and forwarded via the HUB to the ASPSP	String	MA	\(\text{UUID} \\ \[\[\[\] \\ \] \\ \[\] \\ \[\] \\ \\ \[\] \\ \\ \\ \[\] \\ \\ \\ \\ \\ \\ \\ \\ \\ \\ \\ \\
				Ex: X-Request-ID: 1b3ab8e8-0fd5-43d2- 946e-d75958b172e7
Authorizat ion	Bearer Token. Obtained in a previous authentication on OAuth2.	String	MA	Ex: Authorization: Bearer 2YotnFZFEjr1zCsicMW pAA
PSU-ID	Identifier that the PSU uses to identify itself in its ASPSP. It can be reported even if an OAuth token is being used and, in such a case, the ASPSP could check if the PSU-ID and the token match.	String	OP	Ex: PSU-ID: 12345678W
PSU-ID- Type	Type of the PSU-ID. Necessary in scenarios where the PSU has several PSU-IDs as access possibilities.	String	OP	Ex: PSU-ID-Type: NIF

f



PSD2 - APIs Implementation Guide v1.1 for TPPs

PSU- Corporate- ID	Identifier of "company" in Online Channels.	String	OP	Ex: PSU-Corporate-ID: user@corporate.com
PSU- Corporate- ID-Type	Type of the PSU- Corporate-ID required by the ASPSP to identify its content.	String	OP	Ex: PSU-Corporate-ID- Type: email
	TBD			
TPP- Redirect- Preferred	If "true", the TPP has communicated to the HUB that it prefers SCA by redirection.	Boolean	OP	Ex: TPP-Redirect- Preferred: true
	If "false", the TPP has informed the HUB that it prefers not to be redirected to SCA and the procedure will be by decoupled flow.			
	If the parameter is not used, the ASPSP will choose the SCA flow to apply depending on the SCA method chosen by the TPP / PSU.			
	EMBEDDED NOT SUPPORTED IN THIS VERSION			
TPP- Redirect- URI	HUB URI where the flow of the transaction should be redirected after finishing the SCA by redirect.	String	COND	^.{1,250}\$ Ex: TPP-Redirect- URI":"https://hub.exa mple.es/cb"
	It is recommended to always use this header field.			
	In the future, this field could change to mandatory.			

f



TPP-Nok- Redirect- URI	If this URI is contained, the TPP is requesting to redirect the transaction flow to this address instead of the TPP-Redirect-URI in case of a negative	String	OP	^.{1,250}\$ Ex: TPP-Nok-Redirect-URI":"https://hub.example.es/cb/nok"
	result of the SCA method by redirection.			

Body

No additional fields are specified.

6.10.1.2 Response

HTTP Code

201 if the resource has been created

Header

Field	Description	Туре	Mand at.	Format
Location	Contains the link to the generated resource.	String	MA	Ex: Location: /v1.1/payments/{pay ment- product}/{paymentId} /authorisations/123qw ert/456
X-Request-	Unique identifier of	String	MA	UUID
ID	the operation assigned by the TPP and sent through the HUB to the ASPSP.			^[0-9a-fA-F]{8}-[0- 9a-fA-F]{4}-[0-9a-fA- F]{4}-[0-9a-fA-F]{4}- [0-9a-fA-F]{12}\$
				Ex:
				X-Request-ID: 1b3ab8e8-0fd5-43d2- 946e-d75958b172e7



ASPSP- SCA- Approach	Value returned if the SCA method has been set. Possible values:	String	COND	Ex: ASPSP-SCA- Approach: REDIRECT
	EMBEDDEDDECOUPLEDREDIRECT			
	The SCA based on OAuth2 will be taken as REDIRECT.			

Body

Field	Description	Туре	Mand at.	Format
scaStatus	SCA state	String	MA	Ex: "scaStatus": "received"
authorizat ionId	Resource identifier that refers to the authorization subresource created.	String	MA	^.{1,36}\$ Ex: "authorisationId": "1b3ab8e8-0fd5-43d2- 946e-d75958b172e7"
scaMethod s	This element is contained if SCA is required and if the PSU can choose between different authentication methods.	List <aut henticati onObjec t></aut 	COND	Ex: "scaMethods": []
	If this data is contained, the "selectAuthenticationM ethod" link will also be reported.			
	These methods must be presented to the PSU.			
	Note: Only if ASPSP supports SCA method selection			

f



PSD2 - APIs Implementation Guide v1.1 for TPPs

_links	List of hyperlinks to be recognized by the TPP. Supported types in this response: • scaRedirect: in case of SCA by redirection. Link where the PSU browser must be redirected by the TPP. • selectAuthentication nMethod: link to the authorization or cancellation authorization subresource where the selected SCA method will be informed. • scaStatus: link to consult the SCA state corresponding to the authorisation sub-resource.	Links	MA	Ex: "_links": {}
psuMessa ge	Text sent to the TPP through the HUB to be displayed to the PSU.	String	OP	^.{1,512}\$ Ex: "psuMessage": "Información para PSU"
tppMessag es	Message for the TPP sent through the HUB.	List <tp pMessa ge></tp 	ОР	Ex: "tppMessages": []

6.10.1.3 Examples

Example request about a Payment Cancellation

 $\frac{\text{POST https://hub.example.es/aspsp-name/v1.1/payments/sepa-credit-transfers/qwert1234tzui7890/cancellation-authorisations}{}$

f

<USO TPPs> 10/02/2025



```
Content-Encoding: gzip
Content-Type: application/json
X-Request-ID: 10391c7e-ad88-49ec-a2ad-00aacb1f6541
Authorization: Bearer 2YotnFZFEjr1zCsicMWpAA
PSU-IP-Address: 192.168.8.16
PSU-IP-Port: 443
PSU-Accept: application/json
PSU-Accept-Charset: utf-8
PSU-Accept-Encoding: gzip
PSU-Accept-Language: es-ES
PSU-User-Agent: Mozilla/5.0
                              (Windows NT 10.0; WOW64; rv:54.0)
Gecko/20100101 Firefox/54.0
PSU-Http-Method: POST
PSU-Device-ID: f8b3feda-6fe3-11e8-adc0-fa7ae01bbebc
PSU-GEO-Location: GEO:12.526347;54.649862
Date: Sun, 26 Sep 2017 15:02:37 GMT
```

Example response in case of SCA by redirection

<USO TPPs> 10/02/2025



```
"href": "/v1.1/payments/sepa-credit-transfers/123-
qwe-456/cancellation-authorisations/123auth456"
}
}
```

6.10.2 Update PSU data (select SCA method)

This message is sent by the TPP to the ASPSP through the HUB to inform the SCA method selected by the PSU.

The SCA-Approach may depend on the selected SCA method.

6.10.2.1 Request

Endpoint in case of Start of Payment

PUT {provider}/{aspsp}/v1.1/{payment-service}/{payment-product}/{paymentId}/authorisations/{authorisationId}

Endpoint in case of Payment Cancellation

PUT {provider}/{aspsp}/v1.1/{payment-service}/{payment-product}/{paymentId}/cancellation-authorisations/{authorisationId}

Endpoint in case of Account Information Consent

PUT

{provider}/{aspsp}/v1.1/consents/{consentId}/authorisations/{authorisationId}

Endpoint in case of Fund Confirmation Consent

PUT {provider}/{aspsp}/v2.1/consents/confirmation-of-funds/{consentId}/authorisations/{authorisationId}

Path

Field	Description	Туре	Manda t.	Format
provider	URL of the HUB where the service is released.	String	MA	Ex: hub.example.es

<USO TPPs> 10/02/2025



PSD2 - APIs Implementation Guide v1.1 for TPPs

aspsp	Name of the ASPSP to which the request is to be made.	String	MA	Ex: aspsp- name
payment- service	Possible values are: payments bulk-payments periodic-payments	String	COND	Ex: {provider} / {aspsp} /v1.1/payments
payment- product	Paid product to use. List of supported products: • sepa-credit-transfers • instant-sepa-credit-transfers • target-2-payments • cross-border-credit-transfers	String	COND	Ex: {provider}/v1. 1/payments/se pa-credit- transfers/
paymentId, consentId	Resource identifier that refers to the initiation of payment.	String	MA	^.{1,36}\$ Ex: 123-qwe- 456
authorizationI d	Identifier of the authorisation or cancellation authorisation subresource.	String	COND	^.{1,36}\$

Query parameters:

No additional fields are specified.

Header

Field	Description	Туре	Mand at.	Format
X- Request- ID	Unique transaction identifier assigned by the TPP and forwarded via the HUB to the ASPSP	String	MA	\(^{0-9a-fA-F}{8}-[0-9a-fA-F]{4}-[0-9a-fA-F]{4}-[0-9a-fA-F]{4}-[0-9a-fA-F]{12}\)

f



				Ex:
				X-Request-ID: 1b3ab8e8-0fd5-43d2- 946e-d75958b172e7
Authorizat ion	Bearer Token. Obtained in a previous authentication on OAuth2.	String	МА	Ex: Authorization: Bearer 2YotnFZFEjr1zCsicMW pAA

Body

Field	Description	Туре	Mand at.	Format
authentica tionMetho dId	Authentication method identifier.	String	MA	^.{1,35}\$ Ex: "authenticationMethod Id": "123"

6.10.2.2 Response

HTTP Code

200 if successful

Header

Field	Description	Туре	Mand at.	Format
X-Request- ID	Unique identifier of the operation assigned by the TPP and sent through the HUB to the ASPSP.	String	MA	\(\text{\text{UUID}} \\ \[[0-9a-fA-F]\{8\}-[0-9a-fA-F]\{4\}-[0-9a-fA-F]\{4\}-[0-9a-fA-F]\{4\}-[0-9a-fA-F]\{12\}\\ \] \(\text{Ex:} \) \(\text{X-Request-ID:} \) \(\text{1b3ab8e8-0fd5-43d2-946e-d75958b172e7} \)
ASPSP- SCA- Approach	Value returned if the SCA method has been set. Possible values:	String	OP	Ex: ASPSP-SCA- Approach: REDIRECT

f



• EMBEDDED		
DECOUPLED		
REDIRECT		
The SCA based on OAuth2 will be taken as REDIRECT.		

Body

Field	Description	Туре	Mand at.	Format
transactio nFees	It could be used by the ASPSP to carry the total commission of the transaction. This field includes the currencyConversionFe es, if applicable.	Amount	OP	Ex: "transactionFees": {}
currencyC onversion Fee	It could be used by the ASPSP to carry currency-specific conversion fees associated with the initiated credit transfer.	Amount	OP	Ex: "currencyConversionFe e": {}
estimated TotalAmou nt	Amount which is estimated to be withdrawn from the issuer's account. Note: this amount includes commissions.	Amount	OP	Ex: "estimatedTotalAmoun t": {}
estimated Interbank Settlemen tAmount	Estimated amount to be transferred to the beneficiary.	Amount	OP	Ex: "estimatedInterbankSe ttlementAmount": {}
chosenSca Method	NOT SUPPORTED IN THIS VERSION.	Authenti cationO bject	COND	

f



PSD2 - APIs Implementation Guide v1.1 for TPPs

_links	List of hyperlinks to be recognized by the TPP. Supported types in this response: • scaRedirect: in case of SCA by redirection. Link where the PSU browser must be redirected by the TPP. • scaStatus: link to consult the SCA state corresponding to the authorisation sub-resource. This link is only contained if an authorization sub-resource has been created.	Links	MA	Ex: "_links": {}
scaStatus	SCA state	String	MA	Ex: "scaStatus": "received"
psuMessa ge	Text sent to the TPP through the HUB to be displayed to the PSU.	String	OP	^.{1,500} \$ Ex: "psuMessage": "Información para PSU"
tppMessag es	Message for the TPP sent through the HUB.	List <tp pMessa ge></tp 	OP	Ex: "tppMessage": []

6.10.2.3 Examples

Example request about a Payment Cancellation

PUT https://hub.example.es/v1.1/payments/sepa-credit-transfers/123-qwe-456/cancellation-authorisations/123asd456

X-Request-ID: 96201400-6ff9-11e8-adc0-fa7ae01bbebc

<USO TPPs> 10/02/2025



```
Authorization: Bearer 2YotnFZFEjrlzCsicMWpAA
PSU-IP-Address: 192.168.8.16
PSU-IP-Port: 443
PSU-Accept: application/json
PSU-Accept-Charset: utf-8
PSU-Accept-Encoding: gzip
PSU-Accept-Language: es-ES
PSU-User-Agent: Mozilla/5.0 (Windows NT 10.0; WOW64; rv:54.0)
Gecko/20100101 Firefox/54.0
PSU-Http-Method: GET
PSU-Device-ID: f8b3feda-6fe3-11e8-adc0-fa7ae01bbebc
PSU-GEO-Location: GEO:12.526347;54.649862
Date: Sun, 26 Sep 2017 15:02:48 GMT
```

Example response

```
HTTP/1.1 200 Ok
X-Request-ID: 96201400-6ff9-11e8-adc0-fa7ae01bbebc
ASPSP-SCA-Approach: REDIRECT
Date: Sun, 26 Sep 2017 15:02:50 GMT
Content-Type: application/json
{
      "scaStatus": "scaMethodSelected",
      "scaRedirect": {
            "href": "https://hub.example.es/authorize "
      },
      "scaStatus": {
            "href":
                         "/v1.1/payments/sepa-credit-transfers/123-qwe-
            456/cancellation-authorisations/123auth456"
      }
}
```

<USO TPPs> 10/02/2025



6.10.3 Get authorization sub-resources

It will provide an array of resource identifiers for all generated authorization subresources.

6.10.3.1 Request

Endpoint in case of Start of Payment

GET {provider}/{aspsp}/v1.1/{payment-service}/{payment-product}/{paymentId}/authorisations

Endpoint in case of Payment Cancellation

GET {provider}/{aspsp}/v1.1/{payment-service}/{payment-product}/{paymentId}/cancellation-authorisations

Endpoint in case of Account Information Consent

GET {provider}/{aspsp}/v1.1/consents/{consentId}/authorisations

Path

Field	Description	Туре	Manda t.	Format
provider	URL of the ASPSP where the service is published.	String	MA	Ex: hub.example.es
aspsp	Name of the ASPSP to which the request is to be made.	String	MA	Ex: aspsp-name
payment- service	Possible values are: payments bulk-payments periodic-payments	String	COND	Ex: {provider}/v1.1/ payments
payment- product	Paid product to use. List of supported products: • sepa-credit- transfers	String	COND	Ex: {provider}/v1.1/ payments/sepa- credit-transfers/

<USO TPPs> 10/02/2025



	 instant-sepa- credit-transfers target-2-payments cross-border- credit-transfers 			
paymentId, consentId	Resource identifier that refers to the initiation of payment.	String	MA	^.{1,36}\$ Ex: 123-qwe-456

Query parameters:

No additional fields are specified.

Header

The same as those defined in the section 6.10.2.1

Body

No additional data is specified.

6.10.3.2 Response

HTTP Code

200 if the request has been successful.

Header

The same as those defined in the section 6.10.2.2

Body

Field	Description	Туре	Mand at.	Format
authorisat ionIds	Array of authorizationIds.	Array <s tring></s 	COND	^.{1,36}\$ Ex: " authorisationIds
	Note : required field if it is not a cancellation			": []

f



psuMessa ge	Text sent to the TPP through the HUB to be displayed to the PSU.	String	OP	^.{1,500} \$ Ex: "psuMessage": "Información para PSU"
tppMessag es	Message for the TPP sent through the HUB.	List <tp pMessa ge></tp 	ОР	Ex: "tppMessages": []

6.10.3.3 Examples

Example of request

GET https://hub.example.es/asp-name/v1.1/payments/sepa-credit-transfers/123-qwe-456/cancellation-authorisations

```
X-Request-ID: 96201400-6ff9-11e8-adc0-fa7ae01bbebc
Authorization: Bearer 2YotnFZFEjr1zCsicMWpAA
PSU-IP-Address: 192.168.8.16
Content-Type: application/json
Date: Sun, 26 Sep 2017 15:02:48 GMT
```

Example response

```
HTTP/1.1 200 Ok
X-Request-ID: 0ee25bf4-6ff1-11e8-adc0-fa7ae01bbebc
Date: Sun, 26 Sep 2017 15:02:47 GMT
{
        "authorizationIds": ["123auth456"]
}
```

6.10.4 Get SCA state

Message sent by the TPP to the ASPSP through the Hub to request the SCA state of an authorization sub-resource.

6.10.4.1 Request

Endpoint in case of Start of Payment

<USO TPPs> 10/02/2025

Issue: 1.9.6

f



GET {provider}/{aspsp}/v1.1/{payment-service}/{payment-product}/{paymentId}/authorisations/{authorisationId}

Endpoint in case of Payment Cancellation

GET {provider}/{aspsp}/v1.1/{payment-service}/{payment-product}/{paymentId}/cancellation-authorisations/{authorisationId}

Endpoint in case of Account Information Consent

GET

{provider}/{aspsp}/v1.1/consents/{consentId}/authorisations/{authorisationId}

Endpoint in case of Fund Confirmation Consent

GET {provider}/{aspsp}/v2.1/consents/confirmation-of-funds/{consentId}/authorisations/{authorisationId}

Path

Field	Description	Туре	Manda t.	Format
provider	URL of the HUB where the service is released.	String	MA	Ex: hub.example.es
aspsp	Name of the ASPSP to which the request is to be made.	String	MA	Ex: aspsp-name
payment- service	Possible values are: payments bulk-payments periodic-payments	String	COND	Ex: {provider}/v1.1/ payments
payment- product	Paid product to use. List of supported products: • sepa-credit-transfers • instant-sepa-credit-transfers • target-2-payments	String	COND	Ex: {provider}/v1.1/ payments/sepa- credit-transfers/

f



	cross-border- credit-transfers			
paymentId, consentId	Resource identifier referring to the initiation of payment or consent	String	MA	^.{1,36}\$ Ex: 123-qwe-456
authorizationI d	Identifier of the sub- resource associated with the consent.	String	COND	^.{1,36}\$

Query parameters:

No additional fields are specified.

Header

The same as those defined in the section 6.10.2.1

Body

No additional data is specified.

6.10.4.2 Response

HTTP Code

200 if the request has been successful.

Header

The same as those defined in the section 6.10.2.2

Body

f



PSD2 - APIs Implementation Guide v1.1 for TPPs

Field	Description	Туре	Manda t.	Format
scaStatus	SCA state	String	MA	Ex: "scaStatus": "finalised"
trustedBe neficiaryFl ag	With this flag the ASPSP could optionally communicate to the TPP that the creditor was part of the list of trusted payees. This attribute is only contained in case of a final state of the scaStatus.	Boolean	OP	Ex: 'trustedBeneficia ryFlag': true
psuMessa ge	Text sent to the TPP through the HUB to be displayed to the PSU.	String	OP	^.{1,500} \$ Ex: "psuMessage": "Información para PSU"
tppMessag es	Message for the TPP sent through the HUB.	List <tppmess age></tppmess 	ОР	Ex: "tppMessages": []

6.10.4.3 Examples

Example of request

GET https://hub.example.es/aspsp-name/v1.1/payments/sepa-credit-transfers/123-qwe-456/cancellation-authorisations/123asd456

X-Request-ID: 96201400-6ff9-11e8-adc0-fa7ae01bbebc

Authorization: Bearer 2YotnFZFEjr1zCsicMWpAA

PSU-IP-Address: 192.168.8.16

PSU-IP-Port: 443

PSU-Accept: application/json
PSU-Accept-Charset: utf-8
PSU-Accept-Encoding: gzip
PSU-Accept-Language: es-ES

10/02/2025

Issue: 1.9.6

<USO TPPs>



```
PSU-User-Agent: Mozilla/5.0 (Windows NT 10.0; WOW64; rv:54.0)
Gecko/20100101 Firefox/54.0

PSU-Http-Method: GET

PSU-Device-ID: f8b3feda-6fe3-11e8-adc0-fa7ae01bbebc

PSU-GEO-Location: GEO:12.526347;54.649862

Date: Sun, 26 Sep 2017 15:02:48 GMT
```

Example response

```
HTTP/1.1 200 Ok
X-Request-ID: 96201400-6ff9-11e8-adc0-fa7ae01bbebc
Date: Sun, 26 Sep 2017 15:02:50 GMT
Content-Type: application/json
{
    "scaStatus": "finalised"
}
```

<USO TPPs> 10/02/2025



7. DESCRIPTION SERVICES OF ADDED VALUE

7.1 ASPSPs service available

This message is sent by the TPP to the HUB to receive information about which ASPSPs are available in the system.

7.1.1 **Version 1**

7.1.1.1 Request

Endpoint

GET {provider}/v1.1/sva/aspsps

Path

Field	Description	Туре	Manda t.	Format
provider	URL of the HUB where the service is released.	String	MA	Ex: www.hub.com

Header

Field	Description	Туре	Manda t.	Format
X-Request- ID	Unique identifier of the operation assigned by the TPP.	String	MA	\(\text{UUID} \\ \[\[[0-9a-fA-F]\{8\}-[0-9a-fA-F]\{4\}-[0-9a-fA-F]\{4\}-[0-9a-fA-F]\{4\}-[0-9a-fA-F]\{12\}\\$ \\ \text{Ex:} \\ \text{X-Request-ID: 1b3ab8e8-0fd5-43d2-946e-d75958b172e7}

Body

No additional fields are specified.

10/02/2025

Issue: 1.9.6

<USO TPPs>



7.1.1.2 Response

HTTP Code

200 if the request has been successful.

Field	Description	Туре	Manda t.	Format
aspsps	List of ASPSPs available in the system. The returned list will be made up of relevant information from the ASPSP.	List <as psp></as 	МА	Ex: "aspsps": []
tppMessages	Contains the type of message and the code associated with it	TppMes sage	MA	Ex: "tppMessages": []

7.1.1.3 Examples

Example of request

```
GET <a href="https://www.hub.com/v1.1/sva/aspsps">https://www.hub.com/v1.1/sva/aspsps</a>
Content-Encoding: gzip
Content-Type: application/json
X-Request-ID: 29391c7e-ad88-49ec-a2ad-99ddcb1f7721
Date: Sun, 27 Oct 2017 13:15:17 GMT
```

Example response

<USO TPPs> 10/02/2025



```
{
    "bic": "YYYYESMMXXX",
    "name": "aspsp2"
}
```

7.1.2 Version 2

This version includes the API name for each ASPSP.

7.1.2.1 Request

Endpoint

GET {provider}/v2.1/sva/aspsps

Path

Field	Description	Туре	Manda t.	Format
provider	URL of the HUB where the service is released.	String	MA	Ex: www.hub.com

Header

Field	Description	Type	Manda t.	Format
X-Request- ID	Unique identifier of the operation assigned by the TPP.	String	MA	\(\text{UUID}\) \(^[0-9a-fA-F]\{8\}-[0-9a-fA-F]\{4\}-[0-9a-fA-F]\{4\}-[0-9a-fA-F]\{4\}-[0-9a-fA-F]\{12\}\\ \text{Ex:}
				X-Request-ID: 1b3ab8e8- 0fd5-43d2-946e- d75958b172e7

Body

f

<USO TPPs> 10/02/2025



No additional fields are specified.

7.1.2.2 Response

Field	Description	Туре	Manda t.	Format
aspsps	List of ASPSPs available in the system. The returned list will be made up of relevant information from the ASPSP.	List <as psp></as 	МА	Ex: "aspsps": []
tppMessages	Contains the type of message and the code associated with it	TppMes sage	MA	Ex: "tppMessages": []

7.1.2.3 Examples

Example of request

```
GET <a href="https://www.hub.com/v2.1/sva/aspsps">https://www.hub.com/v2.1/sva/aspsps</a>
Content-Encoding: gzip
Content-Type: application/json
X-Request-ID: 29391c7e-ad88-49ec-a2ad-99ddcb1f7721
Date: Sun, 27 Oct 2017 13:15:17 GMT
```

Example response

<USO TPPs> 10/02/2025



```
},
{
    "bic": "YYYYYESMMXXX",
    "name": "Nombre del banco 2",
    "apiName": "nombreBanco2"
}
]
```

7.2 SVA: start of payment with list of accounts available for PISP

This service allows the TPP to initiate a payment without informing the issuer's account "debtorAccount" and provides the list of accounts during the SCA flow for the PSU to select one.

This valuable service complements the payments API and makes use of CORE services to:

- Get payment state
- Retrieve payment initiation information
- Cancel start of payment

7.2.1 Payment Initiation Flows

7.2.1.1 SCA flow by redirection with account selection: implicit start of authorization process

The following represents the sequence of requests / responses that are necessary for this service.

<USO TPPs> 10/02/2025



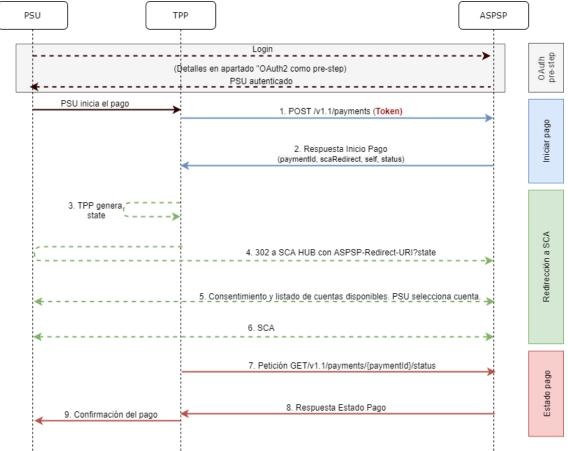


Figure 8: SCA flow by redirection with account selection- implicit start of authorisation process

OAuth2 (pre-step)

The main purpose of this flow is to authenticate the PSU to get access to the services displayed by its ASPSP through the use of an access token obtained after the application of this protocol.

In order to simplify, the detail of this flow has been omitted from the Figure 4 Figure 4: Start of payment with OAuth2 as pre-step and SCA flow by redirection and can be found in the section 6.16.1 OAuth2 as a pre-step.VERIFY

Note: this step is optional. Only applies if no valid access token is available.

PSU initiates payment

<USO TPPs> 10/02/2025



The PSU wants to pay through the TPP.

1. Start Payment Request (TPP → ASPSP)

The TPP sends a POST request to initiate payment with *token HUB*to HUB. Among the data reported by the TPP are:

- **TPP data:** identifier, name, roles, NCA, certificate ...
- **Payment data:** transfer type, ordering IBAN, beneficiary IBAN, amount, currency, concept ...
- Data for risk scoring calculation: IP, port, user-agent, language, location, HTTP headers ...
- X-Request-ID: identifier of the operation assigned by the TPP.
- Access token from TPP to Hub
- **TPP-Redirect-Preferred:** true (SCA flow preference by redirection) or not reported (ASPSP decides SCA by redirection).
- TPP-Redirect-URI: Return URI of the TPP after redirection to SCA.
- **TPP-Explicit-Authorization-Preferred:** false TPP preference to initiate authorization implicitly
- Other data

4. Start Payment Response (ASPSP → TPP)

The Hub, after receiving the response from the ASPSP, responds to the TPP indicating that strong authentication (SCA) is required by redirecting to the authentication endpoint of the Hub, returning:

- **transactionStatus**: ISO 20022 state of the received payment start.
- **paymentId**: resource identifier generated by the Hub referring to the current payment initiation transaction.

• _links

 scaRedirect: links to the Hub endpoint where after receiving the redirect from the TPP it redirects back to the scaRedirect of the ASPSP. This URL can add security parameters to allow session maintenance during redirection.

https://hub.example.com/auth

<USO TPPs> 10/02/2025



- self: link to the payment resource generated by the Hub for the payment initiation request received from the TPP.
- state: link of the Hub to which the TPP can make a request to check the state of the payment.

Other data

3. TPP generates state

The TPP, after receiving the response to initiate payment, generates a value for *state* (XSRF token) that it must link to the PSU browser session.

4. Redirect to scaRedirect (TPP → ASPSP)

The TPP redirects the PSU to the authentication endpoint by adding to it the field state as a query-param.

```
HTTP/1.1 302 Found
Location: https://hub.example.com/auth?state=qwerty
```

SCA entre PSU ←→ASPSP

During this redirection process, the ASPSP will be able to:

- Show consent to the PSU to access the available accounts
- Show available accounts and the PSU selects one of them
- Show commissions to the PSU if required
- Show ASPSP-PSU interface for SCA

6. SCA & Commissions

Issue: 1.9.6

The ASPSP, after receiving the risk scoring of the operation, decides if SCA is necessary and executes it, showing the commissions.

Note: if the SCA process runs correctly, the payment is started.

11. Payment State Request (TPP → ASPSP)

The TPP will send a request for payment state with *token* to know the state of the payment.

10/02/2025

232



12. Payment State Response (ASPSP → TPP)

The ASPSP updates the state of the operation and responds to the TPP.

7.2.1.1 SCA flow by redirection: implicit start of authorization process

Similar to 6.3.1.2 SCA flow by redirection: implicit start of authorization.

7.2.1.2 Multilevel SCA flow for payments

Similar to 6.3.1.4 Multilevel SCA flow for payments.

7.2.2 Payment initiation completion

This message is sent by the TPP to the Hub to initiate a payment without informing the issuer's account.

7.2.2.1 Request

Endpoint

POST {provider}/{aspsp}/v1.1/sva/payments/{payment-product}

Path

Field	Description	Туре	Manda t.	Format
provider	URL of the HUB where the service is released.	String	MA	Ex: www.hub.com
aspsp	Name of the ASPSP to which the request is to be made.	String	MA	Ex: aspsp- name

<USO TPPs> 10/02/2025

233



PSD2 - APIs Implementation Guide v1.1 for TPPs

payment-product	Paid product to use. List of supported products: • sepa-credit-transfers • instant-sepa-credit-transfers • target-2-payments	String	MA	Ex: {provider}/{a spsp}/v1.1/pa yments/sepa- credit- transfers/
	cross-border-credit- transfers			

Header

The same as those defined in the section 6.3.2.1

Body

The content of the Body is defined in 8.20 SinglePayment following the conditions of the following table.

The fields marked as mandatory (OB) and optional (OP) are supported by the ASPSP with this type of condition.

The fields marked as COND depend on each ASPSP.

Field	SCT	SCT INST	Target 2	Cross Border CT
endToEndIdentification*	OP	OP	NA	NA
instructionIdentification	COND	COND	COND	COND
debtorName	COND	COND	COND	COND
debtorAccount	NA	NA	NA	NA
debtorId	COND	COND	COND	COND
ultimateDebtor	COND	COND	COND	COND
instructedAmount	MA	MA	MA	MA
currencyOfTransfer	COND	COND	COND	COND
exchangeRateInformation	COND	COND	COND	COND
creditorAccount	MA	MA	MA	MA
creditorAgent	OP	OP	ОР	MA/OP
creditorAgentName	COND	COND	COND	COND

f



PSD2 - APIs Implementation Guide v1.1 for TPPs

CreditorName	MA	MA	MA	MA
creditorId	COND	COND	COND	COND
creditorAddress	OP	OP	OP	OP
creditorNameAndAddress	COND	COND	COND	COND
ultimateCreditor	COND	COND	COND	COND
purposeCode	COND	COND	COND	COND
chargeBearer	COND	COND	COND	COND
serviceLevel	COND	COND	COND	COND
remittanceInformationUns tructured	OP	ОР	OP	OP
remittanceInformationUns tructuredArray	COND	COND	COND	COND
remittanceInformationStr uctured	COND	COND	COND	COND
remittanceInformationStr ucturedArray	COND	COND	COND	COND
requestedExecutionDate	n.a.	n.a.	n.a.	n.a.
requestedExecutionTime	n.a.	n.a.	n.a.	n.a.

^{*}NOTE: This field will be used by the ASPSP, optionally to be sent by you, to inform the TPP of the value of the endToEndIdentification that the ASPSP itself includes in this identifier in the transfer itself.

7.2.2.2 Response

HTTP Code

201 if the resource has been created.

Header

The same as those defined in the section 6.3.2.1.1

Body

The same as those defined in the section 6.3.2.1.1

f



7.2.2.3 Examples

Example of request

```
transfers
Content-Encoding: gzip
Content-Type: application/json
X-Request-ID: 10391c7e-ad88-49ec-a2ad-00aacb1f6541
Authorization: Bearer 2YotnFZFEjr1zCsicMWpAA
PSU-IP-Address: 192.168.8.16
PSU-IP-Port: 443
PSU-Accept: application/json
PSU-Accept-Charset: utf-8
PSU-Accept-Encoding: gzip
PSU-Accept-Language: es-ES
PSU-User-Agent:
                Mozilla/5.0
                              (Windows NT 10.0; WOW64; rv:54.0)
Gecko/20100101 Firefox/54.0
PSU-Http-Method: POST
PSU-Device-ID: f8b3feda-6fe3-11e8-adc0-fa7ae01bbebc
PSU-GEO-Location: GEO:12.526347;54.649862
TPP-Redirect-Preferred: true
TPP-Redirect-URI: https://www.tpp.com/cb
TPP-Nok-Redirect-URI: https://www.tpp.com/cb/nok
Date: Sun, 26 Sep 2017 15:02:37 GMT
      "instructedAmount": {
            "currency": "EUR",
            "amount": "153.50"
      },
      "creditorAccount": {
            "iban": "ES222222222222222222"
      "creditorName": "Nombre123",
      "remittanceInformationUnstructured": "Información adicional"
```

POST https://www.hub.com/aspsp-name/v1.1/sva/payments/sepa-credit-

<USO TPPs> 10/02/2025



}

Example response

```
HTTP/1.1 201 Created
X-Request-ID: 10391c7e-ad88-49ec-a2ad-00aacb1f6541
ASPSP-SCA-Approach: REDIRECT
Date: Sun, 26 Sep 2017 15:02:43 GMT
Location: /v1.1/payments/sepa-credit-transfers/1234-qwer-5678
{
      "transactionStatus": "RCVD",
      "paymentId": "123-qwe-456",
      " links": {
            "scaRedirect": {
                  "href": "https://www.hub.com/aspsp-name/authorize"
            },
            "self": {
                  "href":
                             "/v1.1/payments/sepa-credit-transfers/123-
            qwe-456",
            "state": {
                  "href":
                             "/v1.1/payments/sepa-credit-transfers/123-
            qwe-456/state"
      }
}
```

7.3 SVA: Start of standing orders for recurring / periodic payments with list of accounts available for PISP

This service allows the TPP to initiate a payment without informing the issuer's account "debtorAccount" and provides the list of accounts during the SCA flow for the PSU to select one.

This valuable service complements the payments API and makes use of CORE services to:

- Obtain periodic payment state
- Retrieve recurring payment initiation information
- Cancel start of recurring payment

<USO TPPs> 10/02/2025



7.3.1 Periodic Payment Initiation Flows

7.3.1.1 SCA flow by redirection with account selection: implicit start of authorization process

The following represents the sequence of requests / responses that are necessary for this service.

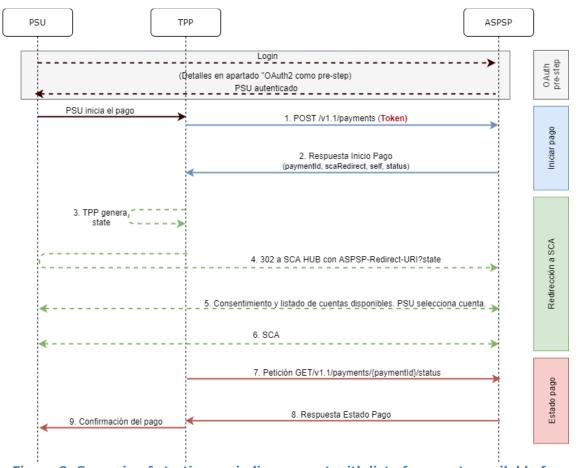


Figure 9: Scenario of starting periodic payment with list of accounts available for PISP

OAuth2 (pre-step)

f



The main purpose of this flow is to authenticate the PSU to get access to the services displayed by its ASPSP through the use of an access token obtained after the application of this protocol.

For simplicity, the detail of this flow has been omitted and can be found in section 6.16.1 OAuth2 as a pre-step.

Note: this step is optional. Only applies if no valid access token is available.

PSU starts periodic payment

The PSU wants to pay through the TPP.

1. Request Start Periodic Payment (TPP → Hub)

The TPP sends a POST request to initiate periodic payment with *tokenTPP* to the Hub. Among the data reported by the TPP are:

- **TPP data:** identifier, name, roles, NCA, certificate ...
- **Recurring payment details:** type of transfer, IBAN beneficiary, amount, currency, concept...
- **Data for risk scoring calculation:** IP, port, user-agent, language, location, HTTP headers ...
- **X-Request-ID:** identifier of the operation assigned by the TPP.
- Access token from the TPP

2. Request for Start Periodic Payment (Hub → ASPSP)

The Hub receives the request from the TPP, stores it and sends a POST request to initiate periodic payment with tokenHUB to the ASPSP. Among the data reported by the Hub are:

- **TPP data:** identifier, name, roles, NCA
- **Periodic payment data:** transfer type, beneficiary IBAN, amount, currency, concept, periodic payment start date, periodicity, ...
- **X-Request-ID:** identifier of the operation assigned by the TPP.
- **HUB-Transaction-ID:** Hub operation identifier
- HUB-Request-ID: Hub request identifier
- Access token from the TPP

3. Response Start Periodic Payment (ASPSP → Hub)

f

<USO TPPs> 10/02/2025



The ASPSP returns to the Hub a link to scaRedirect where the accounts available to the PSU will be displayed:

- **transactionStatus**: ISO 20022 state of the start of the periodic payment received.
- **paymentId**: resource identifier generated by the ASPSP that refers to the current recurring payment initiation transaction.

• _links

 scaRedirect: link to the ASPSP authentication server where the accounts available to the PSU will be displayed and to initiate SCA via a redirect (SCA over OAuth2 does not apply). This URL can add security parameters to allow session maintenance during redirection.

https://aspsp.example.com/auth

- self: link to the payment resource generated by the ASPSP for the payment initiation request received from the TPP.
- state: ASPSP link to which the Hub may make a payment state query request.
- Other information regarding the operation.

4. Response Start Periodic Payment (Hub → TPP)

The Hub, after receiving the response from the ASPSP, responds to the indicated TPP the url to which it has to redirect to continue with the process:

- transactionStatus: ISO 20022 state of the start of the periodic payment received.
- **paymentId**: resource identifier generated by the Hub referring to the current periodic payment initiation transaction.

_links

 scaRedirect: links to the Hub endpoint where after receiving the redirect from the TPP it redirects back to the scaRedirect of the ASPSP. This URL can add security parameters to allow session maintenance during redirection.

https://hub.example.com/auth

<USO TPPs>

10/02/2025



- self: link to the payment resource generated by the Hub for the payment initiation request received from the TPP.
- state: link of the Hub to which the TPP can make a request to check the state of the payment.
- Other data regarding the operation.

5. Redirection to scaRedirect from the Hub (TPP → Hub)

The TPP, after receiving the response to initiate periodic payment, redirects the PSU to the authentication endpoint of the Hub.

HTTP/1.1 302 Found
Location: https://hub.example.com/auth

6. Redirect to scaRedirect from ASPSP (→ASPSP Hub)

The Hub, upon receiving the redirection from the TPP, will redirect to the ASPSP authentication server where the accounts available to the PSU will be displayed and, if the ASPSP considers it, it will trigger strong authentication (SCA).

HTTP/1.1 302 Found
Location: https://aspsp.example.com/auth

SCA entre PSU ←→ASPSP

During this redirection process, the ASPSP will be able to:

- Show consent to the PSU to access the available accounts
- Show available accounts and the PSU selects one of them
- Show commissions to the PSU if required
- Show ASPSP-PSU interface for SCA

SCA & Commissions

The ASPSP, after receiving the risk scoring of the operation, decides if SCA is necessary and executes it, showing the commissions.

Note: if the SCA process runs correctly, the payment is started.

9. Redirection to Hub URL (ASPSP → Hub)

f

<USO TPPs> 10/02/2025



After redirection to the SCA in the ASPSP environment, it will return control to the Hub.

HTTP/1.1 302 Found
Location: https://hub.example.com/cb?state=xyz

10. Redirection to TPP URL (→TPP Hub)

The Hub, after receiving the redirection back from the ASPSP at the end of the SCA, redirects to the *callback* URL of the TPP to return control.

HTTP/1.1 302 Found
Location: https://tpp.example.com/cb

11. Request State Periodic Payment (TPP → Hub)

The TPP will send a payment state request with tokenTPP to the Hub for payment state.

12. Periodical Payment State Request (Hub → ASPSP)

The Hub will relay the payment state request with tokenHUB to the ASPSP to know the state of the payment.

Note: the Hub performs an exchange between tokenTPP and tokenHUB.

13. Response State Periodic Payment (ASPSP → Hub)

After receiving the periodic payment state request with valid tokenHUB, the ASPSP checks the state of the payment initiation in its systems and returns it to the Hub.

14. State Response Periodic Payment (→TPP Hub)

The Hub after receiving the response from the ASPSP, updates the state of the operation and responds to the TPP.

Confirmation of periodic payment

The TPP confirms the state of the payment to the PSU.

<USO TPPs>

10/02/2025



7.3.1.2 SCA flow by redirection: implicit start of authorization process

Similar to 6.3.1.2 SCA flow by redirection: implicit start of authorization.

7.3.1.3 Multilevel SCA flow for payments

Similar to 6.3.1.4 Multilevel SCA flow for payments.

7.3.2 Payment initiation completion

Message sent by the TPP to the ASPSP through the Hub to create a recurring / periodic payment start without informing the issuer's account "debtorAccount".

A TPP can send a recurring payment start where the start date, frequency and, conditionally, end date are provided.

Once authorized by the PSU, the payment will be executed by the ASPSP, if possible, following the "standing order" as it was sent by the TPP. No further action is required from the TPP.

In this context, this payment is considered a periodic payment to differentiate the payment from other types of recurring payments where third parties are initiating the same amount of money.

Reglas campo dayOfExecution

- **Daily payments**: the "dayOfExecution" field is not necessary. The first payment is the "startDate" and, from there, the payment is made every day
- **Weekly payments**: if "dayOfExecution" is required, the possible values are from 01 = Monday to 07 = Sunday. If "dayOfExecution" is not required, "startDate" is taken as the day of the week the payment is made. (If "startDate" is Thursday, the payment would be made every Thursday)
- **Bi-weekly payments**: same rule applies as weekly payments.
- Monthly payments or higher: possible values range from 01 to 31. Using 31 as the last day of the month

<USO TPPs> 10/02/2025

Issue: 1.9.6



7.3.2.1 Request

Endpoint

POST {provider}/v1.1/sva/periodic-payments/{payment-product}

Path

Field	Description	Туре	Mandat.	Format
provider	URL of the ASPSP where the service is published.	String	MA	Ex: aspsp.example.es
payment- product	Paid product to use. List of supported products: • sepa-credit- transfers • instant-sepa- credit-transfers • target-2- payments • cross-border- credit-transfers	String	MA	Ex: {provider}/v1.1/periodic- payments/sepa-credit- transfers/

Query parameters:

No additional parameters are specified for this request.

Header

The same as those defined in the section 6.3.2.1

Body

The content of the Body is defined in Error! Reference source not found iError! No seencuentra el origen de la referencia. iError! No se encuentra el origen de la referencia., following the conditions of these tables, plus those defined below:

Field	Description	Туре	Manda	Format
			t.	

f



PSD2 - APIs Implementation Guide v1.1 for TPPs

startDate	The first	Strin	MA	ISODate
	applicable day of execution from this date is the first payment	g		xEx: "startDate":"2018- 12-20"
executionRule	Supported values: • following • preceding Defines the behavior when recurring payment dates fall on weekends or holidays. Payment is then executed on the preceding or following working day. The ASPSP may reject the request	Strin g	OP	Ex: "executionRule":"following"
	due to the communicated value if the Online Banking rules do not support this execution rule.			
endDate	The last applicable day of execution. If not given, it is an endless standing order.	Strin g	OP	ISODate Ex: "endDate":"2019- 01-20"
frequency	The frequency of the recurring payment resulting from this standing order. Allowed values: Daily Weekly EveryTwoWee ks	Strin g	MA	EventFrequency7Code de ISO 20022 Ex: "frequency": "Monthly"



PSD2 - APIs Implementation Guide v1.1 for TPPs

	 Monthly EveryTwoMont hs Quarterly Semi Annual Annual 			
dayOfExecuti on	"31" is last. Follows the regular expression\d{1,2} The date refers to the ASPSP time	Strin g	COND	\d{1,2} Ex: "dayOfExecution": "01"
	zone. Only if supported in ASPSP Online Banking.			

The fields marked as mandatory (MA) and optional (OP) are supported by the ASPSP with this type of condition.

The fields marked as COND depend on each ASPSP.

Field	SCT	SCT INST	Target 2	Cross Border CT
endToEndIdentification*	NA	NA	NA	NA
instructionIdentification	COND	COND	COND	COND
debtorName	COND	COND	COND	COND
debtorAccount	NA	NA	NA	NA
debtorId	COND	COND	COND	COND
ultimateDebtor	COND	COND	COND	COND
instructedAmount	MA	MA	MA	MA
currencyOfTransfer	COND	COND	COND	COND
exchangeRateInformation	COND	COND	COND	COND
creditorAccount	MA	MA	MA	MA
creditorAgent	OP	OP	OP	MA/OP



PSD2 - APIs Implementation Guide v1.1 for TPPs

creditorAgentName	COND	COND	COND	COND
CreditorName	MA	MA	MA	MA
creditorId	COND	COND	COND	COND
creditorAddress	OP	OP	ОР	OP
creditorNameAndAddress	COND	COND	COND	COND
ultimateCreditor	COND	COND	COND	COND
purposeCode	COND	COND	COND	COND
chargeBearer	COND	COND	COND	COND
serviceLevel	COND	COND	COND	COND
remittanceInformationUnstructured	OP	OP	OP	OP
remittanceInformationUnstructuredArray	COND	COND	COND	COND
remittanceInformationStructured	COND	COND	COND	COND
remittanceInformationStructuredArray	COND	COND	COND	COND
requestedExecutionDate	n.a.	n.a.	n.a.	n.a.
requestedExecutionTime	n.a.	n.a.	n.a.	n.a.

^{*} NOTE: If you want to send the endToEndId field, it must be reported within the body remittanceInformationUnstructured field. The best practice guide provides information on how to send the endToEndId field within this field.

7.3.2.2 Response

HTTP Code

201 if the resource has been created

Header

The same as those defined in the section 6.3.2.1.1

Body

The same as those defined in the section 6.3.2.1.1

Body

f

<USO TPPs> 10/02/2025

Issue: 1.9.6



PSD2 - APIs Implementation Guide v1.1 for TPPs

Field	Description	Туре	Ma nda t.	Format
transaction Status	Transaction state. Values defined in annexes in iError! No se encuentra e I origen de la referencia. iError! No se encuentra el origen de la referencia.	String	MA	Ex: "transaction Status": "RCVD"
paymentId	Resource identifier that refers to the initiation of payment.	String	MA	^.{1,36}\$ Ex: "paymentId" : "1b3ab8e8- 0fd5-43d2- 946e- d75958b172 e7"
transaction Fees	Commissions associated with payment.	Amount	OP	Ex: "transactionF ees": {}
transaction FeeIndicato r	If equal to "true", the transaction will incur a commission according to the ASPSP or as agreed between ASPSP and PSU. If it is equal to "false" or not used, the transaction will not involve any additional fees for the PSU.	Boolean	OP	Ex: "transactionF eeIndicator": true
scaMethods	This element is contained if SCA is required and if the PSU can choose between different authentication methods. If this data is contained, the link "startAuthorisationWithAut henticationMethodSelection" will also be reported.	List <authenti cationObject ></authenti 	CON D	Ex: "scaMethods ": []



PSD2 - APIs Implementation Guide v1.1 for TPPs

	These methods must be presented to the PSU.			
chosenScaM ethod	NOT SUPPORTED IN THIS VERSION.	Authenticatio nObject	CON D	
_links	List of hyperlinks to be recognized by the TPP. Supported types in this response:	Links	MA	Ex: "_links": {}
	 scaRedirect: in case of SCA by redirection. Link where the PSU browser must be redirected by the Hub. scaOAuth: in case of SCA and require payment execution. self: link to the payment initiation resource created by this request. state: link to retrieve the state of the payment initiation transaction. 			
psuMessage	Text sent to the TPP through the HUB to be displayed to the PSU.	String	OP	^.{1,500} \$ Ex: "psuMessage ": "Información para PSU"
tppMessage s	Message for the TPP sent through the HUB.	List <tppmess age></tppmess 	OP	Ex: "tppMessage s": []

7.3.2.3 Examples

Example of request

f



POST https://aspsp.example.es/v1.1/sva/periodic-payments/sepa-credittransfers Content-Encoding: gzip Content-Type: application/json HUB-Transaction-ID: 3dc3d5b3-7023-4848-9853-f5400a64e80f HUB-Request-ID: 99391c7e-ad88-49ec-a2ad-99ddcb1f7721 X-Request-ID: 10391c7e-ad88-49ec-a2ad-00aacb1f6541 TPP-HUB-ID: PSDES-BDE-3DFD21 TPP-HUB-Name: Nombre del TPP TPP-HUB-Rol: PSP PI TPP-HUB-National-Competent-Authority: BDE Authorization: Bearer 2YotnFZFEjr1zCsicMWpAA PSU-IP-Address: 192.168.8.16 PSU-IP-Port: 443 PSU-Accept: application/json PSU-Accept-Charset: utf-8 PSU-Accept-Encoding: gzip PSU-Accept-Language: es-ES PSU-User-Agent: Mozilla/5.0 (Windows NT 10.0; WOW64; rv:54.0) Gecko/20100101 Firefox/54.0 PSU-Http-Method: POST PSU-Device-ID: f8b3feda-6fe3-11e8-adc0-fa7ae01bbebc PSU-GEO-Location: GEO:12.526347;54.649862 TPP-Redirect-Preferred: true TPP-Redirect-URI: https://hub.example.es/cb TPP-Nok-Redirect-URI: https://hub.example.es/cb/nok Date: Sun, 26 Sep 2017 15:02:37 GMT { "instructedAmount": { "currency": "EUR", "amount": "153.50" }, "creditorAccount": {

<USO TPPs> 10/02/2025

Issue: 1.9.6

"iban": "ES222222222222222222"



```
},
    "creditorName": "Nombre123",
    "remittanceInformationUnstructured": "Información adicional",
    "startDate": "2018-03-01",
    "executionRule": "preceding",
    "frequency": "Monthly",
    "dayOfExecution": "01"
}
```

Example response

```
HTTP/1.1 201 Created
HUB-Transaction-ID: 3dc3d5b3-7023-4848-9853-f5400a64e80f
HUB-Request-ID: 99391c7e-ad88-49ec-a2ad-99ddcb1f7721
X-Request-ID: 10391c7e-ad88-49ec-a2ad-00aacb1f6541
ASPSP-SCA-Approach: REDIRECT
Date: Sun, 26 Sep 2017 15:02:43 GMT
Location: https://aspsp.example.es/v1.1/periodic-payments/123-qwe-456
Content-Type: application/json
      "transactionStatus": "RCVD",
      "paymentId": "123-qwe-456",
      " links": {
            "scaRedirect": {
                  "href": "https://aspsp.example.es/authorize"
            },
            "self": {
                  "href": "/v1.1/periodic-payments/123-qwe-456",
                  "href": "/v1.1/periodic-payments/123-qwe-456/state"
            }
      }
}
```

<USO TPPs> 10/02/2025

251

Issue: 1.9.6



8. DEFINITION OF TYPES OF COMPOSITE DATA

The following defines the composite data types used in system requests and responses.

8.1 AccountAccess

Field	Description	Туре	Mand at.	Format
accounts	Indicates the accounts on which to request detailed information.	List <acco untRefere nce></acco 	OP	Ex: "accounts": []
	If the list is empty, the TPP is requesting all accessible accounts and will be asked in a PSU-ASPSP dialogue. In addition, the list of balances and transactions must also be empty if they are used.			
balances	Indicates the accounts on which to request balances. If the list is empty, the TPP is requesting all accessible accounts and will be asked in a PSU-ASPSP dialogue. In addition, the list of balances and transactions must also be empty if they are used.	List <acco untRefere nce></acco 	OP	Ex: "balances": {}

<USO TPPs> 10/02/2025

Issue: 1.9.6 252



PSD2 - APIs Implementation Guide v1.1 for TPPs

transactio ns	Indicates the accounts on which to request transactions. If the list is empty, the TPP is requesting all accessible accounts and will be asked in a PSU-ASPSP dialogue. In addition, the list of balances and accounts must also be empty if they are used.	List <acco untRefere nce></acco 	OP	Ex: "transactions": {}
additional Informatio n	Note: the information contained in this object will be ignored by the ASPSP.	Additional Informati onAccess	OP	Ex: "additionalInformation ": {}
availableA ccounts	Only the value "allAcounts" is allowed	String	OP	Ex: "availableAccounts": "allAcounts"
availableA ccountsWi thBalance	Only the value "allAcounts" is allowed	String	OP	Ex: "availableAccountsWit hBalance": "allAcounts"
allPsd2	Only the value "allAcounts" is allowed	String	OP	Ex: "allPsd2": "allAcounts"

8.2 AccountDetails

Field	Description	Туре	Mand at.	Format

f



PSD2 - APIs Implementation Guide v1.1 for TPPs

resourceId	Identifier of the account to be used in the PATH when requesting data about a dedicated account.	String	COND	^.{1,100} \$ Ex: "resourceId":"3dc3d5b 3702348489853f5400 a64e80f"
iban	Account IBAN	String	OP	Ex: "iban":"ES1111111111 11111111"
bban	BBAN of the account, when it does not have an IBAN.	String	OP	Ex: "bban":"20385778983 000760236"
msisdn	Alias to access a payment account via a registered mobile phone number.	String	OP	^.{1,35}\$ Ex: "msisdn":""
currency	Account Currency	String	MA	ISO 4217 Ex: "currency": "EUR"
ownerName s	List of names of account owners.	List <acco untOwner ></acco 	OP	Ej: "ownerNames":[]
psuName	Name of the connected PSU. In case of corporate accounts, this could be the person acting on behalf of the company.	String	OP	^.{1,140}\$ Ej: "psuName": "Heike Mustermann"
name	Account name assigned by ASPSP in agreement with the account owner in order to provide a new way to identify the account.	String	OP	^.{1,70}\$ Ex: "name": "Name assigned by the ASPSP"

10/02/2025

Issue: 1.9.6

<USO TPPs>



PSD2 - APIs Implementation Guide v1.1 for TPPs

displayNam e:	Name of the account defined by the PSU in the Online Channels	String	OP	^.{1,70}\$ Ex: "displayName": "Name assigned by the PSU"
product	Product name that the ASPSP gives to this account.	String	OP	^.{1,35}\$ Ex: "product": "Main Account"
cashAccoun tType	Specify the nature or use of the account.	String	OP	ExternalCashAccou ntType1Code de ISO 20022 Ex: "cashAccountType": "CACC"
state	State of the account. The value is one of the following: • enabled: account is available • deleted: account closed • blocked: account	String	OP	Ex: "state": "enabled"
bic	BIC associated with the account.	String	OP	^.{1.12} \$ Ex: "bic":"XSXHXSMMXXX"
linkedAccou nts	In this field the ASPSP can name an account associated with pending card transactions.	String	OP	^.{1,70}\$
usage	Specifies the use of the account. Possible values:	String	OP	^.{1,4}\$ Ex: "usage": "PRIV"



	 PRIV: private personal account ORGA: professional account 			
details	Specifications that must be provided by the ASPSP. • Features of the account • Characteristics of the card	String	OP	^.{1,500} \$
balances	Account balances.	List <bala nces></bala 	COND	"balances": []
_links	Links to the account to retrieve account balance and/or transaction information. Links supported only when the corresponding	Links	OP	Ex: "links": {}
	consent to the account has been given.			

8.3 AccountOwner

Field	Description	Туре	Mand at.	Format
name	Account owner name	String	MA	^.{1,70}\$ Ej: "name": "Heitaki Sun"



role	•	The following owner codes are used: "owner",	String	OP	^.{1,35}\$ Ej: "role":"owner"
		"legalRepresentative ", "authorizedUser".			

8.4 AccountReference

Field	Description	Туре	Mand at.	Format
iban	Account IBAN	String	COND	Ex: "iban":"ES1111111111 11111111"
bban	BBAN of the account, when it does not have an IBAN.	String	COND	Ex: "bban":"20385778983 000760236"
pan	Primary Account Number of the card. It can be tokenized by the ASPSP to meet PCI DSS requirements.	String	COND	^.{1,35}\$ Ex: "pan":"123456789123 4567"
maskedPa n	Primary Account Number of the card in masked form.	String	COND	^.{1,35}\$ Ex: "maskedPan":"123456 *****4567"
msisdn	Alias to access a payment account via a registered mobile phone number.	String	COND	^.{1,35}\$ Ex: "msisdn":""
currency	Currency	String	OP	ISO 4217 Ex: "currency": "EUR"

8.5 AccountReport

f



PSD2 - APIs Implementation Guide v1.1 for TPPs

Field	Description	Туре	Mand at.	Format
booked	Last known transactions (annotations) of the account.	List <trans actions></trans 	COND	Ex: "booked":[{}]
	It must be included if the bookingStatus parameter is set to "booked" or "both".			
pending	Pending account transactions.	List <trans actions=""></trans>	OP	Ex: "pending":[{}]
	Not contained if the bookinStatus parameter is set to "booked".			
informatio n	List of standing orders	List <trans actions=""></trans>	OP	Ex: "information": [{}]
	Included if the bookingStatus parameter is set to "information".			
_links	The following links are accepted in this object:	Links	MA	Ex: "_links":[{}]
	account (OB)first (OP)next (OP)previous (OP)last (OP)			

8.6 AdditionalInformationAccess

Field	Description	Туре	Mand at.	Format
			at.	

f



trustedBe neficiaries	It is requesting access to the trusted payees of the referenced and PSU-related account.	List <acco untRefere nce></acco 	OP	Ex: "trustedBeneficiaries": {}
	Note : if reported it will be ignored by the ASPSP.			
ownerNa me	Note : if reported it will be ignored by the ASPSP	List <acco untRefere nce></acco 	ОР	Ex: "ownerName": {}

8.7 Address

Field	Description	Туре	Mand at.	Format
streetNam	Street	String	OP	^.{1,70}\$
e				Ex: "street": "Street example"
buildingN umber	Number	String	OP	Ex: "buildingNumber": "5"
townName	City	String	MA	Ex: "townName": "Cordoba"
PostCode	Postcode	String	OP	Ex: "postalCode": "14100"
country	Country code	String	MA	ISO 3166 Ex: "country": "ES"

8.8 Amount

Field	Description	Туре	Manda t.	Format
currency	Currency of the amount.	String	MA	ISO 4217
				Ex:
				"currency": "EUR"

f



amount	Amount	String	MA	ISO 4217
	The decimal separator is the period.			Ex: "amount":"500.00

8.9 AuthenticationObject

Field	Description	Туре	Mand at.	Format
authentica tionType	Authentication method type. Possible values: SMS_OTP CHIP_OTP PHOTO_OTP PUSH_OTP See annex 9.6 9.6 Authentication types for more information.	String	MA	Ex: "authenticationType":" SMS_OTP"
authentica tionVersio n	Version of the tool associated with the authenticationType.	String	COND	Ex: "authenticationVersion ": "1.0"
authentica tionMetho dId	ID of the authentication method provided by the ASPSP.	String	MA	^.{1,35}\$
name	Name of the authentication method defined by the PSU in ASPSP online banking.	String	MA	Ex: "name":"SMS OTP al teléfono 666777888"
	Alternatively, it could be a description provided by the ASPSP.			

10/02/2025

Issue: 1.9.6 260



	If the TPP has it available, it must be presented to the PSU.			
explanatio n	Detailed information about the SCA method for the PSU	String	ОР	

8.10 Aspsp

Field	Description	Туре	Mandat	Format
bic	ASPSP BIC code.	String	MA	Ex: "bic":" XXXXXXXXXXX
name	ASPSP Name	String	OP	Ex: "name":"Nombre ASPSP"
apiName	Name of the ASPSP used in the request PATH.	String	COND	Ex: "apiName": "nombreBanco"
	Note : Only available for V2 from the list of available ASPSPs.			

8.11 Balance

Field	Description	Туре	Mand at.	Format
balanceA mount	Balance amount and currency	Amount	MA	Ex: "balanceAmount": {}
balanceTy pe	Balance type. Values supported in annex 9.7 Types of balances	String	MA	Ex: "balanceType": "closingBooked"

f



PSD2 - APIs Implementation Guide v1.1 for TPPs

creditLimit Included	Flag indicating if the credit limit of the corresponding account is included in the balance calculation, when applicable.	Boolean	OP	Ex: "creditLimitIncluded":t rue
lastChang eDateTime	Date of the last action carried out on the account.	String	OP	ISODateTime Ex: "lastChangeDateTime" : "2017-10- 25T15:30:35.035Z"
reference Date	Balance sheet reference date	String	OP	ISODate Ex: "referenceDate": "2017-10-25"
lastCommi ttedTransa ction	entryReference of the last transaction to help the TPP identify whether all PSU transactions are already known.	String	OP	Max35Text Ex: "lastCommittedTransac tion": "1234-asd-567"

8.12 ExchangeRate

Field	Description	Туре	Mand at.	Format
currencyF rom	Original currency	String	MA	Ex: "currencyFrom":"USD"
rate	Define the interchange fee. Ex: currencyFrom=USD, currencyTo=EUR: 1USD =0.8 EUR and 0.8 is the fee.	String	MA	Ex: "rate": "0.8"
currencyT o	Currency of destination	String	MA	Ex: "currencyTo":"EUR"
rateDate	Rate date	String	MA	ISODateTame

f



rateContr	Reference to the rate	String	OP
act	contract		

8.13 Href

Field	Description	Туре	Mand at.	Format
href	Contains a link to a resource	String	OP	Ex: "href": "/v1.1/payments/sepa -credit-transfers/asd- 1234-jkl"

8.14 Links

Field	Description	Туре	Mand at.	Format
scaRedire ct	URL used to perform SCA, by redirection of the PSU browser.	Href	OP	Ex: "scaRedirect": {}
scaOAuth	The link to retrieve a JSON document that specifies the ASPSP authorization server details. The JSON document follows the definition given at httml/draft-ietf-oauth-discovery . Only for ASPSPs that require Payment Execution.	Href	OP	Ex: "scaOAuth": {}

<USO TPPs> 10/02/2025

Issue: 1.9.6



PSD2 - APIs Implementation Guide v1.1 for TPPs

startAuth orisation	Link to the endpoint where the authorization of the transaction or the authorization of the cancellation transaction must be initiated.	Href	OP	Ex: "startAuthorisation": {}
startAuth orisation WithAuthe nticationM ethodSele ction	Link to the endpoint where the authorization of a transaction or a cancellation transaction must be initiated, where the SCA method must be informed with the corresponding call.	Href	OP	Ex: " startAuthorisationWith AuthenticationMethodS election ": {}
selectAuth entication Method	Link where the TPP can select the applicable 2nd factor authentication method for the PSU, in case there is more than one.	Href	OP	Ex: "selectAuthenticationM ethod": {}
self	The link to the resource created for the request. This link can later be used to retrieve the state of the transaction.	Href	OP	Ex: "self": {}
state	The link to retrieve the state of the transaction. For example, payment start state.	Href	OP	Ex: "state": {}
scaStatus	Link to retrieve the state of the authorization or cancellation authorization subresource.	Href	OP	Ex: "scaStatus": {}



PSD2 - APIs Implementation Guide v1.1 for TPPs

account	Link to the resource that provides the data of an account.	Href	OP	Ex: "account": {}
balances	Link to the resource that provides the account balances.	Href	OP	Ex: "balances": {}
transactio ns	Link to the resource that provides the account transactions.	Href	OP	Ex: "transactions": {}
transactio nDetails	Link to resource providing details of a specific transaction	Href	OP	
	NOT SUPPORTED IN THIS VERSION.			
first	Navigation link for paginated account reports.	Href	OP	Ex: 'first': {}
next	Navigation link for paginated account reports.	Href	OP	Ex: 'next': {}
previous	Navigation link for paginated account reports.	Href	OP	Ex: 'previous': {}
last	Navigation link for paginated account reports.	Href	OP	Ex: "last": {}
download	Download link for large AIS data packets. Only for camt-data.	Href	OP	Ex: "download": {}

8.15 Party Name Match Code

Código	Descripción
МТСН	Match
NMTC	No match

f



МВАМ	The provided creditor name closely resem-bles the account holder nam
NOAP	Validation check is not applicable
NOTC	Validation check has not been carried out.

8.16 Party Identification Match Code

Código	Descripción
мтсн	Match
NMTC	No match
NOAP	Validation check is not applicable
NOTC	Validation check has not been carried out.

8.17 VOP Bulk Satus

Código	Descripción			
received	Bulk technically received and bulk for-matted correctly			
pending	processing ongoing			
rejected	Some processing errors have occurred which did not allow to process the re-quests.			
completed	all verification results, requested in the vop bulk, are completed			

8.18 PaymentExchangeRate

	Field	Description	Туре	Mand at.	Format
Ì					

10/02/2025

Issue: 1.9.6

<USO TPPs>



PSD2 - APIs Implementation Guide v1.1 for TPPs

unitCurren cy	Currency in which the exchange rate is expressed in foreign currency. In the following example 1EUR = xxxCUR, the currency unit is the EUR.	String	OP	ISO 4217 Ex: "unitCurrency": "EUR"
exchange Rate	Factor used to convert an amount from one currency to another. Reflects the price at which a currency was acquired with another currency.	String	OP	Ex: "exchangeRate": "1.3"
contractId entificatio n	Unique identification to identify the currency exchange contract	String	OP	Ex: "contractIdentification" : "1234-qeru-23"
rateType	Specifies the type used to complete the currency exchange. Allowed values: SPOT SALE AGRD	String	OP	Ex: "rateType": "SPOT"

8.19 ReportExchangeRate

Field	Description	Туре	Mand at.	Format
sourceCur rency	Currency from which an amount will be converted into a currency conversion	String	MA	ISO 4217 Ex: "sourceCurrency": "EUR"

f



PSD2 - APIs Implementation Guide v1.1 for TPPs

exchange Rate	Factor used to convert an amount from one currency to another. Reflects the price at which a currency was acquired with another currency.	String	MA	Ex: "exchangeRate": "1.3"
unitCurren cy	Currency in which the exchange rate is expressed in foreign currency. In the following example 1EUR = xxxCUR, the currency unit is the EUR.	String	МА	ISO 4217 Ex: "unitCurrency": "EUR"
targetCurr ency	Currency in which an amount is to be converted in a currency conversion.	String	MA	ISO 4217 Ex: "targetCurrency": "USD"
quotation Date	Date an exchange rate is quoted.	String	MA	ISODate Ex: "quotationDate": "2019-01-24"
contractId entificatio n	Unique identification to identify the currency exchange contract	String	OP	Ex: "contractIdentification" : "1234-qeru-23"

8.20 SinglePayment

Field	Description	Туре	Format
endToEnd Identifica tion	Unique identifier of the operation assigned by the initiating party (TPP)	String	^.{1,35}\$ Ex: "endToEndIdentification": "12345678901234567890123456789012345"
instructio nIdentific ation	NA	NA	NA

<USO TPPs> 10/02/2025

Issue: 1.9.6



PSD2 - APIs Implementation Guide v1.1 for TPPs

debtorNa	Issuer's name	String	^.{1,70}\$
me			Ex: 'debtorName': 'John Doe'
debtorAcc ount	Issuer's account. Note: this field may be optional in some services such as bulk payments	Account Referen ce	Ex: "debtorAccount": {"iban":"ES11111111111111111111111111111111111
debtorId	NA	String	^.{1,35}\$
ultimateD ebtor	NA	String	^.{1,70}\$
instructed Amount	Information on the transfer made.	Amount	Ex: "instructedAmount": {}
currencyO fTransfer	NA	String	CurrencyCode
exchange RateInfor mation		Paymen tExchan geRate	
creditorAc count	Beneficiary Account	Account Referen ce	Ex: `creditorAccount': {`iban': `ES1111111111111111'}
creditorA gent	BIC of the beneficiary's account.	String	Ex: `creditorAgent': `XSXHXSMMXXX'
creditorA gentName	NA	String	^.{1,140}\$
CreditorN	Beneficiary name	String	^.{1,70}\$
ame			Ex: 'creditorName': 'Name'
creditorId	NA	String	^.{1,35}\$
creditorA ddress	Beneficiary Address	Address	Ex: 'creditorAddress': {}
creditorN ameAndA ddress		String	^.{1,140}\$
ultimateC reditor	NA	String	^.{1,70}\$
purposeC ode	NA	String	



PSD2 - APIs Implementation Guide v1.1 for TPPs

			ExternalPurpose1Code ISO 20022
chargeBe arer	Only for payment-product: • target-2-payments • cross-border-credit-transfers Allowed values: • DEBT • CRED • SHAR • SLEV	String	ChargeBearerType1Code from ISO 20022 Ex: `chargeBearer': `SLEV'
serviceLe vel		String	
remittanc eInformat ionUnstru ctured	Additional information: See Annex9.10Guide of good practice Campo remittanceInformatio nUnstructured for recommendations for use.	String	^.{1,140}\$ Ex: 'remittanceInformationUnstructur ed': 'Additional information'
remittanc eInformat ionUnstru cturedArr ay	NA	List <str ing></str 	^. {1,140} \$ per String
remittanc eInformat ionStruct ured	NA	Remitta nce	
remittanc eInformat ionStruct uredArray	NA	List <re mittanc e></re 	



requested Execution Date	Execution date	String	ISODate Ex: "requestedExecutionDate": "2018-05-17"
requested Execution Time	Date/time excecuted	String	ISODateTime

8.21 StandingOrderDetails

Field	Description	Туре	Mand at.	Format
startDate	The first applicable day of execution from this date is the first payment	String	MA	ISODate xEx: "startDate":"2018-12- 20"
endDate	The last applicable day of execution. If not given, it is an endless standing order.	String	OP	ISODate Ex: "endDate":"2019- 01-20"
execution Rule	Supported values: • following • preceding Defines the behavior when recurring payment dates fall on weekends or holidays. Payment is then executed on the preceding or following working day.	String	OP	Ex: "executionRule":"follo wing"

10/02/2025

<USO TPPs>



	The ASPSP may reject the request due to the communicated value if the Online Banking rules do not support this execution rule.			
withinAMo nthFlag	This element is only used in case the frequency is equal to "monthly". If this element is equal to false, it has no effect. If it is equal to true, then the execution rule is overridden if the execution day falls in a different month. Note: this attribute is rarely used.	Boolean	OP	Ex: 'withinAMonthFlag': true
frequency	The frequency of the recurring payment resulting from this standing order. Allowed values: Daily Weekly EveryTwoWeeks Monthly EveryTwoMonths Quarterly Semi Annual	String	MA	EventFrequency7Co de de ISO 20022 Ex: "frequency": "Monthly"



PSD2 - APIs Implementation Guide v1.1 for TPPs

monthsOf Execution	Following the regular expression \d{1,2} The array is restricted to 11 entries. The values contained in the array must all be different, and the maximum value of an input is 12. The attribute is contained if and only if the frequency equals "MonthlyVariable".	List <strin g></strin 	COND	Ex: "monthsOfExecution": ["1", "4", "10"]
multiplier	Frequency multiplier. For example, frequency = weekly and multiplier = 3 means every 3 weeks. Note: this attribute is rarely used	Integer	OP	Ex: "multiplier": 3
dayOfExec ution	"31" is last. Following the regular expression \d{1,2} The date refers to the ASPSP time zone. Only if supported in ASPSP Online Banking.	String	COND	\d{1,2} Ex: "dayOfExecution": "01"
limitAmou nt	Limit amount for	Amount	COND	Ex: "limitAmount": {}

10/02/2025

<USO TPPs>



Restrictions:				
transactionAmount				
must be zero and				
bankTransactionCod				
for				
	transactionAmount must be zero and bankTransactionCod e must specify PMNT-MCOP-OTHR	transactionAmount must be zero and bankTransactionCod e must specify PMNT-MCOP-OTHR	transactionAmount must be zero and bankTransactionCod e must specify PMNT-MCOP-OTHR	transactionAmount must be zero and bankTransactionCod e must specify PMNT-MCOP-OTHR

8.22 StructuredAdditionalInformation

Field	Description	Туре	Mand at.	Format
standingO rderDetail s	Standing order details	Standing OrderDeta ils	MA	Ex: "standingOrderDetails" : {}

8.23 TppMessage

Field	Description	Туре	Mandat.	Format
category	Category of the type of message received. Possible values: ERROR or WARNING	String	MA	Ex: "category": "ERROR"
code	Response code. All return codes by service 9.3 Return Codes are listed in the annex 9.3.	String	MA	Ex: "code": "CONSENT_INVALID"
path	Path to the field referencing the error.	String	COND	Ex: "path":""

f



text	Additional explanatory text.	String	Ex: "text": "Text example"
	J		

8.24 Transactions

Field	Description	Туре	Mand at.	Format
transactio nId	It can be used as access-ID in the API, where more details about the transaction can be offered. If this data is provided, the request for transaction details can be accessed.	String	OP	Ex: "transactionId":"123- asdf-456"
entryRefer ence	Identification of the transaction that can be used, for example, in delta queries.	String	OP	^.{1,35}\$ Ex: "entryReference":"123 4-asdf-456"
endToEndI d	Unique end to end identifier.	String	OP	^.{1,35}\$ Ex: "endToEnd": ""
mandateI d	Identification of the mandate. For example, an ID from a SEPA mandate.	String	OP	^.{1,35}\$ Ex: "mandateId":""
checkId	Check identifier	String	OP	^.{1,35}\$ Ex: "checkld": ""
creditorId	Beneficiary ID For example, a SEPA Payee ID.	String	OP	^.{1,35}\$ Ex: "creditorId": ""
bookingDa te	Date of entry of the transaction	String	OP	ISODate 'bookingDate': `2017- 10-23'



PSD2 - APIs Implementation Guide v1.1 for TPPs

"valueDat	Date on which the	String	OP	ISODate
e": ""	settlement becomes available to the account owner in the event of a credit.			Ex: 'valueDate': ' 2017-10-23 '
transactio nAmount	Transaction amount	Amount	MA	Ex: `transactionAmount': [{}]
currencyE xchange	EXCHANGE RATE	List <repo rtExchang eRate></repo 	OP	Ex: `currencyExchange': [{}]
CreditorNa me	Name of the payee if the transaction is a charge.	String	OP	^.{1,70}\$ Ex: 'creditor': 'Name'
creditorAc count	Beneficiary Account	AccountR eference	COND	Ex: 'creditorAccount': {}
creditorAg ent	BIC of the beneficiary's account	String	OP	Ex: 'creditorAgent': 'XXXSDH'
ultimateCr editor	Last part they owe money to	String	OP	^.{1,70}\$ Ex: `ultimateCreditor': `Name'
debtorNa me	Name of the payer if the transaction is a credit.	String	OP	^.{1,70}\$ Ex: 'debtor': 'Name'
debtorAcc ount	Issuer's account.	AccountR eference	COND	Ex: "debtorAccount": {}
debtorAge nt	BIC associated with the issuing ASPSP	String	OP	Ex: "debtorAgent": "BIC"
ultimateD ebtor	Last part owing an amount of money	String	OP	^.{1,70}\$ Ex: "ultimateDebtor": "Nombre"
remittanc eInformati onUnstruc tured	Field to include additional information about the sending.	String	OP	^.{1,140}\$ Ex: "remittanceInformatio nUnstructured":"Infor macion adicional"

10/02/2025

<USO TPPs>



PSD2 - APIs Implementation Guide v1.1 for TPPs

remittanc eInformati onUnstruc turedArra y	Note: in version 2 of the standard the two remittanceUnstructu red could be merged into one	List <strin g></strin 	OP	^. {1,140} \$ per String Ex: "remittanceInformatio nUnstructuredArray":["info1", "info2"]
remittanc eInformati onStructur ed	Field to include a reference to the sending.	String	OP	^.{1,140}\$ Ex: "remittanceIinformatio nStructured": "Ref. 12344567 "
remittanc eInformati onStructur edArray	Note: in version 2 of the standard the two remittanceUnstructu red could be merged into one	List <strin g></strin 	OP	^. {1,140} \$ per String Ex: "remittanceInformatio nStructuredArray":["in fo1", "info2"]
additional Informatio n	Used by the TPP to carry additional information from the PSU	String	OP	^.{1,500} \$ Ex: "additionalInformation ":"Información"
additional Informatio nStructure d	It is used only if the bookingStatus field contains the value "información". Each active standing order related to the payment account results in one entry.	Structure dAddition alInforma tion	OP	Ex: "additionalInformation Structured": {}
purposeCo de	ExternalPurpose1Co de ISO 20022	String	OP	ExternalPurpose1Co de ISO 20022
bankTrans actionCod e	Bank transaction codes used by the ASPSP and using the sub-elements of the structured codes defined in ISO 20022. For standing orders the following codes apply:	String	ОР	ExternalBankTransa ctionDomain1Code Ex: "bankTransactionCode": "PMNT-ICDT-STDO"



"PMNT-ICDT-STDO" for credit transfers, "PMNT-IRCT-STDO" for instant credit transfers "PMNT-ICDT-XBST" for cross-border credit transfers "PMNT-IRCT-XBST" for cross-border real time credit transfers "PMNT-IRCT-XBST" for cross-border real time credit transfers "PMNT-MCOP-OTHR" for specific standing orders which have a dynamic amount when withdrawing funds. For example, at the end of the month to a savings account.		
This field is formed by concatenating the three ISO20022 codes:		
DomainFamilySub-family		
Separated by "-"		
Example:		



	PMNT-RCTD-ESCT defines a transaction assigned to the PayMeNT domain (PMNT), ReceivedCreDitTrans fer family (RCDT) and EuropeanSEPACredit Transfer (ESCT).			
proprietar yBankTran sactionCo de	Bank owner transaction code	String	OP	^.{1,35}\$
balanceAft erTransact ion	Saldo después de la transacción. Recommended balance is interimBooked	Balance	OP	Ex: "balanceAfterTransacti on": {}
_links	Possible values: • transactionDetail s	Links	OP	Ex: "_links": {}



8.25 TrustedBeneficiary

Field	Description	Туре	Mand at.	Format
trustedBe neficiaryI d	Resource identifier of the entry in the list.	String	MA	UUID Ex: "trustedBeneficiaryId": "1b3ab8e8-0fd5-43d2- 946e-d75958b172e7"
debtorAcc ount	Provided by the ASPSP if the trusted beneficiary entry is applicable only to a specific account.	AccountR eference	OP	Ex: "debtorAccount": {}
creditorAc count	Beneficiary Account	AccountR eference	MA	Ex: "creditorAccount": {}
creditorAg ent	Mandatory when the information is mandatory for the related credit transfer. Eg. payments outside the SEPA zone.	String	COND	Ex: "creditorAgent": ""
CreditorNa me	Beneficiary name as provided by the PSU.	String	MA	Ex: "creditorName": "Beneficiary name"
creditorAli as	Alias defined by the PSU that is displayed in the list of trusted payees of the ASPSP online channels.	String	OP	Ex: "creditorAlias": "Alias"

<USO TPPs> 10/02/2025



9. ANNEXES

9.1 Signature

9.1.1 Header "Digest" required

The Digest field is mandatory in all requests.

This field contains a Hash of the body of the message. If the message does not contain a body, the "Digest" field must contain a hash of an empty "bytelist". The hashing algorithms that can be used to calculate the "Digest" in the context of this specification are SHA-256 and SHA-512.

9.1.2 Signature requirements

The structure of the "Signature" field in the request header must have the following structure:

Element	Туре	Mandat.	Requirements	Additional requirements
KeyId	String	MA	It is a string that the HUB can use to find the component it needs to validate the signature.	Serial number of the TPP certificate included in "TPP-Signature-Certificate". It should be formatted as follows: KeyId="SN=XXX,CA=YYYYYYYYYYYY" Where "XXX" is the serial number of the certificate in hexadecimal encoding and "YYYYYYYYYYYYYYYYY" is the complete "Distinguished Name" of the certificate authority.
Algorithm- ID	String	MA	It is used to specify the algorithm used to generate the signature.	The algorithm must identify the same algorithm for the signature as the one presented in the request certificate.

<USO TPPs> 10/02/2025



PSD2 - APIs Implementation Guide v1.1 for TPPs

				It must identify SHA-256 or SHA-512.
Header	String	OP	It is used to specify the list of HTTP headers included when the signature for the message is generated. If specified, it must be a list enclosed in inverted commas and in lower case, separated by a blank space. If it is not specified, it should be understood that only one value has been specified. This specified value is the "Date" attribute of the request header. The order of the attributes is important and must be the same as the order specified in the list of HTTP headers specified in this field.	The mandatory fields to sign are: • digest • x-request-id Conditionally, if they travel and are supported, it can include: • psu-id • psu-corporate-id • tpp-redirect-uri
Signature	String	MA	The "signature" parameter must be in Base64 ACCORDING to RFC 4648.	There are no additional requirements.

<USO TPPs> 10/02/2025



The TPP uses the algorithm and the parameters of the header to be signed to form the string to be signed. The chain to be signed is signed with the keyId and the corresponding algorithm. The	

9.1.3 Example

We are going to make a host-to-host request with the following text:

```
"instructedAmount" : {
  "currency" : "EUR",
 "amount" : "16.00"
},
"debtorAccount" : {
  "iban" : "ES5140000001050000000001",
 "currency" : "EUR"
},
"creditorName" : "Cred. Name",
"creditorAccount" : {
  "iban" : "ES6621000418401234567891",
  "currency" : "EUR"
},
"creditorAddress" : {
  "street" : "Ejemplo de calle",
  "buildingNumber" : "15",
  "city" : "Cordoba",
  "postalCode" : "14100",
  "country" : "ES"
```

<USO TPPs> 10/02/2025



```
},
"remittanceInformationUnstructured": "Payment",
"chargeBearer": "CRED"
}
```

And we also want to add the following headers

X-Request-ID=a13cbf11-b053-4908-bd06-517dfa3a1861

The operations that we must carry out are the following.

9.1.3.1 Generation of the header "Digest"

To do this, we must hash the body of the message to be sent. It is vital to do this on the final, already serialised content, as subsequent serialisation processes could introduce modifications to the body of the message finally sent, rendering the signature invalid.

It is possible to use the SHA-256 and SHA-512 algorithms following RFC 5843. In our example we will use SHA-256 on the body of the message, obtaining the following result:

- Hexadecimal: A5F1CF405B28E44ED29507E0F64495859BA877893D2A714512D16CE3BD8 BE562
- Base64: pfHPQFso5E7SlQfg9kSVhZuod4k9KnFFEtFs472L5WI=

Therefore, the value of the "Digest" header that we are going to generate will be: SHA256=pfHPQFso5E7SIQfq9kSVhZuod4k9KnFFEtFs472L5WI=

The headers that we have so far are:

X-Request-ID=a13cbf11-b053-4908-bd06-517dfa3a1861f]
Digest=SHA256=pfHPQFso5E7SlQfg9kSVhZuod4k9KnFFEtFs472L5WI=

9.1.3.2 Generation of the header "Signature"

The "Signature" header is multivalued, that is, it contains several pairs of subheaders of the attribute-value type.

<USO TPPs> 10/02/2025



Setting the "keyId" value

This field is obtained from the serial number of the certificate in hexadecimal and the DN of the certifying authority that generated the certificate.

In our example we get the following result:

keyId="SN=-5d803f65,CA=CN=REDSYS-AC-EIDASt-C1,OU=PKI,O=REDSYS,C=ES"

Setting the "headers" attribute

It should be noted that this attribute and some others are shown in the Berlin Group document with the first character in uppercase, but in the RFC on which the entity is based its content is always set in lowercase, so we assume that it is a typo.

Here are established the fields that will be considered when making the signature.

headers="digest x-request-id"

Setting the "algorithm" attribute

algorithm = "SHA-256"

Construction of the chain to be signed

The chain that we have left to sign according to point 2.2.3 is the following:

Digest: SHA256=pfHPQFso5E7SIQfq9kSVhZuod4k9KnFFEtFs472L5WI=

X-Request-ID: a13cbf11-b053-4908-bd06-517dfa3a1861f

Signature generation

We sign the chain obtained in the previous point with the private key of our certificate and pass the result to Base64, obtaining in our particular case the following result:

 $\label{label} Ia8LV3Fny2so4c400kYFtZvr1mOkOVY1n87iKfIggEkXQjZNcyjp9fFkNtQc+5ZVNESdiq KG8xrawYa5gAm46CvcKChNTPaakiEJHcXM5RZPWN0Ns5HjV5mUY2QzD+g5mwqcW vXtBr1vg0bZKN8Zt3+uJMN37NQg9tJNE2yKIJIEPlAYOjC2PA/yzGSLOdADnXQut9yRvx w8gMCjDtRaKDyWmwG6/crX293hGvBUeff1xvTluWhQzyfx4J6WG0v1ZmpnWdZ1LF6 8sToeDGTdu65aVKV2q6qcZzcm5aPV6+mVHX+21Vr6acxiLZdeYUHYJHrzErUN3KJrmt 3w2AL7Dw== \\ \label{eq:label}$

9.1.3.3 Generation of the header "TPP-Signature-Certificate"

This header contains the certificate that we have used in Base64. For reasons of space, only one part is set in the example:

TPP-Signature-Certificate="MIIEWTCCA0GgAwIBAgI....

<USO TPPs> 10/02/2025



9.1.3.4 Definitive headers to send

As seen in the previous points, the headers that we must send in the request are:

X-Request-ID=a13cbf11-b053-4908-bd06-517dfa3a1861f

Digest=SHA256=pfHPQFso5E7SlQfg9kSVhZuod4k9KnFFEtFs472L5WI=

Signature=keyId="SN=-5d803f65,CA=CN=REDSYS-AC-EIDASt-C1,OU=PKI,O=REDSYS,C=ES",algorithm="SHA-256",headers="digest x-request-id",signature="

la8LV3Fny2so4c400kYFtZvr1mOkOVY1n87iKfIggEkXQjZNcyjp9fFkNtQc+5ZVNESdiq KG8xrawYa5gAm46CvcKChNTPaakiEJHcXM5RZPWN0Ns5HjV5mUY2QzD+g5mwqcW vXtBr1vg0bZKN8Zt3+uJMN37NQg9tJNE2yKIJIEPIAYOjC2PA/yzGSLOdADnXQut9yRvx w8gMCjDtRaKDyWmwG6/crX293hGvBUeff1xvTluWhQzyfx4J6WG0v1ZmpnWdZ1LF6 8sToeDGTdu65aVKV2q6qcZzcm5aPV6+mVHX+21Vr6acxiLZdeYUHYJHrzErUN3KJrmt 3w2AL7Dw=="

TPP-Signature-Certificate=MIIEWTCCA0GgAwIBAgIEon/...

9.2 HTTP response codes

The HTTP codes followed by this specification and their uses are as follows:

HTTP code	Description
200 OK	 Response code for PUT and GET requests This code is allowed if the request was repeated due to a time-out. The response can be a 200 or 201 depending on the implementation of the ASPSP The FCS POST request also allows to return a 200 since no new resource is created. Response code for DELETE requests when the request has been made correctly and authorization is not required.
201 Created	Response code for POST requests where a new resource has been created successfully.
202 Accepted	Response code for DELETE requests when a payment resource can be canceled but requires authorization of the cancellation by the PSU.

<USO TPPs> 10/02/2025



204 No Content	Response code for DELETE requests where the consent resource has been successfully deleted. The code indicates that the response was made, but no content is returned.
	Also used in DELETE requests of a payment start where authentication is not necessary.
400 Bad Request	A validation error occurred. This code covers syntax errors in requests or incorrect data in the payload.
401 unauthorized	The TPP or the PSU are not properly authorized to make the request. Retry the request with correct authentication information.
403 Forbidden	Returned if the resource that was referenced in the path exists but cannot be accessed by the TPP or the PSU. This code should only be used for non-sensitive identifiers as this could reveal that the resource exists but cannot be accessed.
404 Not Found	Returned if the resource that was referenced in the path exists but cannot be accessed by the TPP or the PSU.
	When in doubt if a specific path id is sensitive or not, use this code instead of 403.
405 Method Not Allowed	This code is sent only when the method (POST, PUT, GET) is not supported on a specific endpoint.
	Response code for DELETE in case of payment cancellation, where a payment start cannot be canceled due to legal or other operational reasons.
406 Not Acceptable	The ASPSP cannot generate the content that the TPP specifies in the Accept header field
408 Request Timeout	The server is still working correctly, but the request has timed out.
409 Conflict	The request could not be completed due to a conflict with the current state of the referenced resource.
415 Unsopported Media Type	The TPP has requested a "media type" that the ASPSP does not support.
429 Too Many Requests	The TPP has exceeded the maximum number of requests allowed by consent or by the RTS
500 Internal Server Error	Internal server error has occurred.

<USO TPPs> 10/02/2025



503 Service	The ASPSP server is currently unavailable. It is generally a	
Unavailable	temporary state.	

9.3 Return Codes

Allowed return codes and associated HTTP response codes.

	HTTP code	Code	Description
SIGNATUR E	401	CERTIFICATE_INVA LID	The content of the signing certificate is invalid.
CERTIFICA TE	401	ROLE_INVALID	The TPP does not have the correct PSD2 roles to access the service.
	401	CERTIFICATE_EXPIR ED	The signature certificate has expired.
	401	CERTIFICATE_BLOC KED	The signature certificate has been blocked by the ASPSP.
	401	CERTIFICATE_REVO KED	The signature certificate has been revoked by the QTSP.
	401	CERTIFICATE_MISS ING	The signature certificate was not present in the request.
SIGNATUR E	401	SIGNATURE_INVALI D	The signature is not correct.
	401	SIGNATURE_MISSI NG	The signature is not included in the message being mandatory.
GENERAL	400	FORMAT_ERROR	The format of certain fields in the request is wrong. The fields will be indicated.

10/02/2025

<USO TPPs>



		This applies to the body and header fields. It also applies in cases where these entries refer to non-existent or erroneous data instances.
400	PARAMETER_NOT_C ONSISTENT	Parameters sent by the TPP are not consistent. It only applies to query parameters.
400	PARAMETER_NOT_S UPPORTED	The parameter is not supported by ASPSP. It will only be used in those parameters whose support is optional for ASPSP.
401	PSU_CREDENTIALS _INVALID	The PSU-ID is not related to the ASPSP or is locked, or the password or the OTP was incorrect.
400 (payload) 405 (HTTP method)	SERVICE_INVALID	The requested service is not valid for the indicated resource, or the data sent.
403	SERVICE_BLOCKED	The service is not available to the PSU due to a channel blocking by the ASPSP.
401	CORPORATE_ID_IN VALID	The PSU-Corporate-ID has failed to link on the ASPSP systems.
403 (if resource in path)	CONSENT_UNKNOW N	The Consent-ID does not match for the requested TPP and ASPSP.
400 (if resource in header)		
401	CONSENT_INVALID	The consent was created by the TPP, but it is not valid for the requested resource / service.



		Or the definition of consent is incomplete or invalid.
401	CONSENT_EXPIRED	The consent was created by the TPP, but it has expired and needs to be renewed.
401	TOKEN_UNKNOWN	The received token is unknown to the TPP.
401	TOKEN_INVALID	The token is associated with the TPP, but it is not valid for the service / resource you are trying to access.
401	TOKEN_EXPIRED	The token is associated with the TPP, but it has expired and needs to be renewed.
404 (if account-id in path)	RESOURCE_UNKNO WN	The requested resource is unknown to the TPP.
403 (if other resource in path)		
400 (if it goes on payload)		
403 (if resource in path)	RESOURCE_EXPIRE D	The requested resource is associated with the TPP, but it has expired and will
400 (if resource in payload)		no longer be available.
400	RESOURCE_BLOCKE D	The directed resource is not routable by the request. This can be blocked, for example, by a grouping in the "signing basket".
400	TIMESTAMP_INVALI D	Timestamp not in accepted time period.



PSD2 - APIs Implementation Guide v1.1 for TPPs

	400	PERIOD_INVALID	Requested time period out of range.
	400	SCA_METHOD_UNK NOWN	The SCA method selected in the authentication method selection request is unknown or cannot be related by the ASPSP to the PSU.
	400	SCA_INVALID	The HTTP method used on the authorization resource is blocked because the resource state equals "failed".
	409	STATUS_INVALID	The addressed resource does not allow additional authorization.
OAuth2	302	invalid_request	The request is not well formed due to missing parameters, unsupported value or repeated parameters.
	302	unauthorized_client	The authenticated client is not authorized to use this type of authorization.
	302	access_denied	The resource owner or authorization server denies the request.
	302	unsupported_respon se_type	The authorization server does not support the method used to obtain the authorization code.
	302	invalid_scope	The requested scope is invalid, unknown, or wrongly formed.
	302	server_error	Error 500 that cannot be returned in a redirect. It is returned with this code.



	302	temporarily_unavail able	The authorization server is unable to process the request momentarily, due to temporary overload or maintenance.
	400	invalid_request	The request is not well- formed because of missing parameters, unsupported value, repeated parameters, includes multiple credentials or uses more than one client authentication mechanism.
	401	invalid_client	Client authentication failed
	400	invalid_grant	The provided authorization or refresh token is invalid, expired, revoked, redirect URI mismatch, or was issued to another client.
	400	unauthorized_client	The authenticated client is not authorized to use this type of authorization.
	400	unsupported_grant_ type	The requested authorization type is not supported by the authorization server.
	400	invalid_scope	The requested scope is invalid, unknown, malformed, or exceeds what is allowed.
PIS	403	PRODUCT_INVALID	The requested paid product is not available for the USP.
	404	PRODUCT_UNKNOW N	The requested payment product is not supported by the ASPSP
	400	PAYMENT_FAILED	Payment failed. For example, for risk management reasons.



PSD2 - APIs Implementation Guide v1.1 for TPPs

	400	EXECUTION_DATE_I NVALID	The requested run date is not a valid run date for the ASPSP.
	405	CANCELLATION_INV ALID	The directed payment is not cancellable. For example, a long time or legal restrictions have passed.
AIS	401	CONSENT_INVALID	The consent was created by the TPP, but it is not valid for the requested resource / service.
			Or the definition of consent is incomplete or invalid.
	400	SESSIONS_NOT_SU PPORTED	The combined service indicator is not supported by the ASPSP to which the request is directed.
	429	ACCESS_EXCEEDED	Account accesses have exceeded the accesses allowed per day with no PSU present.
	406	REQUESTED_FORM ATS_INVALID	The format requested in the Accept field does not correspond to those offered by the ASPSP.
FCS	400	CARD_INVALID	Card numbering is unknown to ASPSP or not associated with PSU.
	400	NO_PIIS_ACTIVATI ON	The PSU has not activated the account for use by the PIIS associated with the TPP.

9.4 Transaction states

Code	Name	Description

f

<USO TPPs> 10/02/2025



PSD2 - APIs Implementation Guide v1.1 for TPPs

ACCC	AcceptedSettelmentCom pleted	The settlement in the beneficiary's account has been completed.
ACCP	AcceptedCustomerProfile	The prior verification of the technical validation was correct. The client profile check was also successful.
ACFC	AcceptedFundsChecked	In addition to the client's profile, the availability of funds has been positively verified.
		Note: needs ISO 20022 approval
ACSC	AcceptedSettlementCom pleted	The settlement in the issuer's account has been completed.
		Usage: it is used by the first agent (the issuer's ASPSP through the HUB) to inform the issuer that the transaction has been completed.
		Important: The reason for this state is to provide the state of the transaction, not for financial information. It can only be used after a bilateral agreement.
ACSP	AcceptedSettlementInPro cess	The previous controls such as technical validations and client profile were correct and, therefore, the payment initiation has been accepted for execution.
ACTC	AcceptedTechnicalValidat ion	Authentication and syntactic and semantic validation are correct.
ACWC	AcceptedWithChange	The instruction has been accepted, but needs a change, for example, date or other data not sent.
		Also to inform that a change has been applied, for example, on the start of payment and that the execution date has been changed.
ACWP	AcceptedWithoutPosting	The payment instruction included in the credit transfer has been accepted without being sent to the beneficiary client's account.
RCVD	Received	The payment initiation has been received by the agent (the ASPSP through the HUB)

<USO TPPs> 10/02/2025



PSD2 - APIs Implementation Guide v1.1 for TPPs

PATC	PartiallyAcceptedTechnic alCorrect	Payment starts that have been authorized by at least one USP, but have not yet been finally authorized by all applicable USPs. (Multilevel SCA) Note: needs ISO 20022 approval
PDNG	Pending	The payment initiation or individual transaction included in the payment initiation is pending. Additional checks and states updates will be performed.
RJCT	Rejected	The payment initiation or the individual transaction included in the payment start has been rejected.
CANC	Cancelled	The start of payment has been canceled before its execution. Note: needs ISO 20022 approval
PART		A number of transactions were accepted, while another number of transactions have not yet reached the "accepted" state
		Note: this code should be used only in case of Bulk payments. It is only used in situations where all the requested authorizations have been applied, but some payments have been rejected.

9.5 Consent states

Code	Description
received	The consent has been received and is technically correct. The data has not been authorized yet.
rejected	The consent has been refused.
partiallyAu thorised	Due to a multilevel SCA, some, but not all of the necessary authorizations have been made.
valid	The consent is accepted and valid to make requests to read the data and specified in the consent.

f

<USO TPPs> 10/02/2025



revokedBy Psu	The consent has been revoked by the PSU towards the ASPSP.
expired	The consent has expired.
terminated ByTpp	The corresponding TPP has terminated the consent using the DELETE request on the consent resource created.

9.6 Authentication types

Code	Description
SMS_OTP	SCA method where an OTP associated with the transaction to be authorized is sent to the PSU over an SMS channel.
CHIP_OTP	SCA method where an OTP is generated by an electronic card. To use it, the PSU usually needs a device. The device, after completing the challenge, derives an OTP and shows it to the PSU.
РНОТО_ОТР	SCA method where the challenge is a QR or similarly encoded visual data which can be read by a client device or a specific mobile application.
	The device or application derives a visual challenge OTP and displays it to the PSU.
PUSH_OTP	OTP sent via PUSH to a dedicated authentication APP and displayed to the PSU.
SMTP_OTP	OTP sent via email to the PSU.

9.7 Types of balances

Code	Description
closingBooked	Account balance at the end of the pre-agreed period for the report. It is the sum of the balances "openingBooked" at the beginning of the period and all entries noted in the account during the pre-agreed period for the report.

10/02/2025

Issue: 1.9.6

<USO TPPs>



PSD2 - APIs Implementation Guide v1.1 for TPPs

expected	Transactions made up of the entries noted and the entries pending at the time of the request.
openingBooked	Account balance at the beginning of the reporting period. It is always equal to the "closingBooked" balance of the previous period's report.
interimAvailable	Balance available provisionally. Calculated based on the annotations of credit and debit items during the specified period of time.
interimBooked	Balance calculated over the course of the business day, at the specified time and subject to change during the day. This balance is calculated taking the credit and debit items noted during the specified time / period.
forwardAvailable	Advance of the balance of available cash that is available to the account holder on the specified date.

9.8 Types of commission sharing

Code	Description
DEBT	All transaction charges are paid by the payer
CRED	All transaction charges are paid by the beneficiary
SHAR	Shared charges. Issuer and beneficiary bear the corresponding charges on their side.
SLEV	The charges to be applied follow the rules agreed at the level of service and / or scheme

9.9 SCA states

Code	Description
received	The authorization resource has been created successfully.
psuIdentified	The PSU associated with the authorization resource has been identified and authenticated, for example, by a password or by the access token

<USO TPPs> 10/02/2025



PSD2 - APIs Implementation Guide v1.1 for TPPs

psuAuthenticated	The PSU related to the authorization or cancellation authorization resource has been identified and authenticated, for example, by password or access token.
scaMethodSelected	The PSU / TPP has selected the SCA flow. If the SCA method is chosen implicitly because there is only one SCA method available, then this state is the first state to report instead of "received"
started	The SCA flow has been started.
unconfirmed	The SCA has been technically successfully terminated by the PSU, but the authorization resource needs the confirmation request from the TPP.
finalised	The SCA flow has been completed successfully.
failed	SCA flow has failed.
exempted	The transaction is exempt from SCA, the associated authorization is correct.

9.10 Guide of good practice

9.10.1 Campo remittanceInformationUnstructured

This field can be used following the EACT standard "Association of European Treasurers" and adopted in BG in "Mobile P2P Interoperability Framework - Implementation Guidelines v1.0"

The format is as follows:

Field	Description
/ DNR /	Issuer alias
/ CNR /	Beneficiary alias. (Recommended to send FUC from the merchant)
/ DOC /	Reference data of the corresponding request. (El Hub monta X-Request-Id del TPP)
/ TXT /	Additional text / concept

<USO TPPs> 10/02/2025



Example

"remittanceInformationUnstructured": "/DOC/db617660-d60d-11e8-9f8b-f2801f1b9fd1/TXT/Compra en comercio xxx"

9.10.2 Lifetime of the scaRedirect link

Berlin Group recommends a duration of 5 minutes for this type of link.

10/02/2025

Issue: 1.9.6

<USO TPPs>